

Cardiff DOHNS Course: Intensive Revision for DOHNS OSCE / MRCS(ENT)

This intensive one-day course aimed to provide a focused revision for the DOHNS Clinical (OSCE) exam. It was intended for both Surgical and General Practice trainees who have a specialist interest in ENT.

The course covered clinical topics that regularly feature in the exam. This included the gross and microscopic anatomy of key areas, the identification of common ENT pathology (including video and radiological analysis), the interpretation of specialist investigations, and the familiarisation with surgical and emergency equipment. There was a strong emphasis on the clinical application of this knowledge and the practical skills required for the exam. Delegates were also given the opportunity to perfect their examination skills and to improve their communication skills through focused history taking and consenting.

The course concluded with a mock OSCE examination. This provided the delegates with the opportunity to put into practice the skills they had acquired in front of real examiners and under real exam conditions.

Course Information

Course Date: 16th February 2019

Venue: School of Biosciences,

Cardiff University

Attendance: 16 Delegates

Aimed at: Delegates looking to take

the DOHNS Clinical/OSCE

exam.

Course Fee: £235.00







Course Programme

0800 - 0820	Welcome & Introduction to the Format of the Course, Venue: E1.02 Mr T Moorhouse & Mr S Enoch
0820 - 0940	Session A: Group Lectures, Venue: E1.03 (2 x 40 mins, Combined Sessions);
	 Ear – Mr T Moorhouse Nose, Paranasal Sinuses & Oral Cavity – Mr T Moorhouse
0940 - 1100	Session B: Group Demonstrations, Venue: E1.02 & E1.03 (2 x 40 mins, Parallel Sessions)
	Ear Examination – Ms Y Kamhieh / Mr D Edwards Neck Examination & FNE – Mr T Moorhouse

1100 - 1115	Coffee & Refreshments
1115 - 1315	Session C: Communication Skills, Venue: E1.02 & E1.03 (4 x 30 mins,
	Parallel Sessions)
	History Taking
	Breaking Bad News
	Information Giving
	Consent

Mr Berry / Mr Brahmabhatt / Ms Kamhieh / Mr Leopard / Mr Moorhouse / Dr White

Session consists of formal teaching followed by an open workshop involving scenarios accompanied by facilitators and formal feedback.

1315 - 1400	(During Lunch Break):Equipment FamiliarisationLecture: 'How to Pass the OSCE First Time' - Mr T Moorhouse
1400 - 1520	Session D: Group Demonstrations, Venue: Dissection Room (4 x 20 mins, Parallel Sessions) 1a. Skull Base Anatomy (Dry Bones) – Mr A Shakir 1b. Cranial Nerves and Vestibular Assessment – Mr T Moorhouse
	2a. Neck Anatomy (Prosection) – Mr S Berry / Mr P Brahmabhatt 2b. Larynx, Neck and Thyroid Gland (Lecture) – Mr D Leopard

Topographical and surface anatomy will also be demonstrated. Appropriate radiographs and other imaging, as well as pathological slides, will be used as aids.

Course Programme

1520 - 1605 Session E: Group Lecture, Venue: E1.03 (45 mins)

Hearing and Balance Analysis - Mr A Shakir

1605 - 1620	Coffee & Refreshments	
1620 - 1830	VIVA AND OSCE	
	Venue: E1.02-5	

Co-ordinator: Mr S Enoch

There will be Viva and OSCE stations, with additional rest stations, run under exam conditions. Some stations are manned and some are unmanned; these will run in conjunction as in the exam. Every candidate will go through all stations. Each viva and OSCE station will be for six minutes.

Examiners:

Mr S Berry, Mr P Brahmabhatt, Mr D Leopard, Mr T Moorhouse, Mr A Shakir, Dr E Stegall

1830 Summary and General Feedback

1830 End of Course

Faculty List

Mr Sandeep Berry (Consultant ENT)

Mr Pranter Brahmabhatt (StR ENT)

Ms Yasmine Kamhieh (StR ENT)

Mr Daniel Leopard (StR ENT)

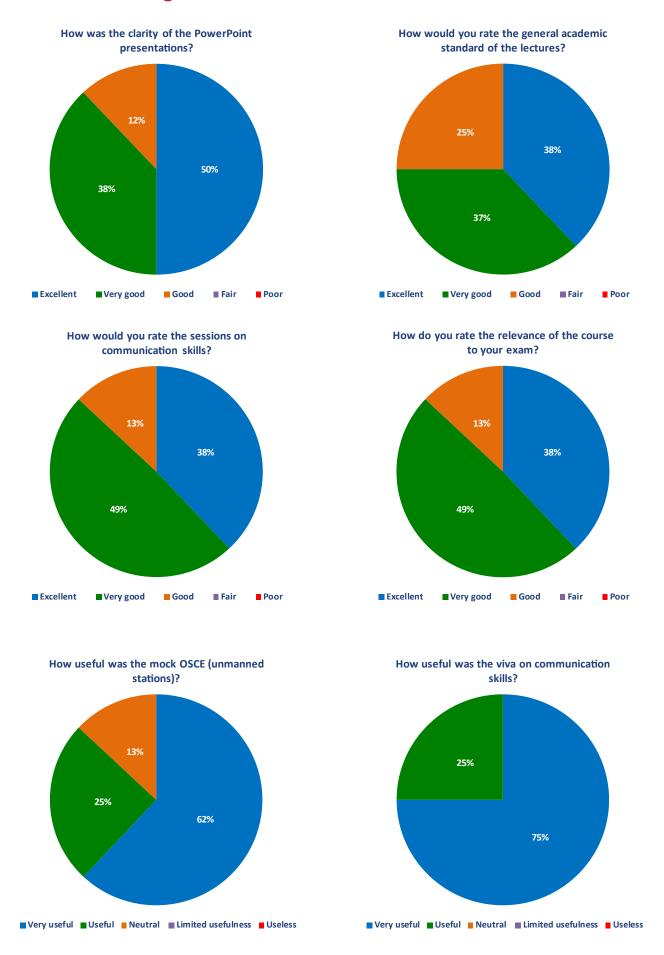
Mr Toby Moorhouse (StR ENT)

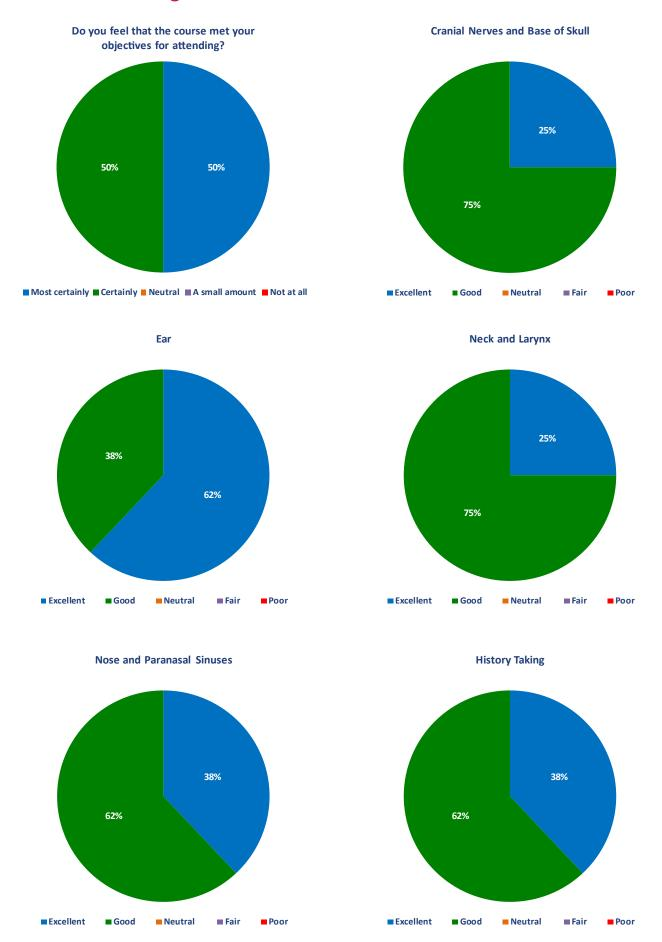
Mr A Shakir (StR ENT)

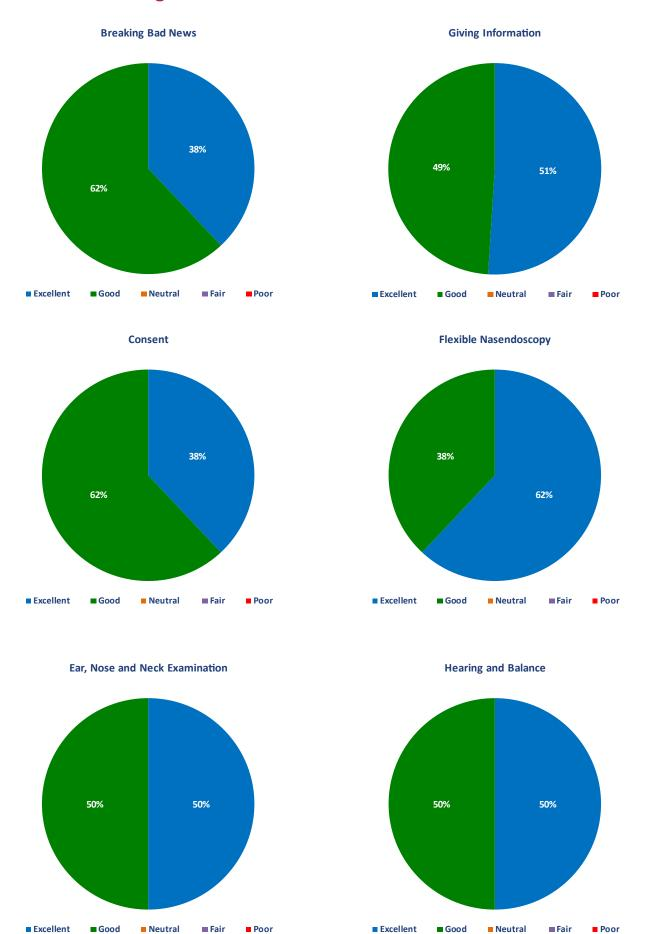
Trainee Faculty:

Mr Daniel Edwards (SHO ENT)

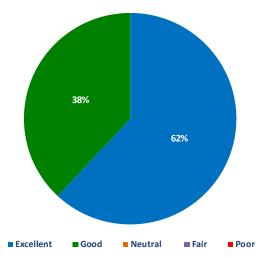
Dr Emma White (GPST)



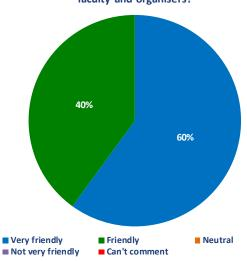




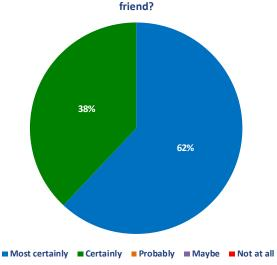




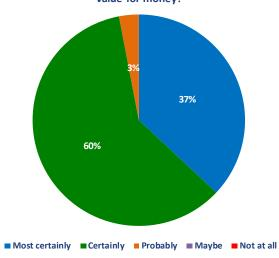
How was the general friendliness of the faculty and organisers?



Would you recommend this course to a friend?



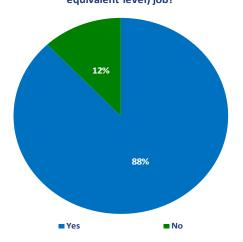
Do you think that this course provided good value for money?



How were the refreshments and lunch?



Would you be interested in becoming a trainee faculty after you have passed your exam and secured your Registrar (or equivalent level) job?



Individual Comments

This was a really good course, providing good value for money. The facilitators were enthusiastic, friendly and good fun.

KY

Altnagelvin Area Hospital, Northern Ireland, UK

Overall, the course was very helpful and helped a lot regarding the structure of the exam. The manned stations and the mock exam were especially important.

JA

Salmaniya Medical Complex, Bahrain

I thought the mock OSCE exam was very useful.

LJ

James Paget Hospital, Great Yarmouth, UK

The mock exam was very useful.

ΑE

King Khalid Hospital, Hail, Saudi Arabia

The course was good.

SS

K.E.M. Hospital Pune, India

The manned stations were extremely helpful, and the mock exam was also important.

AA

Saudi-German Hospital Cairo, Egypt



Doctors Academy is a UK-based International Non-Profit Organisation comprising of doctors, dentists and scientists that undertakes a diverse range of educational activities globally. The aim of the Academy is to disseminate information and exchange medical knowledge between professionals from diverse backgrounds working in a variety of healthcare settings. This is achieved by the provision of a number of attendance courses, publishing house, online resources and international events / competitions.

Courses (a selection):

Undergraduate:

- Final Year Medicine and Surgical Revision Courses
- Training the Clinical Anatomy Trainer
- Clinical Anatomy as Applied to Trauma and Emergency Medicine
- Surgical Anatomy of Important Operative Procedures
- Future Surgeons: Key Skills (RCSEd delivered)
- Structured Introduction to Surgical Skills

Postgraduate:

- MRCS Part A
- MRCEM Part A
- MRCS Part B OSCE
- DOHNS: Intensive Revision & OSCE
- Intercollegiate Basic Surgical Skills (RCSEd delivered)
- MRCP PACES Part 2
- FRCS (General Surgery) Exit Exam
- Cadaveric Ultrasound-Guided Musculoskeletal Intervention Course
- Ultrasound-Assisted Botulinum Toxin Injection for Neuromuscular Disorders
- Live Advanced Laparoscopic Colorectal Course



Forthcoming key events:

- International Medical Summer School
- International Academic and Research Conference
- World University Anatomy Challenge

Publications



publications.doctorsacademy.org

World Journal of Medical Education & Research

Peer-reviewed academic journal with ISSN.

No fee to view, read and download articles No subscription charges No submission fees No manuscript processing fee No publishing fee No cost to read, write or publish!

wjmer.co.uk

Online Revision Resources

DoctorExams consists of 1000s of questions with detailed explanations in MCQ, EMQ, SBA and SAQ formats. Questions are written by the Doctors Academy group of experienced clinicians and clinical academics, with mock exams and feedback on performance included to aid a candidate's focused revision of topics. Based on past exams, these questions are carefully crafted to suit the requirements of undergraduate students & postgraduate trainees undertaking relevant speciality exams.

Resources for:

- Medical Students

- General Surgery Exams

- Dental Students

- Plastic Surgery Exams

- International Entrance Exams

- DOHNS Exams

- MRCS Exams

www.doctorexams.co.uk

www.doctorsacademy.org