

Diploma in Otolaryngology -Head & Neck Surgery (DOHNS): Intensive Revision Course & OSCE

Feedback - February 2015

Diploma in Otolaryngology -Head & Neck Surgery (DOHNS): Intensive Revision Course & OSCE

This intensive one-day course aimed to provide a focused revision for the DOHNS Clinical/OSCE exam for both Surgical and General Practice trainees with a specialist interest in ENT.

The content included clinical topics that regularly feature in the exam, that encompassed gross and microscopic anatomy of key areas, identification of common ENT pathology (including video and radiological analysis), interpretation of specialist investigations and familiarisation with surgical and emergency equipment. There was a strong emphasis on the clinical application of this knowledge and the practical skills required for the exam. Candidates will also have the opportunity to perfect their examination skills and improve their communication skills, with focused history taking and consenting.

The course concluded with a mock OSCE examination, which provided the opportunity for individuals to put into practice the skills they had acquired in front of real examiners under real exam conditions.

Course Information				
Course date:	7 <sup>th</sup> February 2015			
Venue:	Department of Anatomy, School of Biosciences, Park Place, Cardiff University, Wales, UK			
Attendance:	15 Delegates			
Aimed at:	Delegates looking to take the DOHNS Clinical/OSCE exam.			
Course fee:	£210.00			





# **Course Programme**

0800 - 0820	Welcome & introduction to format of the course; venue: E1.03 Mr T Moorhouse & Mr S Enoch
0820 - 1100	Session A: Group lectures, venue: E1.03 (2x40mins, combined sessions);
	<ul> <li>Ear – Mr B Stew</li> <li>Nose, Paranasal sinuses &amp; Oral Cavity – Mr T Moorhouse</li> </ul>
	Session B: Group demonstrations, venue: E1.02 & E1.03 (2x40 mins, parallel sessions)
	<ul> <li>Ear examination – B Stew</li> <li>Neck examination &amp; FNE – Mr T Moorhouse</li> </ul>
1100 - 1115	Coffee & refreshments
1100 - 1115 1115 - 1315	Coffee & refreshments Session C: Communication skills, venue: E1.02 & E1.03 (4x30 mins, parallel sessions)
	Session C: Communication skills, venue: E1.02 & E1.03 (4x30 mins, parallel sessions) <ul> <li>History taking</li> </ul>
	Session C: Communication skills, venue: E1.02 & E1.03 (4x30 mins, parallel sessions)
	Session C: Communication skills, venue: E1.02 & E1.03 (4x30 mins, parallel sessions) • History taking • Breaking bad news

Session consists formal teaching followed by an open workshop involving scenarios accompanied by facilitators and formal feedback

# **Course Programme**

1315 - 1400 (During lunch break):

	Equipment familiarisation
	Lecture: 'How to pass the OSCE first time'
1400 - 1520	Session D: Group demonstrations, venue: Dissection room (2x40mins, parallel sessions)
	<ul> <li>1a. Skull base anatomy (dry bones) – Ms K Konieczny</li> <li>1b. Cranial nerves and vestibular assessment – Ms K Konieczny</li> <li>2a. Nack anatomy (procession) – Mr B Story</li> </ul>
	<ul> <li>2a. Neck anatomy (prosection) – Mr B Stew</li> <li>2b. Larynx, Neck and Thyroid gland (lecture) – Mr T Moorhouse</li> </ul>

Topographical and surface anatomy will also be demonstrated. Appropriate radiographs and other imaging as well as pathological slides will be used as aids.

- 1520 1605 Session E: Group lecture, venue: E1.03 (45 mins)
  - Hearing and balance analysis Mr B Stew

1605 - 1620	Coffee & refreshments			
1620 – 1830	VIVA AND OSCE Venue: E1.02-5			
Co-ordinator:	Mr S Enoch			
There will be Viva and OSCE stations, with additional rest stations, run under exam conditions. Some stations are manned and some are unmanned, these will run in conjunction as in the exam. Every candidate will go through all stations. Each viva and OSCE station will be for six minutes.				

Examiners: Ms K Konieczny, Mr T Moorhouse, Mr B Stew

1830 Summary and general feedback

1830 End of Course!

# Faculty

**Mr Toby Moorhouse, MB BCh, BSc, MRCS, DOHNS** Specialist Registrar Otolaryngology All Wales Training Programme

### Mr Stuart Enoch, MBBS, MRCSEd, PGCert (Med Sci), MRCS (Eng), PhD

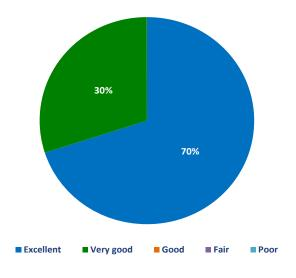
Speciality Registrar in Plastic Surgery University Hospitals of South and Central Manchester Visiting Scientist – University of Manchester

**Mr Benjamin Stew, MBBcH, MRCS, DOHNS** Speciality trainee in Otolaryngology University Hospital of Wales, Cardiff

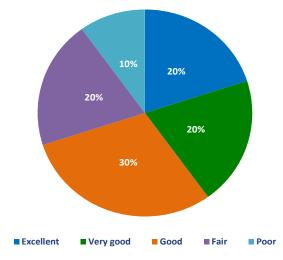
### Ms Katarzyna Konieczny, MD, MRCS, DOHNS

Speciality Trainee in ENT East Surrey Hospital

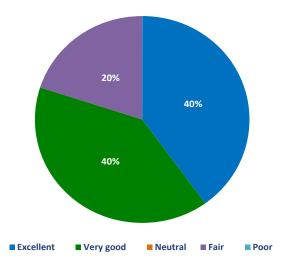
#### How was the teaching of base of skull?









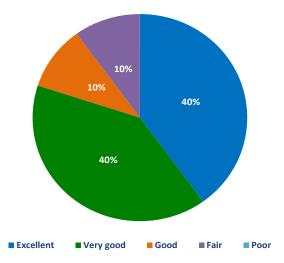


Excellent Very good Good Fair Poor

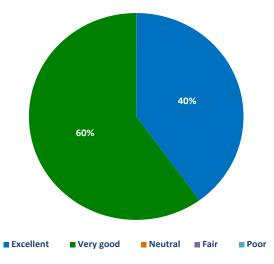
How was the teaching of cranial nerves and

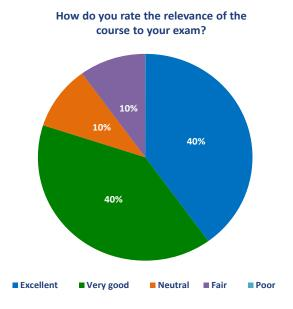
vestibulo-cochlear examination?



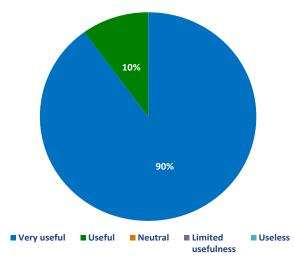




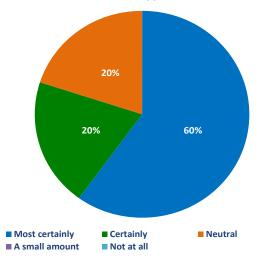


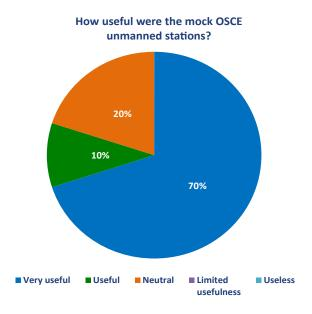




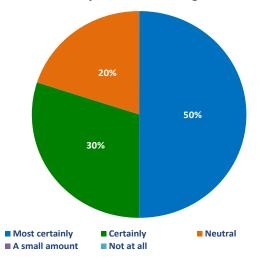




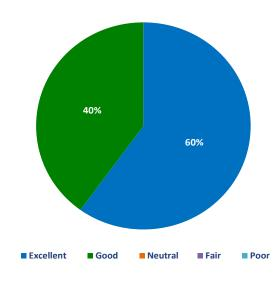


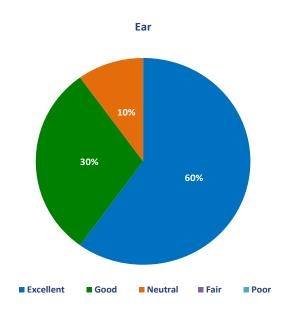


Do you feel that the course met your objectives for attending?

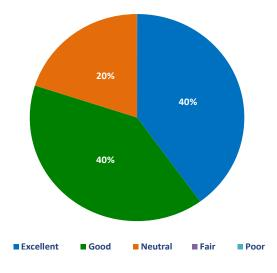




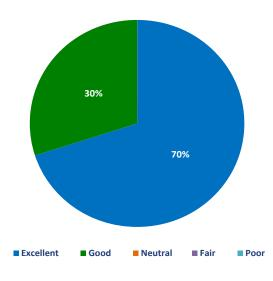


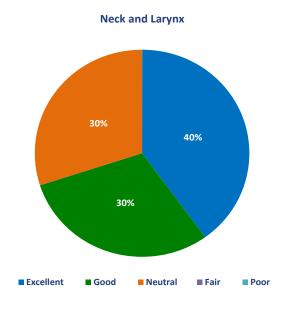


**Nose and Paranasal Sinuses** 

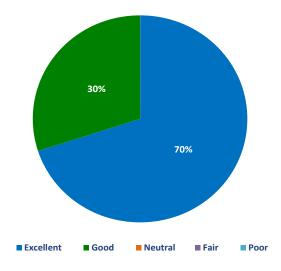


**Breaking Bad News** 

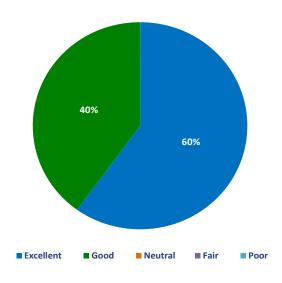


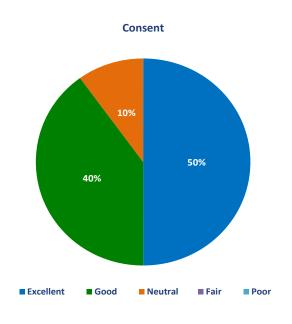


**History Taking** 

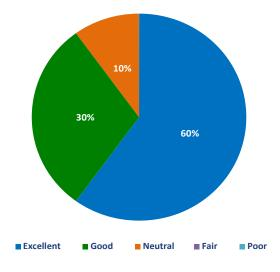


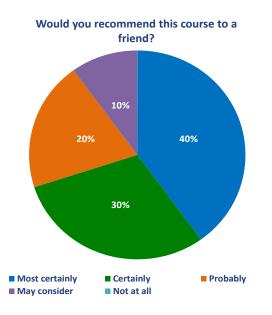


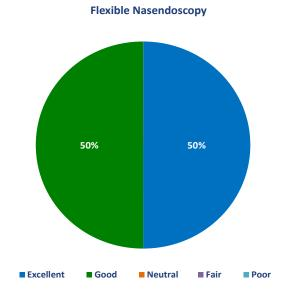




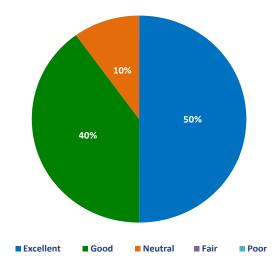




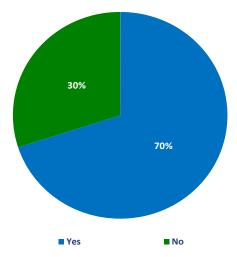




Hearing & Balance







### www.doctorsacademy.org

# **Individual Comments**

Very relevant.

# KC St John's Hospital at Howden, Livingston, UK

Excellent course. Really thanks a lot.

### FA Al Noor Hospital, UAE

All aspects of the course were helpful and well organised, well paced and the mock exam helped build confidence in communication skills.

### KM University College Hospital, London, UK

The teachers were very encouraging and helpful and the mock exam was extremely useful as well. I especially liked the punctuality and the time management as well.

## MK Aga Khan University Hospital, Pakistan

The practical sessions were extremely useful and very informal. The skull base session was very useful.

# NR

Russells Hall Hospital, Dudley, UK

Excellent course and faculty. Good quality presentations. The Organisation was good.

### RW

Queen's Medical Centre, Nottingham, UK

It was an excellent day. Very well organised and all the faculty members were easily approachable and helpful.

### LL University Hospital Aintree, Liverpool, UK

A very well organised course. Very friendly and helpful instructors.

EV Dorset County Hospital, Dorchester, UK



Doctors Academy is an UK-based International Non-Profit Organisation comprising of doctors, dentists and scientists that undertakes a diverse range of educational activities globally. The aim of the Academy is to disseminate information and exchange medical knowledge between professionals from diverse backgrounds working in a variety of healthcare settings. This is achieved by the provision of a number of attendance courses, publishing house, online resources and international events/ competitions.

#### **Courses (a selection):**

#### **Undergraduate:**

- Final Year Medicine and Surgical Revision Courses
- Training the Clinical Anatomy Trainer
- Clinical Anatomy as Applied to Trauma and Emergency Medicine
- Surgical Anatomy of Important Operative Procedures
- Future Surgeons: Key Skills (RCSEd delivered)
- Structured Introduction to Surgical Skills

#### Postgraduate:

- MRCS Part A
- MRCEM Part A
- MRCS Part B OSCE
- DOHNS: Intensive Revision & OSCE
- Intercollegiate Basic Surgical Skills (RCSEd delivered)
- MRCP PACES Part 2
- FRCS (General Surgery) Exit Exam
- Cadaveric Ultrasound-Guided Musculoskeletal Intervention Course
- Ultrasound-Assisted Botulinum Toxin Injection for Neuromuscular Disorders
- Live Advanced Laparoscopic Colorectal Course



#### Forthcoming key events:

- International Medical Summer School Manchester, 1<sup>st</sup> - 5<sup>th</sup> August 2016
- International Academic and Research Conference Manchester, 6<sup>th</sup> August 2016
- World University Anatomy Challenge Manchester, 5<sup>th</sup> August 2016

#### **Publications**





#### publications.doctorsacademy.org

### World Journal of Medical Education & Research



Peer-reviewed academic journal with ISSN.

No fee to view, read and download articles No subscription charges No submission fees No manuscript processing fee No publishing fee No cost to read, write or publish!

wjmer.co.uk

# **Online Revision Resources**

DoctorExams consists of 1000s of questions with detailed explanations in MCQ, EMQ, SBA and SAQ formats. Questions are written by the Doctors Academy group of experienced clinicians and clinical academics, with mock exams and feedback on performance included to aid a candidate's focused revision of topics. Based on past exams, these questions are carefully crafted to suit the requirements of undergraduate students & postgraduate trainees undertaking relevant speciality exams.

#### **Resources for:**

- General Surgery Exams
- Dental Students

- Medical Students

- Plastic Surgery Exams

- DOHNS Exams

- International Entrance Exams
- MRCS Exams

#### www.doctorexams.co.uk