

DOHNS Part B (OSCE) / MRCS (ENT) Course

Feedback - February 2018

DOHNS Part B (OSCE) / MRCS (ENT) Course

This intensive one-day course aimed to provide a focused revision for the DOHNS Clinical (OSCE) exam. It was intended for both Surgical and General Practice trainees who have a specialist interest in ENT

The course covered clinical topics that regularly feature in the exam. This included the gross and microscopic anatomy of key areas, the identification of common ENT pathology (including video and radiological analysis), the interpretation of specialist investigations, and the familiarisation with surgical and emergency equipment. There was a strong emphasis on the clinical application of this knowledge and the practical skills required for the exam. Delegates were also given the opportunity to perfect their examination skills and to improve their communication skills through focused history taking and consenting.

The course concluded with a mock OSCE examination. This provided the delegates with the opportunity to put into practice the skills they had acquired in front of real examiners and under real exam conditions.

| / | | | | |
|---|--------------|---|--|--|
| | Co | Course Information | | |
| | Course date: | 3 rd February 2018 | | |
| | Venue: | School of Biosciences, Cardiff University | | |
| | Attendance: | 9 Delegates | | |
| | Aimed at: | Delegates looking to take the DOHNS Clinical/OSCE exam. | | |
| | Course fee: | £235.00 | | |





Course Programme

| 0800 – 0820 | Welcome & introduction to format of the course; venue: E1.02 Mr T Moorhouse & Mr S Enoch |
|-------------|--|
| 0820 – 0940 | Session A: Group lectures (2x40mins, combined); |
| | Ear – Mr T Moorhouse Nose, Paranasal sinuses & Oral Cavity – Mr P Brahmabhatt |
| 0940 – 1100 | Session B: Group lectures/workshops (4x20mins, combined) |
| | Skull base anatomy – Mr T Moorhouse Cranial nerves and vestibular assessment – Mr T Moorhouse |
| | Neck anatomy – Mr R Jones Larynx, Neck and Thyroid gland – Mr R Jones |
| 1100 – 1115 | Coffee & Refreshments |
| 1115 – 1315 | Session C: Communication skills (2x60 mins, parallel) |
| | History taking Breaking bad news Information giving Consent |

Mr Brahmabhatt / Mr S Berry / Mr Jones / Mr Moorhouse / Mr Smith

Session consists formal teaching followed by an open workshop involving scenarios accompanied by facilitators and formal feedback

| 1315 – 1345 | Lunch Break |
|-------------|---|
| 1345 – 1400 | Additional Lecture:- "How to pass the OSCE first time" Mr T Moorhouse |
| 1400 – 1520 | Session D: Group demonstrations (2x40 mins, parallel) |
| | Ear examination – Mr D Smith / Mr R Jones Neck examination & FNE – Mr S Berry / Mr P Brahmabhatt |
| 1520 – 1605 | Session E: Group lecture (45 mins, combined) |
| | Hearing and balance analysis – Mr D Smith |

Course Programme

| 1605 – 1620 | Coffee & Refreshments | | | |
|---|--|--|--|--|
| 1620 – 1830 | | | | |
| | VIVA AND OSCE Co-ordinators: Mr S Enoch and Ms R Williams | | | |
| There will be Viva and OSCE stations, with additional rest stations, run under exam conditions. Some stations are manned and some are unmanned, these will run in conjunction as in the exam. Every candidate will go through all stations. Each viva and OSCE station will be for six minutes. | | | | |
| Examiners: Mr Brahmabhatt / Mr S Berry / Mr Jones / Mr Moorhouse / Mr Smith | | | | |
| 1830 | Summary and General Feedback | | | |

1830 End of Course

Faculty List

Mr Toby Moorhouse, MB BCh, BSc, MRCS, DOHNS, FRCS (ORL-HNS)

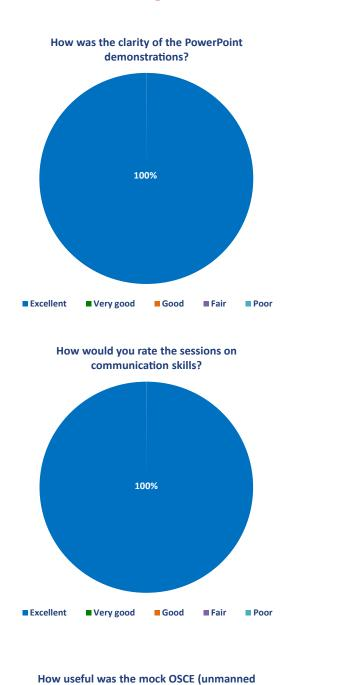
Couse Convenor Senior Registrar in Otolaryngology All Wales Training Programme

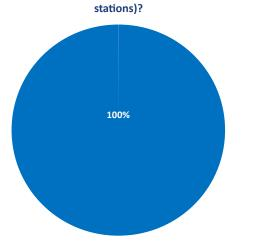
Mr David Smith, MRCS, DOHNS, FRCS (ORL-HNS) Consultant ENT Surgeon Princess of Wales Hospital, Bridgend

Mr Pranter Brahmabhatt, MRCS, DOHNS Speciality Registrar in ENT All Wales Training Programme

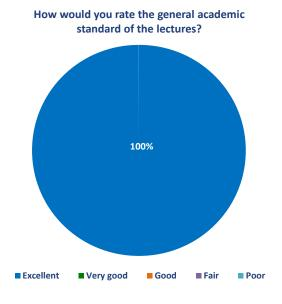
Mr Rhodri Jones, MRCS, DOHNS Speciality Registrar in ENT Cambridge University Hospitals NHS Foundation Trust

Mr Sandeep Berry, MRCS, DOHNS, FRCS (ORL-HNS) Consultant ENT Surgeon Royal Glamorgan Hospital

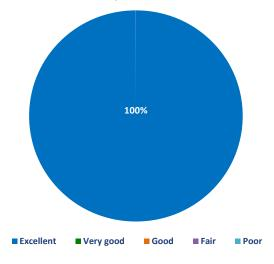




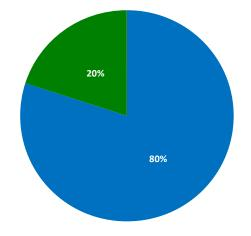
■ Very useful ■ Useful ■ Neutral ■ Limited usefulness ■ Useless



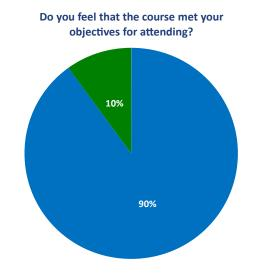
How do you rate the relevance of the course to your exam?







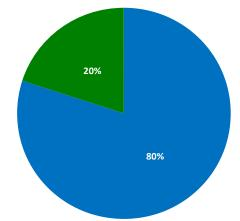
■ Very useful ■ Useful ■ Neutral ■ Limited usefulness ■ Useless



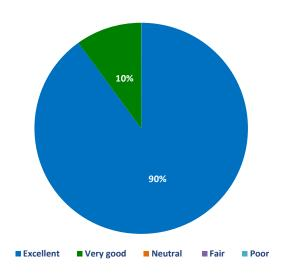
■ Most certainly ■ Certainly ■ Neutral ■ A small amount ■ Not at all

Cranial nerves and base of skull

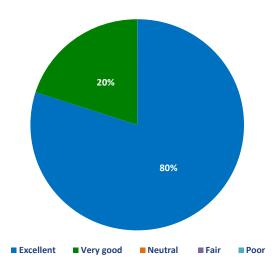
Do you feel that the course gave you more confidence to approach the exam?



■ Most certainly ■ Certainly ■ Neutral ■ A small amount ■ Not at all

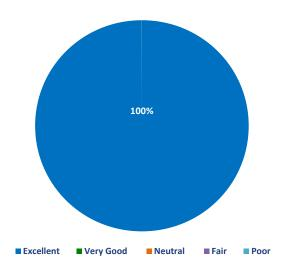


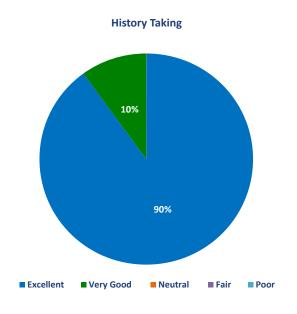




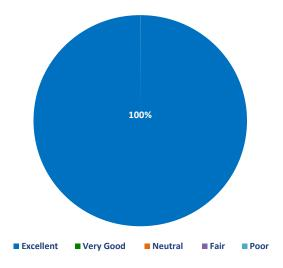
Ear 100%



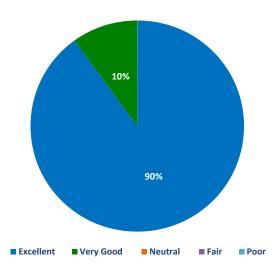


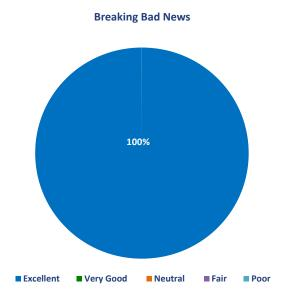


Giving Information/Consent

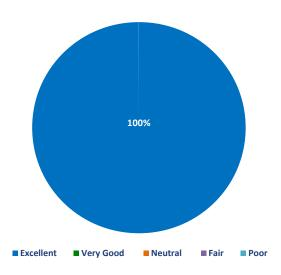


Flexible Nasendoscopy

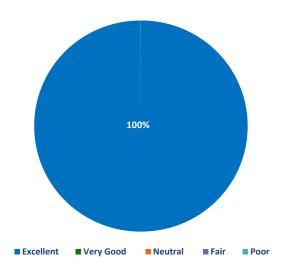


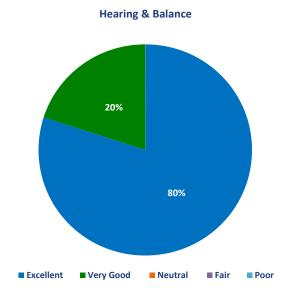


Consent

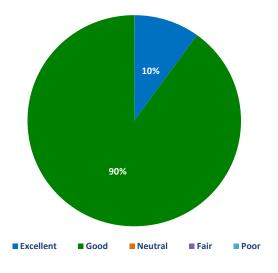


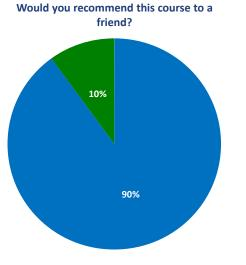
Ear, Nose & Neck Examination





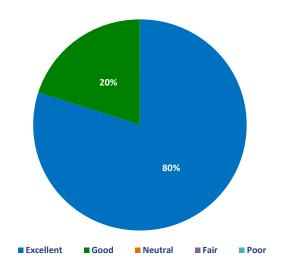
How were the refreshments and lunch?



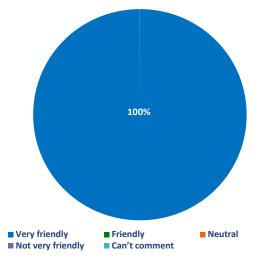


■ Most certainly ■ Certainly ■ Probably ■ May consider ■ Not at all

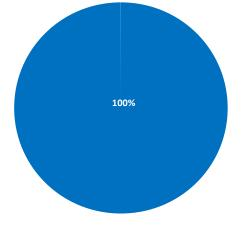
How were the facilities and venue?



How was the general friendliness of the faculty and organisers?







■ Most certainly ■ Certainly ■ Probably ■ Maybe ■ Not at all

Individual Comments

An excellent course. Very helpful, friendly knowledgeable faculty. Thoroughly enjoyed the day. Feel a lot more confident for part 2 now. Thanks again!

RB Mayo University Hospital

Very good.

AS St Mary's Hospital, London



Doctors Academy is a UK-based International Non-Profit Organisation comprising of doctors, dentists and scientists that undertakes a diverse range of educational activities globally. The aim of the Academy is to disseminate information and exchange medical knowledge between professionals from diverse backgrounds working in a variety of healthcare settings. This is achieved by the provision of a number of attendance courses, publishing house, online resources and international events/ competitions.

Courses (a selection):

Undergraduate:

- Final Year Medicine and Surgical Revision Courses
- Training the Clinical Anatomy Trainer
- Clinical Anatomy as Applied to Trauma and Emergency Medicine
- Surgical Anatomy of Important Operative Procedures
- Future Surgeons: Key Skills (RCSEd delivered)
- Structured Introduction to Surgical Skills

Postgraduate:

- MRCS Part A
- MRCEM Part A
- MRCS Part B OSCE
- DOHNS: Intensive Revision & OSCE
- Intercollegiate Basic Surgical Skills (RCSEd delivered)
- MRCP PACES Part 2
- FRCS (General Surgery) Exit Exam
- Cadaveric Ultrasound-Guided Musculoskeletal Intervention Course
- Ultrasound-Assisted Botulinum Toxin Injection for Neuromuscular Disorders
- Live Advanced Laparoscopic Colorectal Course



Forthcoming key events:

- International Medical Summer School Manchester, 6th to 10th August 2018
- International Academic and Research Conference Manchester, 11th August 2018
- World University Anatomy Challenge Manchester, 9th and 10th August 2018

Publications





publications.doctorsacademy.org

World Journal of Medical Education & Research



Peer-reviewed academic journal with ISSN.

No fee to view, read and download articles No subscription charges No submission fees No manuscript processing fee No publishing fee No cost to read, write or publish!

wjmer.co.uk

Online Revision Resources

DoctorExams consists of 1000s of questions with detailed explanations in MCQ, EMQ, SBA and SAQ formats. Questions are written by the Doctors Academy group of experienced clinicians and clinical academics, with mock exams and feedback on performance included to aid a candidate's focused revision of topics. Based on past exams, these questions are carefully crafted to suit the requirements of undergraduate students & postgraduate trainees undertaking relevant speciality exams.

Resources for:

- General Surgery Exams
- Dental Students

- Medical Students

- Plastic Surgery Exams
 DOHNS Exams
- International Entrance Exams
- MRCS Exams

www.doctorexams.co.uk