

Diploma in Otolaryngology -Head & Neck Surgery (DOHNS): Intensive Revision Course & OSCE

Feedback - May 2014

Diploma in Otolaryngology -Head & Neck Surgery (DOHNS): Intensive Revision Course & OSCE

This intensive one-day course aimed to provide a focused revision for the DOHNS Clinical/OSCE exam for both Surgical and General Practice trainees with a specialist interest in ENT.

The content included clinical topics that regularly feature in the exam, that encompassed gross and microscopic anatomy of key areas, identification of common ENT pathology (including video and radiological analysis), interpretation of specialist investigations and familiarisation with surgical and emergency equipment. There was a strong emphasis on the clinical application of this knowledge and the practical skills required for the exam. Candidates will also have the opportunity to perfect their examination skills and improve their communication skills, with focused history taking and consenting.

The course concluded with a mock OSCE examination, which provided the opportunity for individuals to put into practice the skills they had acquired in front of real examiners under real exam conditions.

Co	urse Information	
Course date:	10 th May 2014	
Venue:	Department of Anatomy, School of Biosciences, Park Place, Cardiff University, Wales, UK	
Attendance:	17 Delegates	
Aimed at:	Delegates looking to take the DOHNS Clinical/OSCE exam.	
Course fee:	£210.00	





Course Programme

0800 - 0820	Welcome & introduction to format of the course; venue: E1.03 Mr R McLeod & Mr S Enoch
0820 - 1100	Session A: Group demonstrations, venue: Dissection room & E1.03 (2x40mins, parallel sessions)
	 Cranial nerves and skull base – Ms K Konieczny Larynx, Neck and Thyroid gland – Mr T Moorhouse
	Session B: Group lectures, venue: Dissection room & E1.03 (2x40mins);
	 Ear – Ms R Roplekar (combined session, E1.03) Nose, Paranasal sinuses & Oral Cavity – Mr T Moorhouse (combined session, E1.03)

Topographical and surface anatomy will also be demonstrated. Appropriate radiographs and other imaging as well as pathological slides will be used as aids.

1100 - 1115	Coffee & refreshments
1115 - 1315	Session C: Communication skills, venue: E1.02 & E1.03 (2x60 mins, parallel sessions)
	Session 1:
	History taking
	Breaking bad news
	Mr S Berry / Mr T Moorhouse
	Session 2:
	Information giving
	Consent
	Ms R Roplekar / Mr D Smith / Ms K Konieczny

Session consists formal teaching followed by an open workshop involving scenarios accompanied by facilitators and formal feedback

Course Programme

1315 - 1400	(During lunch break):
	Equipment familiarisation
	Lecture: 'How to pass the OSCE first time' - Mr T Moorhouse
1400 - 1520	Session D: Group demonstrations, venue: E1.02 & E1.03 (2x40 mins, parallel sessions)
	 Ear examination – Ms R Roplekar / Mr D Smith Neck examination & Flexible Nasendoscopy - Mr S Berry / Ms K Konieczny
1520 - 1535	Additional session: Group demonstration, venue: E1.03 (15 mins)
	Cranial Nerve Examination – Ms K Konieczny

This is an extra session and will be potentially excluded if the course is over-running on time, please familiarise yourself with the section in the course book.

1535 - 1605	Session E: Group lecture, venue: E1.03 (30 mins)			
	 Hearing and balance analysis – Mr D Smith 			
1605 - 1620	Coffee & refreshments			
1620 – 1830	VIVA AND OSCE Venue: E1.02-5			
Co-ordinators:	Mr S Enoch & Mr T Moorhouse			
There will be Viva and OSCE stations, with additional rest stations, run under exam conditions. Some stations are manned and some are unmanned, these will run in conjunction as in the exam. Every candidate will go through all stations. Each viva and OSCE station will be for six minutes.				
Examiners:	Mr S Berry / Ms R Roplekar / Mr D Smith / Ms K Konieczny / Mr E Wong / Ms L Evans			
1830	Summary and general feedback			

1830 End of Course!

Faculty

Mr R Mcleod, MB BCh, BSc (Hons), MRCS, DOHNS Speciality Trainee in Otolaryngology All Wales Training Programme

Mr S Enoch, MB BS, MRCSEd, PGCert (Med Sci), MRCS (Eng), PhD Programme Director Doctors Academy Group

Ms K Konieczny, MD, MRCS, DOHNS Speciality Trainee in ENT East Surrey Hospital

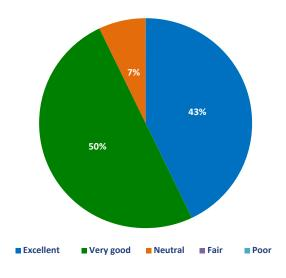
Mr Toby Moorhouse, MB BCh, BSc, MRCS, DOHNS Specialist Registrar Otolaryngology All Wales Training Programme

Mr Sandeep Berry, MRCS, DOHNS, FRCS (ORL-HNS) Consultant ENT Surgeon Royal Glamorgan Hospital

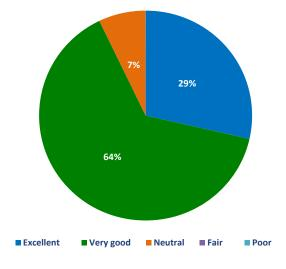
Ms Rujuta Roplekar, MB BS, BSc, MRCS, MRCS-ENT Speciality Trainee in Otolaryngology Eastbourne District General Hospital

Mr David Smith, MRCS, DOHNS, FRCS (ORL-HNS) Consultant ENT Surgeon Princess of Wales Hospitale

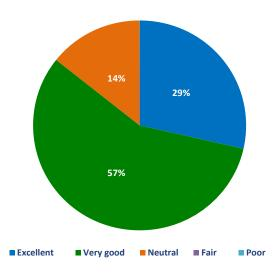


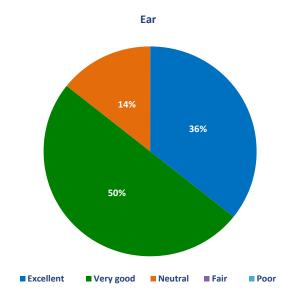




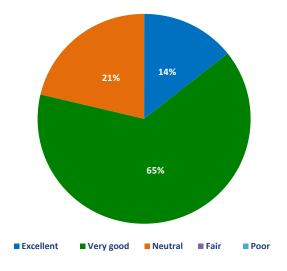




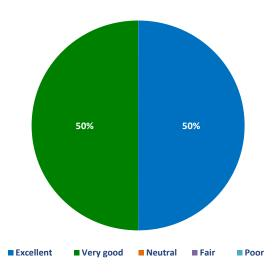




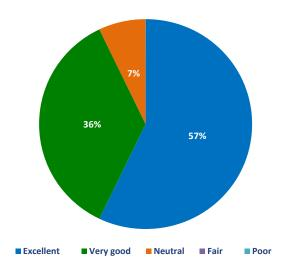
Nose and Paranasal Sinuses



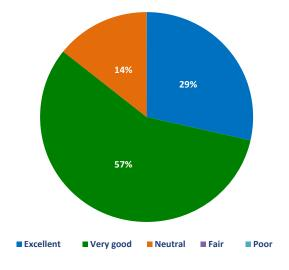




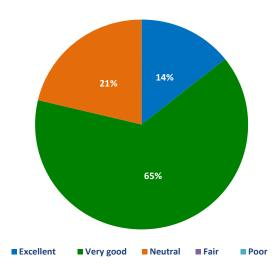
Giving Information/Consent



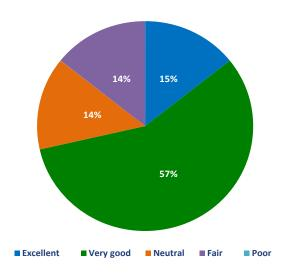
Flexible Nasendoscopy



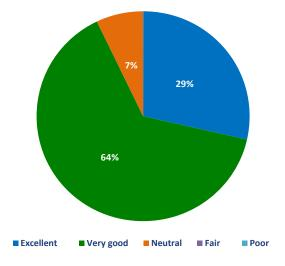




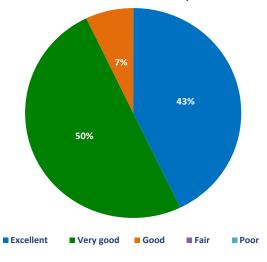
Operative Notes/Consent

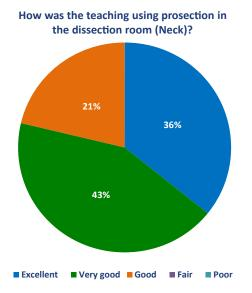


Ear, Nose & Neck Examination

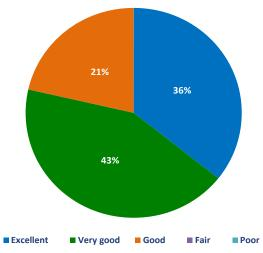




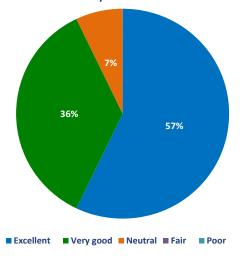


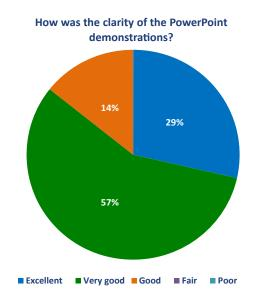




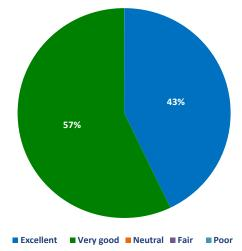




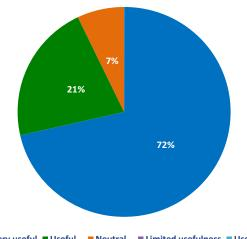




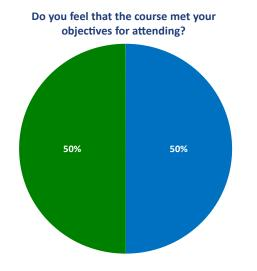
How would you rate the sessions on communication skills?



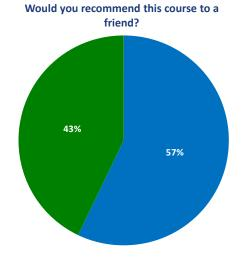
How useful was the mock OSCE?



■ Very useful ■ Useful ■ Neutral ■ Limited usefulness ■ Useless

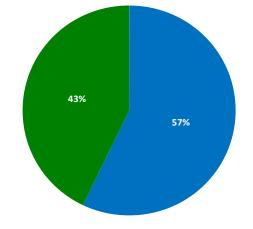


■ Most certainly ■ Certainly ■ Neutral ■ A small amount ■ Not at all



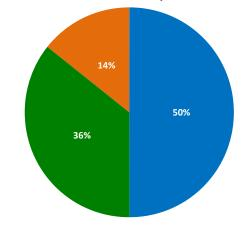
■ Most certainly ■ Certainly ■ Probably ■ May consider ■ Not at all

Do you feel that the course has given you more confidence to approach the exam?



■ Most certainly ■ Certainly ■ Neutral ■ A small amount ■ Not at all

Do you think that this course provided good value for money?



■ Most certainly ■ Certainly ■ Probably ■ May consider ■ Not at all

Individual Comments

Good.

NC Barnet Hospital, Barnet, UK

I highly recommed this informative course for any DOHNS candidates, especially for an overseas candidate.

LA Martyr Gazi Alhariry Specialized Surgical Hospital/Medical City Complex, Iraq

Thanks again for a very good course.

AS Arrowe Park Hospital, Wirral, UK

I found the anatomy sessions particularly useful. The mock OSCE gave me an idea of what the exam would be like, and the communication skill sessions highlighted what the examiners are looking for. It was a confidence boosting day altogether. All the staff were very professional and exceptionally helpful. Thanks!

JY Princess of Wales Hospital, Bridgend, UK

It was good but certain things were hurried up due to lack of time.

SM

Kasturba Medical College, Manipal, Karnataka, India

Excellent course. Very useful exam preparation particularly the practice OSCE at the end of the day. Faculty very approachable and helpful.

AB

Derriford Hospital, Plymouth, UK

Generally a very good course. All in all, good course and seems to be better value than others around. Many thanks.

AP Addenbrooke's Hospital, Cambridge, UK

Very useful course prior to taking the DOHNS part B.

Gloucestershire Royal Hospital, Gloucester, UK

Individual Comments

Teaching of a great standard that not only helps with the exam but also in general ENT.

DC Royal London Hospital, London, UK

Very well managed and presented.

AA University Hospital, Coventry, UK

Very thorough, covered almost everything despite being a one day course.

MG Queen Alexandra Hospital, Portsmouth, UK

I though the course was on the whole excellent - it was very focused to the learning needed to pass the DOHNS and the opportunity to practice OSCE's and to do a mock exam was very helpful. I will certainly go into the exam much better prepared.

RG University Hospital of Wales, Cardiff, UK



Doctors Academy is an UK-based International Non-Profit Organisation comprising of doctors, dentists and scientists that undertakes a diverse range of educational activities globally. The aim of the Academy is to disseminate information and exchange medical knowledge between professionals from diverse backgrounds working in a variety of healthcare settings. This is achieved by the provision of a number of attendance courses, publishing house, online resources and international events/ competitions.

Courses (a selection):

Undergraduate:

- Final Year Medicine and Surgical Revision Courses
- Training the Clinical Anatomy Trainer
- Clinical Anatomy as Applied to Trauma and Emergency Medicine
- Surgical Anatomy of Important Operative Procedures
- Future Surgeons: Key Skills (RCSEd delivered)
- Structured Introduction to Surgical Skills

Postgraduate:

- MRCS Part A
- MRCEM Part A
- MRCS Part B OSCE
- DOHNS: Intensive Revision & OSCE
- Intercollegiate Basic Surgical Skills (RCSEd delivered)
- MRCP PACES Part 2
- FRCS (General Surgery) Exit Exam
- Cadaveric Ultrasound-Guided Musculoskeletal Intervention Course
- Ultrasound-Assisted Botulinum Toxin Injection for Neuromuscular Disorders
- Live Advanced Laparoscopic Colorectal Course



Forthcoming key events:

- International Medical Summer School Manchester, 1st - 5th August 2016
- International Academic and Research Conference Manchester, 6th August 2016
- World University Anatomy Challenge Manchester, 5th August 2016

Publications





publications.doctorsacademy.org

World Journal of Medical Education & Research



Peer-reviewed academic journal with ISSN.

No fee to view, read and download articles No subscription charges No submission fees No manuscript processing fee No publishing fee No cost to read, write or publish!

wjmer.co.uk

Online Revision Resources

DoctorExams consists of 1000s of questions with detailed explanations in MCQ, EMQ, SBA and SAQ formats. Questions are written by the Doctors Academy group of experienced clinicians and clinical academics, with mock exams and feedback on performance included to aid a candidate's focused revision of topics. Based on past exams, these questions are carefully crafted to suit the requirements of undergraduate students & postgraduate trainees undertaking relevant speciality exams.

Resources for:

- General Surgery Exams
- Dental Students

- Medical Students

- Plastic Surgery Exams

- DOHNS Exams

- International Entrance Exams
- MRCS Exams

www.doctorexams.co.uk