

Diploma in Otolaryngology Head & Neck Surgery (DOHNS): Intensive Revision Course & OSCE

This intensive one-day course aimed to provide a focused revision for the DOHNS Clinical/OSCE exam for both Surgical and General Practice trainees with a specialist interest in ENT.

The content included clinical topics that regularly feature in the exam, that encompassed gross and microscopic anatomy of key areas, identification of common ENT pathology (including video and radiological analysis), interpretation of specialist investigations and familiarisation with surgical and emergency equipment. There was a strong emphasis on the clinical application of this knowledge and the practical skills required for the exam. Candidates will also have the opportunity to perfect their examination skills and improve their communication skills, with focused history taking and consenting.

The course concluded with a mock OSCE examination, which provided the opportunity for individuals to put into practice the skills they had acquired in front of real examiners under real exam conditions.

Course Information

Course date: 25th May 2015

Venue: Department of Anatomy,

School of Biosciences,

Park Place, Cardiff University,

Wales, UK

Attendance: 20 Delegates

Aimed at: Delegates looking to take

the DOHNS Clinical/OSCE

exam.

Course fee: £210.00





Course Programme

| 0800 - 0820 | Welcome & introduction to format of the course; venue: E1.03 Mr T Moorhouse & Mr S Enoch |
|-------------|-----------------------------------------------------------------------------------------------------------------------------------------------------------------------------------------------------------------------------------------------------|
| 0820 - 1100 | Session A: Group demonstrations, venue: Dissection room & E1.03 (2x40mins, parallel sessions) |
| | Ear – Mr B Stew Nose, Paranasal sinuses & Oral Cavity – Mr H Elhassan |
| | Session B: Group demonstrations, venue: Dissection room (4x20mins, parallel sessions) |
| | Skull base anatomy (dry bones) – Mr T Moorhouse Cranial nerves and vestibular assessment – Mr B Stew Neck anatomy (prosection) – Mr D Smith Larynx, Neck and Thyroid gland (lecture) – Mr H Elhassan |

Topographical and surface anatomy will also be demonstrated. Appropriate radiographs and other imaging as well as pathological slides will be used as aids.

| 1100 - 1115 | Coffee & refreshments |
|-------------|-------------------------------------------------------------------------------------------------------|
| 1115 - 1315 | Session C: Communication skills, venue: E1.02 & E1.03 (4x30 mins, parallel sessions) |
| | History takingBreaking bad newsInformation givingConsent |
| | Mr H Elhassan / Mr T Moorhouse / Mr D Smith / Mr B Stew |

Session consists formal teaching followed by an open workshop involving scenarios accompanied by facilitators and formal feedback

Course Programme

1315 - 1400 (During lunch break):

• Equipment familiarisation

· Lecture: 'How to pass the OSCE first time'

1400 - 1520 Session D: Group demonstrations, venue: E1.02 & E1.03 (2x40 mins, parallel

sessions)

• Ear examination - Mr D Smith

• Neck examination & FNE - Mr T Moorhouse

1520 - 1605 Session E: Group lecture, venue: E1.03 (45 mins)

• Hearing and balance analysis - Mr D Smith

| 1605 - 1620 | Coffee & refreshments | |
|-------------|-----------------------|--|
| | | |

1620 – 1845 VIVA AND OSCE

Venue: E1.01 - E1.03

Co-ordinator: Mr S Enoch

There will be Viva and OSCE stations, with additional rest stations, run under exam conditions. Some stations are manned and some are unmanned, these will run in conjunction as in the exam. Every candidate will go through all stations. Each viva and OSCE station will be for six minutes.

Examiners: Mr S Berry, Mr T Moorhouse, Mr D Smith, Mr S Enoch

1845 Summary and general feedback

1845 End of Course!

Faculty

Mr Toby Moorhouse, MB BCh, BSc, MRCS, DOHNS

Specialist Registrar Otolaryngology All Wales Training Programme

Mr Stuart Enoch, MBBS, MRCSEd, PGCert (Med Sci), MRCS (Eng), PhD

Speciality Registrar in Plastic Surgery
University Hospitals of South and Central Manchester
Visiting Scientist – University of Manchester

Mr Benjamin Stew, MBBcH, MRCS, DOHNS

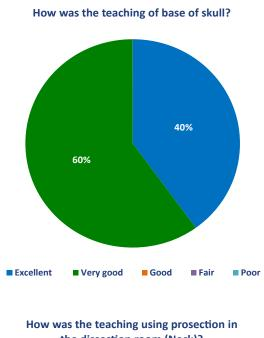
Speciality trainee in Otolaryngology University Hospital of Wales, Cardiff

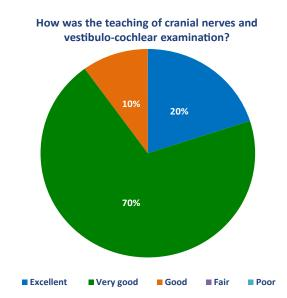
Mr David Smith, MRCS, DOHNS, FRCS (ORL-HNS)

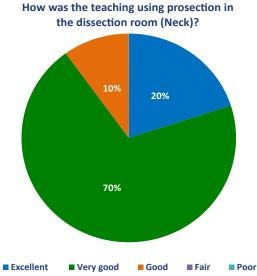
Consultant ENT Surgeon Princess of Wales Hospital

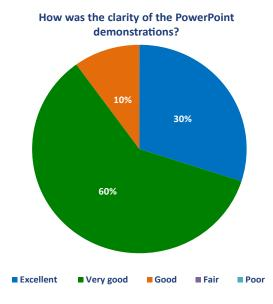
Mr Sandeep Berry, MRCS, DOHNS, FRCS (ORL-HNS)

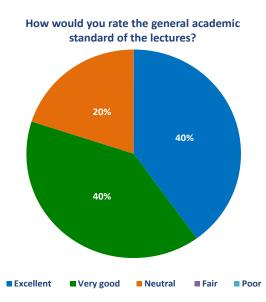
Consultant ENT Surgeon Royal Glamorgan Hospital

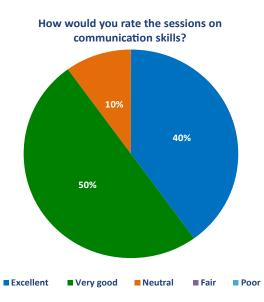


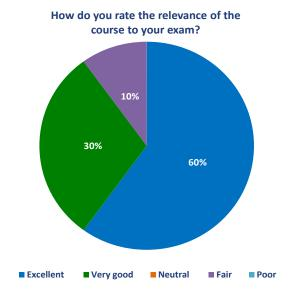


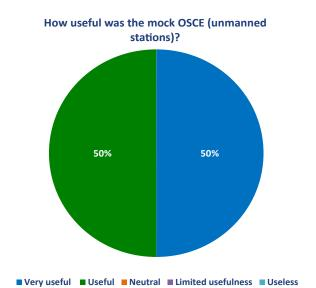


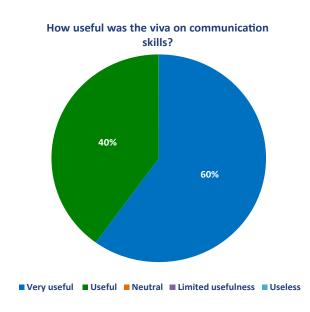


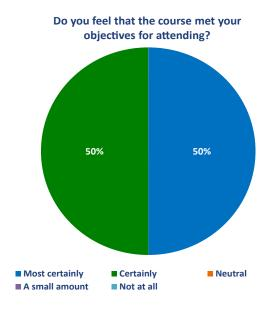


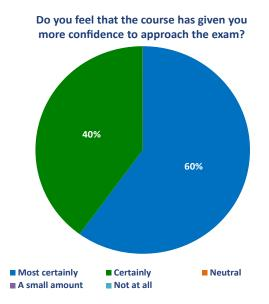


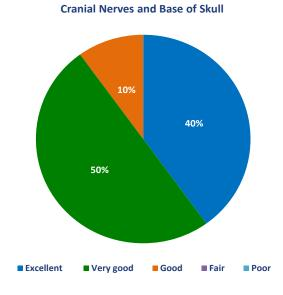


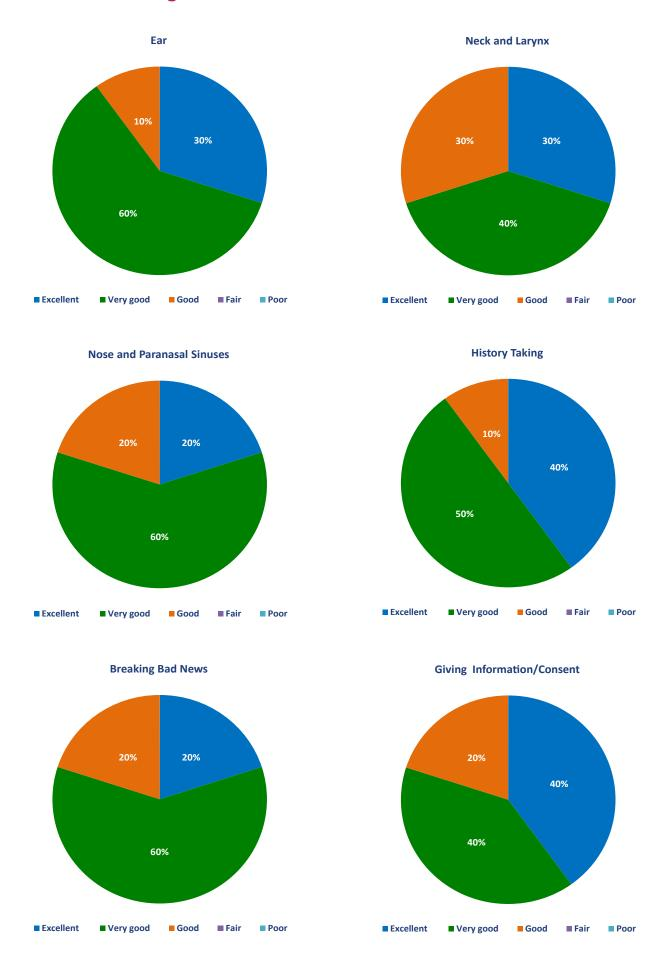


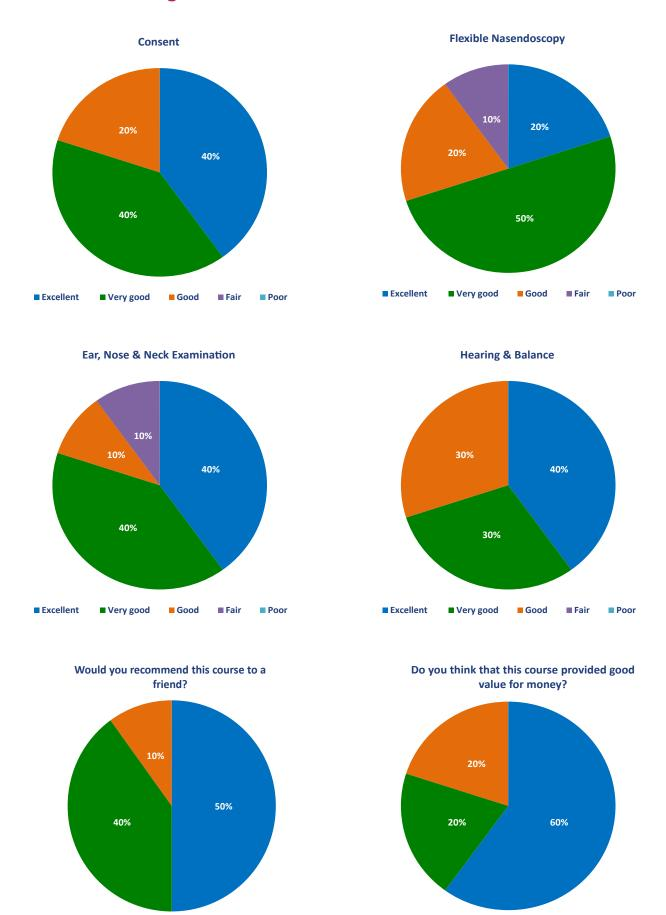








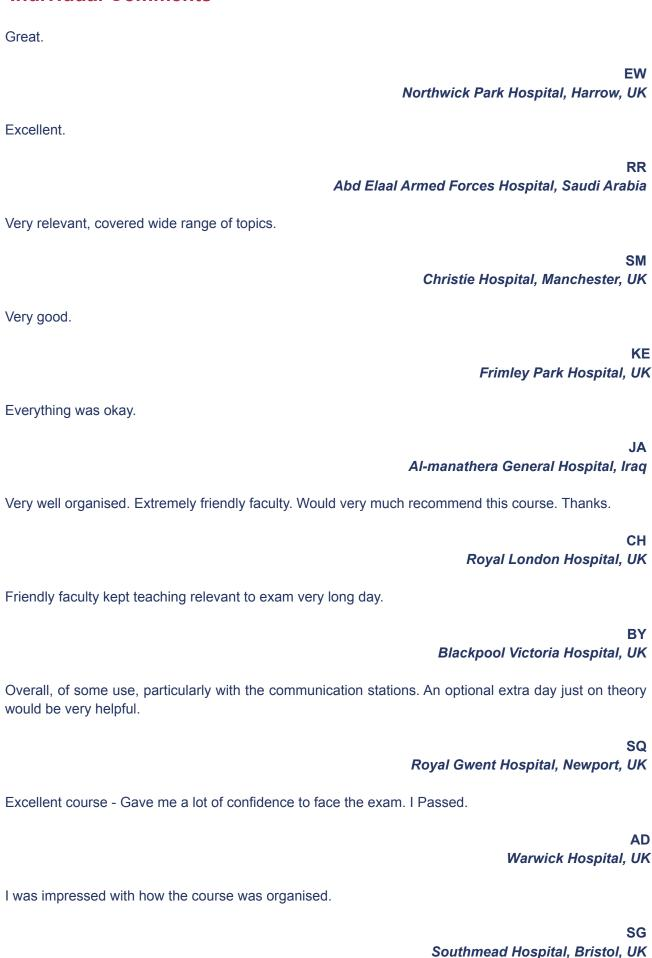




■ Most certainly ■ Certainly ■ Probably ■ Maybe ■ Not at all

■ Most certainly ■ Certainly ■ Probably ■ May consider ■ Not at all

Individual Comments





Doctors Academy is an UK-based International Non-Profit Organisation comprising of doctors, dentists and scientists that undertakes a diverse range of educational activities globally. The aim of the Academy is to disseminate information and exchange medical knowledge between professionals from diverse backgrounds working in a variety of healthcare settings. This is achieved by the provision of a number of attendance courses, publishing house, online resources and international events/ competitions.

Courses (a selection):

Undergraduate:

- Final Year Medicine and Surgical Revision Courses
- Training the Clinical Anatomy Trainer
- Clinical Anatomy as Applied to Trauma and Emergency Medicine
- Surgical Anatomy of Important Operative Procedures
- Future Surgeons: Key Skills (RCSEd delivered)
- Structured Introduction to Surgical Skills

Postgraduate:

- MRCS Part A
- MRCEM Part A
- MRCS Part B OSCE
- DOHNS: Intensive Revision & OSCE
- Intercollegiate Basic Surgical Skills (RCSEd delivered)
- MRCP PACES Part 2
- FRCS (General Surgery) Exit Exam
- Cadaveric Ultrasound-Guided Musculoskeletal Intervention Course
- Ultrasound-Assisted Botulinum Toxin Injection for Neuromuscular Disorders
- Live Advanced Laparoscopic Colorectal Course



Forthcoming key events:

- International Medical Summer School Manchester, 1st - 5th August 2016
- International Academic and Research Conference Manchester, 6th August 2016
- World University Anatomy Challenge Manchester, 5th August 2016

Publications



publications.doctorsacademy.org

World Journal of Medical Education & Research

Peer-reviewed academic journal with ISSN.

No fee to view, read and download articles No subscription charges No submission fees No manuscript processing fee No publishing fee No cost to read, write or publish!

wjmer.co.uk

Online Revision Resources

DoctorExams consists of 1000s of questions with detailed explanations in MCQ, EMQ, SBA and SAQ formats. Questions are written by the Doctors Academy group of experienced clinicians and clinical academics, with mock exams and feedback on performance included to aid a candidate's focused revision of topics. Based on past exams, these questions are carefully crafted to suit the requirements of undergraduate students & postgraduate trainees undertaking relevant speciality exams.

Resources for:

- Medical Students

- General Surgery Exams

- Dental Students

- Plastic Surgery Exams

- International Entrance Exams

- DOHNS Exams

- MRCS Exams

www.doctorexams.co.uk

www.doctorsacademy.org