

Diploma in Otolaryngology Head & Neck Surgery (DOHNS): Intensive Revision Course & OSCE

This intensive one-day course aimed to provide a focused revision for the DOHNS Clinical (OSCE) exam. It was intended for both Surgical and General Practice trainees who have a specialist interest in ENT

The course covered clinical topics which regularly feature in the exam. This included the gross and microscopic anatomy of key areas, the identification of common ENT pathology (including video and radiological analysis), the interpretation of specialist investigations, and the familiarisation with surgical and emergency equipment. There was a strong emphasis on the clinical application of this knowledge and the practical skills required for the exam. Delegates were also given the opportunity to perfect their examination skills and to improve their communication skills through focused history taking and consenting.

The course concluded with a mock OSCE examination. This provided the delegates with the opportunity to put into practice the skills they had acquired in front of real examiners and under real exam conditions.

Course Information

Course date: 21st May 2016

Venue: Department of Anatomy,

School of Biosciences,

Park Place, Cardiff University,

Wales, UK

Attendance: 20 Delegates

Aimed at: Delegates looking to take

the DOHNS Clinical/OSCE

exam.

Course fee: £210.00







Course Programme

0800 - 0820	Welcome & Introduction to the Course; venue: E1.02 Mr T Moorhouse & Mr S Enoch
0820 - 1100	Session A: Group Lectures; venue: E1.03 (2x40mins, combined sessions);
	 Ear – Ms S Kumar Nose, Paranasal Sinuses & Oral Cavity – Mr A Shakir
	Session B: Group Demonstrations; venue: E1.02 & E1.03 (2x40 mins, parallel sessions)
	Ear Examination – Ms S Kumar Neck Examination & FNE – Mr A Shakir

1100 - 1115	Coffee & Refreshments
1115 - 1315	Session C: Communication Skills; venue: E1.02 & E1.03 (2x60 mins, parallel sessions)
	 History taking Breaking bad news Information giving Consent
	Mr Berry / Ms Kumar / Mr Moorhouse / Mr Shakir / Mr Stew

The sessions consist of formal teaching followed by an open workshop which involves scenarios accompanied by facilitators and formal feedback.

Course Programme

1315 - 1400 (During lunch break):

Equipment Familiarisation

· Lecture: 'How to pass the OSCE first time'

1400 - 1520 Session D: Group Demonstrations; venue: Dissection Room (2x40mins, parallel

sessions)

1a. Skull Base Anatomy (Dry Bones) - Mr T Moorhouse

1b. Cranial Nerves and Vestibular Assessment - Mr T Moorhouse

2a. Neck Anatomy (Prosection) - Mr S Berry

2b. Larynx, Neck and Thyroid Gland (lecture) - Mr A Shakir

Topographical and surface anatomy will also be demonstrated. Appropriate radiographs and other imaging, as well as pathological slides, will be used as aids.

1520 - 1605 Session E: Group Lecture; venue: E1.03 (45 mins)

• Hearing and Balance Analysis - Mr B Stew

1605 - 1620	Coffee & Refreshments	
4000 4000	WINA AND COOF	
1620 – 1830	VIVA AND OSCE	
	Venue: E1.02-5	
Co-ordinator:	Mr S Enoch	

There will be viva and OSCE stations, with additional rest stations, run under exam conditions. Some stations are manned and some are unmanned. These will run in conjunction as in the exam. Every candidate will go through all stations. Each viva and OSCE station will last for six minutes.

Examiners: Mr T Moorhouse, Mr A Shakir, Mr B Stew

1830 Summary and General Feedback

1830 End of Course!

Faculty

Mr Toby Moorhouse, MB BCh, BSc, MRCS, DOHNS Specialist Registrar Otolaryngology

All Wales Training Programme

Mr Stuart Enoch, MBBS, MRCSEd, PGCert (Med Sci), MRCS (Eng), PhD

Speciality Registrar in Plastic Surgery
University Hospitals of South and Central Manchester
Visiting Scientist – University of Manchester

Mr Benjamin Stew, MBBcH, MRCS, DOHNS

Speciality trainee in Otolaryngology University Hospital of Wales, Cardiff

Mr S Berry

Ms S Kumar

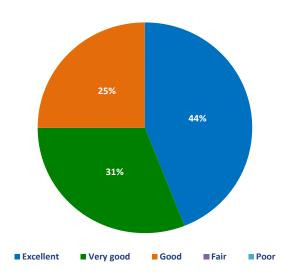
Mr A Shakir

Trainee faculty:

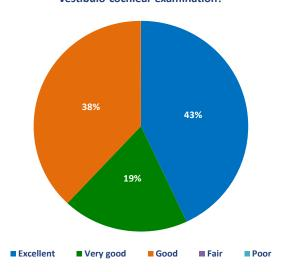
Mr Pranter Brahmabhatt

Mr Darren Yap

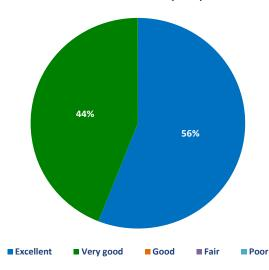




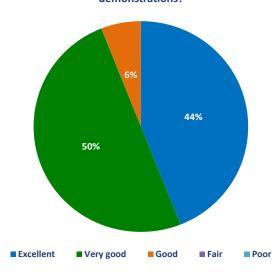
How was the teaching of cranial nerves and vestibulo-cochlear examination?



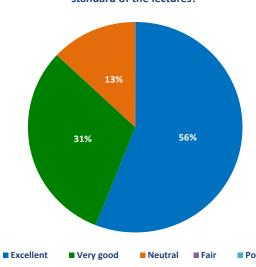
How was the teaching using prosection in the dissection room (Neck)?



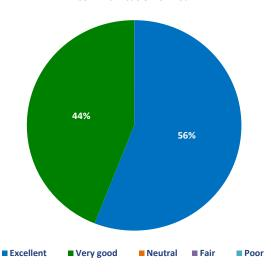
How was the clarity of the PowerPoint demonstrations?



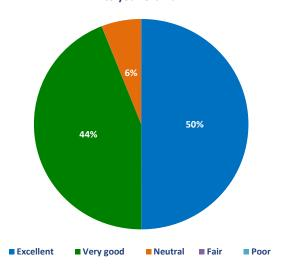
How would you rate the general academic standard of the lectures?



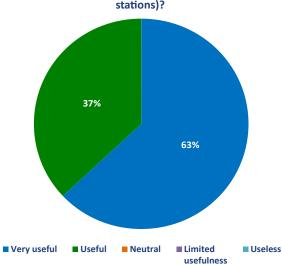
How would you rate the sessions on communication skills?



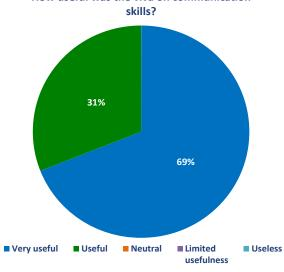




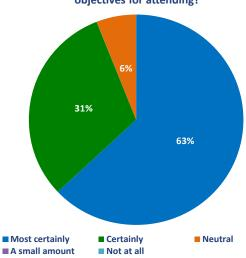
How useful was the mock OSCE (unmanned stations)?



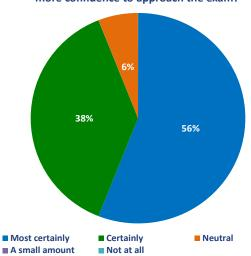
How useful was the viva on communication



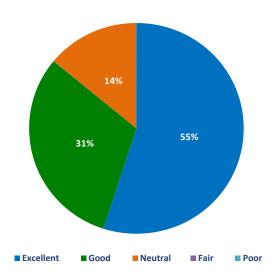
Do you feel that the course met your objectives for attending?

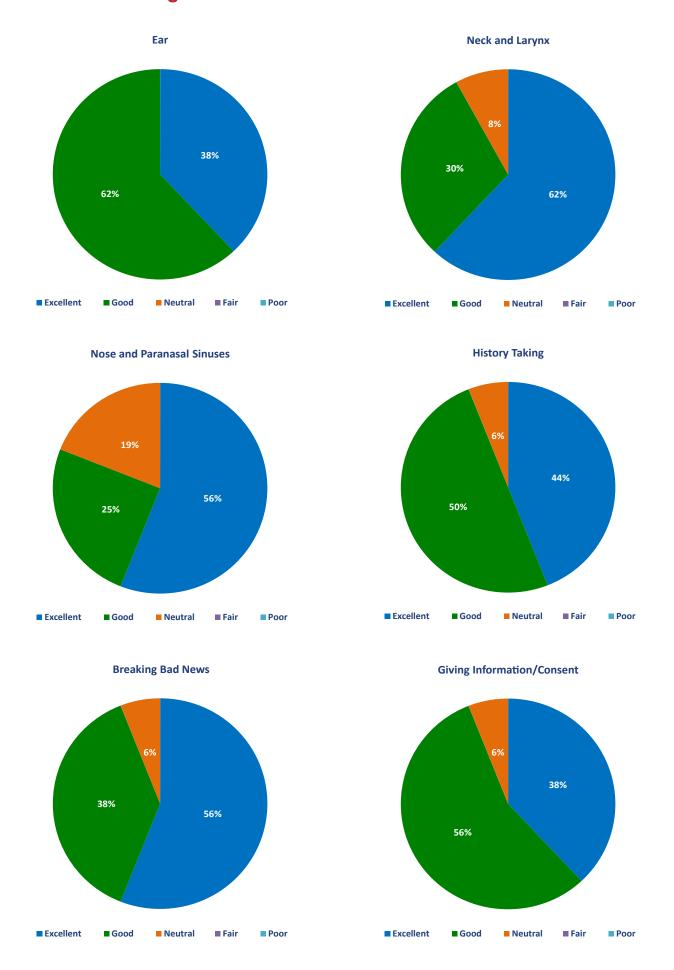


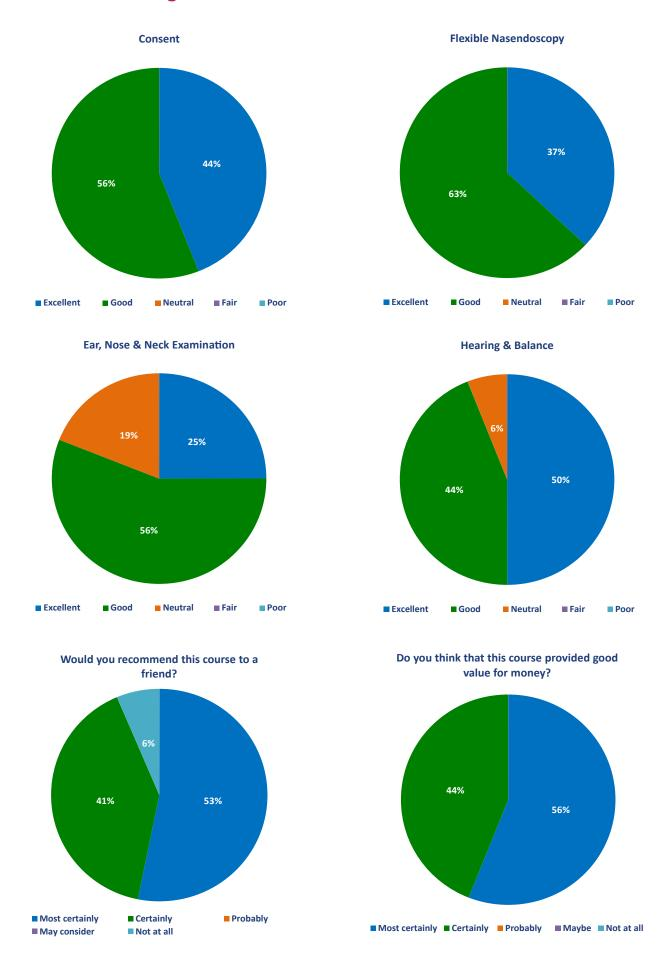
Do you feel that the course has given you more confidence to approach the exam?



Cranial Nerves and Base of Skull







Individual Comments

The contents of the course were good & relevant. The presentations were clear. Would be recommending it to others preparing for the exam.

NJ

Southampton General Hospital, Southampton

Excellent course. Great faculty who were very approachable and friendly. Toby Moorhouse = legend. David Smith = legend. Thank you.

TP

Salisbury District Hospital, Salisbury

Good organization. Good time keeping for a busy, intensive day. Lots of topics covered in short space of time! Pictures in lectures were excellent.

EM

Broomfield Hospital, Chelmsford

The course was excellent and provided good value for money. I will definitely recommend it to my friends.

VA

Luton & Dunstable Hospital, Luton

Good course and faculty. High quality and relevant presentations. The topics covered were appropriate for exam preparation.

AO

Queen Elizabeth Medical Centre, Birmingham

High standard of faculty. Relevant for exam preparation. Content of the course was excellent. Thank you.

ME

Aberdeen Royal Infirmary, Aberdeen

Good, exam focused course.

AM

Aberdeen Royal Infirmary, Aberdeen

Where the gaps in my knowledge were. The course was well organised and the tutors were approachable and knowledgeable.

EM

Salisbury District Hospital, Salisbury

Very well organised course. The mock OSCE was very informative and useful.

RK

Royal Manchester Children's Hospital, Manchester

Individual Comments

Within one day session of 10 hours, it's the best possible course.

JK

King Saud Medical City, Saudi Arabia

Was pitched at the appropriate level for exam. Can't thank you enough.

AG

Ulster Hospital, Dundonald

Good course. Well planned out. Good to have OSCE at the end.

JL

Birmingham Heartlands Hospital, Birmingham

This was a very useful course, an eye opener and aptly held a few days before the exam. The faculty managed to cater for those sitting for the upcoming exams and also those who have just started preparation. They gave an excellent insight into the exam and were very encouraging to everyone.

GC

Sundaram Medical Foundation

I like that, although it was a long day, it was all delivered in one day eliminating the need for 2 nights hotel stay which is great as exams can get really expensive.

JG

University Hospital Aintree, Liverpool



Doctors Academy is a UK-based International Non-Profit Organisation comprising of doctors, dentists and scientists that undertakes a diverse range of educational activities globally. The aim of the Academy is to disseminate information and exchange medical knowledge between professionals from diverse backgrounds working in a variety of healthcare settings. This is achieved by the provision of a number of attendance courses, publishing house, online resources and international events/ competitions.

Courses (a selection):

Undergraduate:

- Final Year Medicine and Surgical Revision Courses
- Training the Clinical Anatomy Trainer
- Clinical Anatomy as Applied to Trauma and Emergency Medicine
- Surgical Anatomy of Important Operative Procedures
- Future Surgeons: Key Skills (RCSEd delivered)
- Structured Introduction to Surgical Skills

Postgraduate:

- MRCS Part A
- MRCEM Part A
- MRCS Part B OSCE
- DOHNS: Intensive Revision & OSCE
- Intercollegiate Basic Surgical Skills (RCSEd delivered)
- MRCP PACES Part 2
- FRCS (General Surgery) Exit Exam
- Cadaveric Ultrasound-Guided Musculoskeletal Intervention Course
- Ultrasound-Assisted Botulinum Toxin Injection for Neuromuscular Disorders
- Live Advanced Laparoscopic Colorectal Course



Forthcoming key events:

- International Medical Summer School Manchester, 31st July to 4th August 2017
- International Academic and Research Conference Manchester, 5th August 2017
- World University Anatomy Challenge Manchester, 4th August 2017

Publications



publications.doctorsacademy.org

World Journal of Medical Education & Research

Peer-reviewed academic journal with ISSN.

No fee to view, read and download articles No subscription charges No submission fees No manuscript processing fee No publishing fee No cost to read, write or publish!

wjmer.co.uk

Online Revision Resources

DoctorExams consists of 1000s of questions with detailed explanations in MCQ, EMQ, SBA and SAQ formats. Questions are written by the Doctors Academy group of experienced clinicians and clinical academics, with mock exams and feedback on performance included to aid a candidate's focused revision of topics. Based on past exams, these questions are carefully crafted to suit the requirements of undergraduate students & postgraduate trainees undertaking relevant speciality exams.

Resources for:

- Medical Students

- General Surgery Exams

- Dental Students

- Plastic Surgery Exams

- International Entrance Exams

- DOHNS Exams

- MRCS Exams

www.doctorexams.co.uk

www.doctorsacademy.org