

DOHNS Part B (OSCE) / MRCS (ENT) Course

This intensive one-day course aimed to provide a focused revision for the DOHNS Clinical (OSCE) exam. It was intended for both Surgical and General Practice trainees who have a specialist interest in ENT

The course covered clinical topics that regularly feature in the exam. This included the gross and microscopic anatomy of key areas, the identification of common ENT pathology (including video and radiological analysis), the interpretation of specialist investigations, and the familiarisation with surgical and emergency equipment. There was a strong emphasis on the clinical application of this knowledge and the practical skills required for the exam. Delegates were also given the opportunity to perfect their examination skills and to improve their communication skills through focused history taking and consenting.

The course concluded with a mock OSCE examination. This provided the delegates with the opportunity to put into practice the skills they had acquired in front of real examiners and under real exam conditions.

Course Information

Course date: 26th May 2018

Venue: School of Biosciences,

Cardiff University

Attendance: 28 Delegates

Aimed at: Delegates looking to take

the DOHNS Clinical/OSCE

exam.

Course fee: £235.00







Course Programme

0800 – 0820	Welcome & introduction to format of the course; venue: E1.02 Mr D Yap & Mr S Enoch
0820 - 0940	Session A: Group lectures (2x40mins, combined);
	 Ear – Mr D Yap Nose, Paranasal Sinuses & Oral Cavity – Mr R Jones
0940 – 1100	Session B: Group lectures/workshops (4x20mins, combined)
0940 – 1100	Session B: Group lectures/workshops (4x20mins, combined) • Skull Base Anatomy – Prof S Enoch • Cranial Nerves and Vestibular Assessment – Prof S Enoch

1100 – 1115	Coffee & Refreshments
1115 – 1315	Session C: Communication skills (2x60 mins, parallel)
	 History taking Breaking bad news Information giving Consent

Mr D Yap / Mr R Jones / Mr J Howard / Dr T Kossakowski

Session consists formal teaching followed by an open workshop involving scenarios accompanied by facilitators and formal feedback

1315 – 1345	Lunch Break
1345 – 1400	Additional Lecture:- "How to pass the OSCE first time" - Mr D Yap
1400 – 1520	Session D: Group demonstrations (2x40 mins, parallel)
	 Ear Examination – Mr D Yap / Mr R Jones Neck Examination & FNE – Mr D Yap / Mr R Jones
1520 – 1605	Session E: Group lecture (45 mins, combined)
	Hearing and balance analysis – Mr D Yap

Course Programme

1605 – 1620	Coffee & Refreshments
-------------	-----------------------

1620 - 1830

VIVA AND OSCE

Co-ordinators: Prof S Enoch/Ms R Williams

There will be viva and OSCE stations, with additional rest stations, run under exam conditions. Some stations are manned and some are unmanned, these will run in conjunction as in the exam. Every candidate will go through all stations. Each viva and OSCE station will be for six minutes.

Examiners:

Mr D Yap / Mr R Jones / Mr J Howard / Dr T Kossakowski

1845 Summary and General Feedback

1900 End of Course

Faculty List

Mr Darren Yap, MBChB, MRCS (ENT)

Course Convenor Specialist Registrar in Otorhinolaryngology Oxford Deanery

Mr James Howard, MRCS (ENT)

Specialist Registrar in Otorhinolaryngology All Wales Deanery

Mr Rhodri Jones, MBBCh, MRCS (ENT)

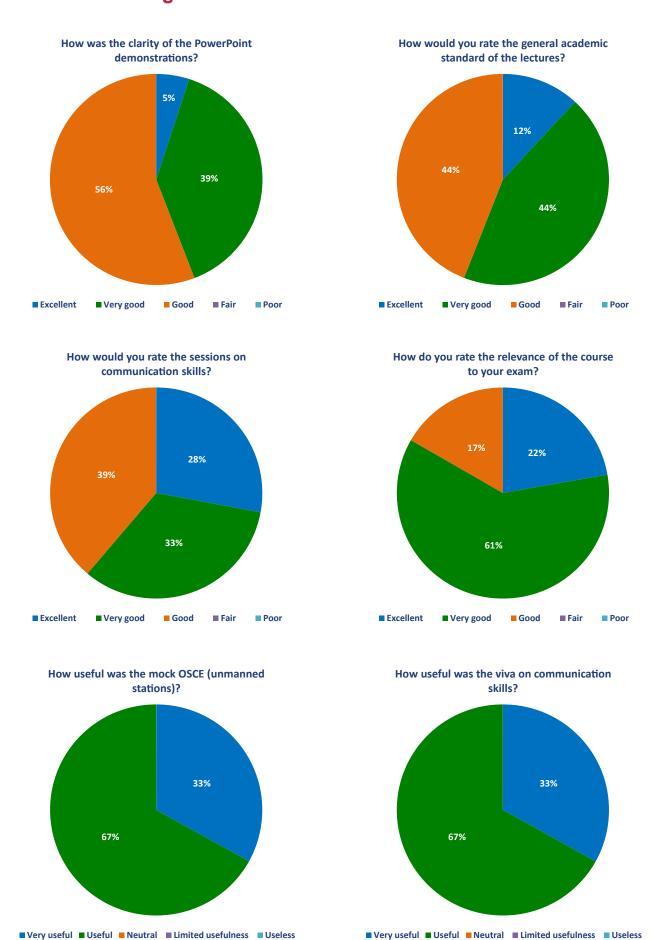
Specialist Registrar in Otorhinolaryngology All Wales Deanery

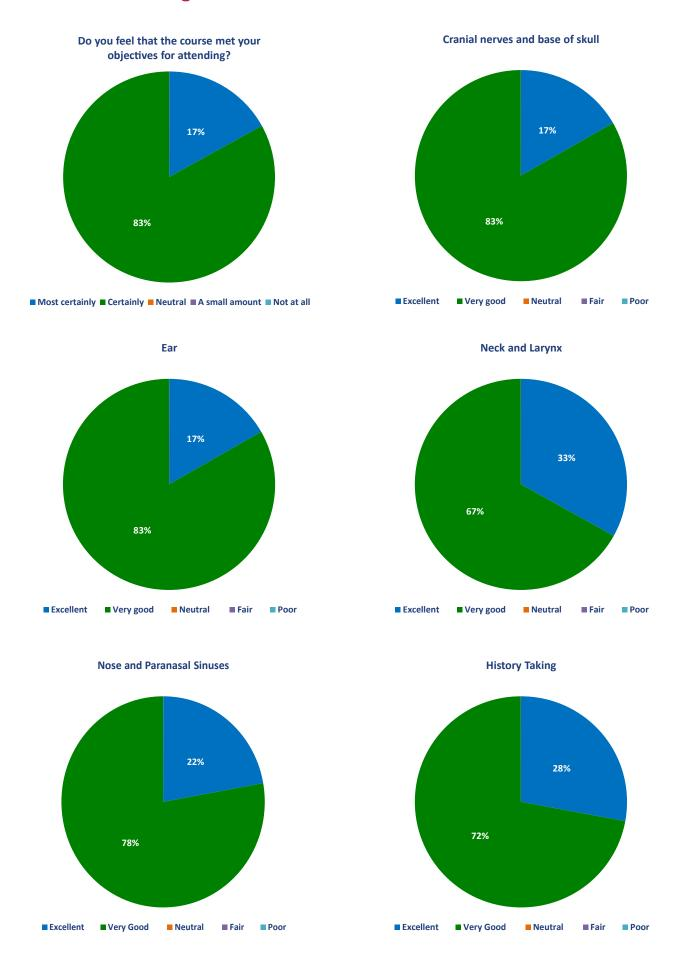
Dr Tadeo Suchy Kossakowski

Specialist Doctor in Otorhinolaryngology Carmarthenshire Hospital, West Wales

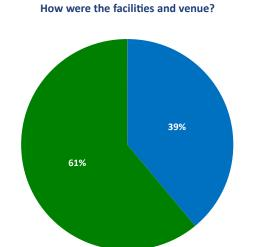
Professor Stuart Enoch, MBBS, MRCSEd, MRCS (Eng), PGCert (Med Sci), PhD

Consultant in Surgical Studies Doctors Academy

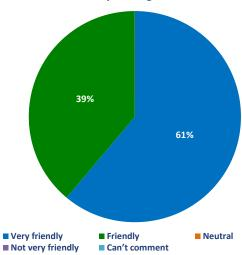












Would you recommend this course to a

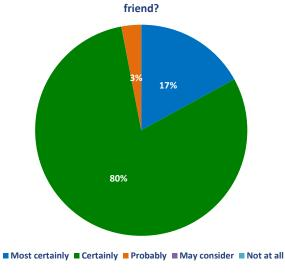
■ Neutral

■ Fair

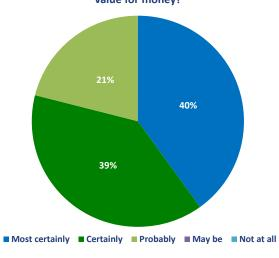
■ Poor

■ Good

■ Excellent



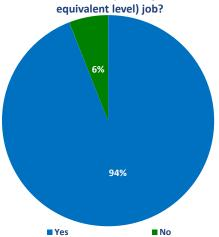
Do you think that this course provided good value for money?



How were the refreshments and lunch?



Would you be interested in becoming a trainee faculty after you have passed your exam and secured your Registrar (or



Individual Comments

Good.

Good.

It was actually the individual bits of advice I found most he	اڊ)pful.
---	----------

AN Pinderfields General Hospital, Wakefield AA Shalamar Medical And Dental College And Hospital Lahore **ES** Royal Sussex County Hospital, Brighton The course was accurately structured to cover important topics. It was well scheduled and time fixed for each session was appropriate. It was a very good learning experience. I am very impressed with the attitude of the teachers which was very encouraging. I have recommended this course to all those who plan to appear for the coming exam. SK Deen Dayal Upadhyay Hospital, New Delhi Useful es[ecially for first timers like myself. ΑE Ministry Of Health, Jordan Good overall. AA

Ministry Of Health, Jordan

The communication group sessions were the most useful part of the day. Great organisation of the day, the registrar was the most helpful and detailed in his explanations with relevance to our exam; rather than just teaching based on their own clinical knowledge and practice.

SL

Leicester Royal Infirmary Hospital

Good - keep up the good work.

TP

University Hospital Southampton NHS, United Kingdom, Europe



Doctors Academy is a UK-based International Non-Profit Organisation comprising of doctors, dentists and scientists that undertakes a diverse range of educational activities globally. The aim of the Academy is to disseminate information and exchange medical knowledge between professionals from diverse backgrounds working in a variety of healthcare settings. This is achieved by the provision of a number of attendance courses, publishing house, online resources and international events/ competitions.

Courses (a selection):

Undergraduate:

- Final Year Medicine and Surgical Revision Courses
- Training the Clinical Anatomy Trainer
- Clinical Anatomy as Applied to Trauma and Emergency Medicine
- Surgical Anatomy of Important Operative Procedures
- Future Surgeons: Key Skills (RCSEd delivered)
- Structured Introduction to Surgical Skills

Postgraduate:

- MRCS Part A
- MRCEM Part A
- MRCS Part B OSCE
- DOHNS: Intensive Revision & OSCE
- Intercollegiate Basic Surgical Skills (RCSEd delivered)
- MRCP PACES Part 2
- FRCS (General Surgery) Exit Exam
- Cadaveric Ultrasound-Guided Musculoskeletal Intervention Course
- Ultrasound-Assisted Botulinum Toxin Injection for Neuromuscular Disorders
- Live Advanced Laparoscopic Colorectal Course



Forthcoming key events:

- International Medical Summer School Manchester, 6th to 10th August 2018
- International Academic and Research Conference Manchester, 11th August 2018
- World University Anatomy Challenge Manchester, 9th and 10th August 2018

Publications



publications.doctorsacademy.org

World Journal of Medical Education & Research

Peer-reviewed academic journal with ISSN.

No fee to view, read and download articles No subscription charges No submission fees No manuscript processing fee No publishing fee No cost to read, write or publish!

wjmer.co.uk

Online Revision Resources

DoctorExams consists of 1000s of questions with detailed explanations in MCQ, EMQ, SBA and SAQ formats. Questions are written by the Doctors Academy group of experienced clinicians and clinical academics, with mock exams and feedback on performance included to aid a candidate's focused revision of topics. Based on past exams, these questions are carefully crafted to suit the requirements of undergraduate students & postgraduate trainees undertaking relevant speciality exams.

Resources for:

- Medical Students

- General Surgery Exams

- Dental Students

- Plastic Surgery Exams

- International Entrance Exams

- DOHNS Exams

- MRCS Exams

www.doctorexams.co.uk

www.doctorsacademy.org