

Cardiff DOHNS Course: Intensive Revision for DOHNS OSCE / MRCS (ENT)

This intensive one-day course aimed to provide a focused revision for the DOHNS Clinical/OSCE exam and was aimed at trainees with a specialist interest in ENT surgery and qualified ENT surgeons.

The contents included clinical topics that regularly feature in the exam, encompassing:

- o Gross and microscopic anatomy of key areas.
- o Identification and management of common ENT pathologies.
- o Video and radiological analysis of important conditions.
- o Interpretation of specialist investigations.
- Run-through of numerous communication skills scenarios including focused history taking and consenting.
- o Familiarization with surgical and emergency equipment.
- Practicing pertinent clinical skills required for the exam.
- o Strong emphasis on the clinical application of knowledge and perfecting the examination skills.

The course concluded with a mock OSCE examination, which provided the opportunity for individuals to put into practice the skills they had acquired in front of real examiners under real exam conditions.

Course Information

Course Date: 1st June 2019

Venue: School of Biosciences,

Cardiff University

Attendance: 32 Delegates

Aimed at: Delegates looking to take

the DOHNS Clinical/OSCE

exam.

Course Fee: £235.00







Course Programme

0800 - 0820	Registration
	Welcome and Introduction to the Format of the Course
0820 - 0920	Session A: Group Lectures (2x30 minutes, combined)
	• Ear
	Nose, Paranasal Sinuses and Oral Cavity
0930 – 1040	Session B: Group Lectures (2x35 minutes, combined)
	Skull Base Anatomy
	 Hearing and Balance Analysis

1040 – 1055	Break for Refreshments
1055 – 1255	Session C: Communication Skills (4x30 minutes, parallel)
	History Taking
	Breaking Bad News
	Information Giving
	Consent

Session consists of formal teaching followed by an open workshop involving scenarios accompanied by facilitators and formal feedback.

1255 – 1330	Lunch Break	

1330 - 1620

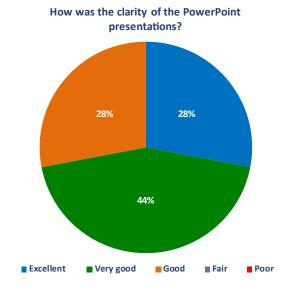
VIVA AND OSCE

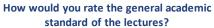
There will be viva and OSCE stations, with additional rest stations, run under exam conditions. Some stations are manned and some are unmanned; these will run in conjunction as in the exam. Every candidate will go through all stations. Each viva and OSCE station will be for six minutes.

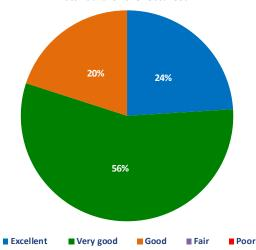
1620 – 1640	Break for Refreshments
1650 – 1750	Session D: Group Demonstrations (combined)
	 Neck Examination and Flexible Nasoendoscopy Ear Examination Vestibular Assessment Cranial Nerve Examination

Course Programme

1750 – 1845	Session E: Group Lecture (combined)
	 Larynx, Neck and Thyroid Gland
	 How to Pass the OSCE
1845	Summary and General Feedback
1850	End of Course



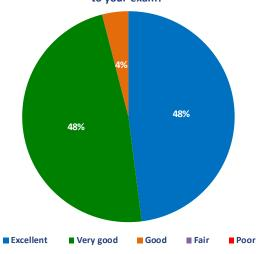




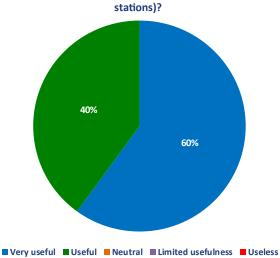
How would you rate the sessions on communication skills?



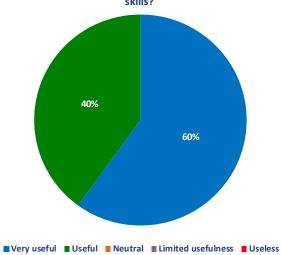
How do you rate the relevance of the course to your exam?

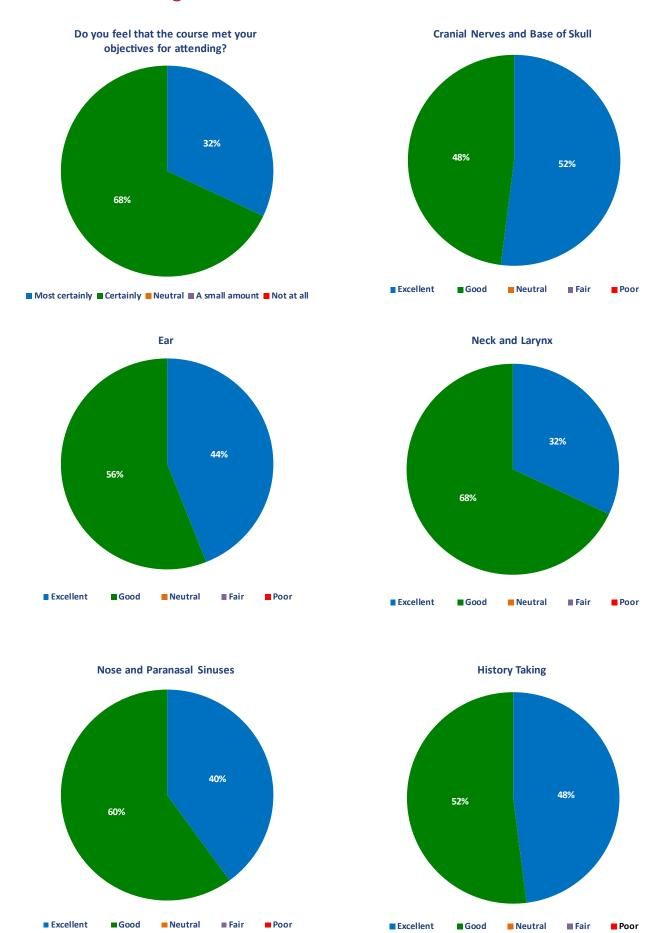


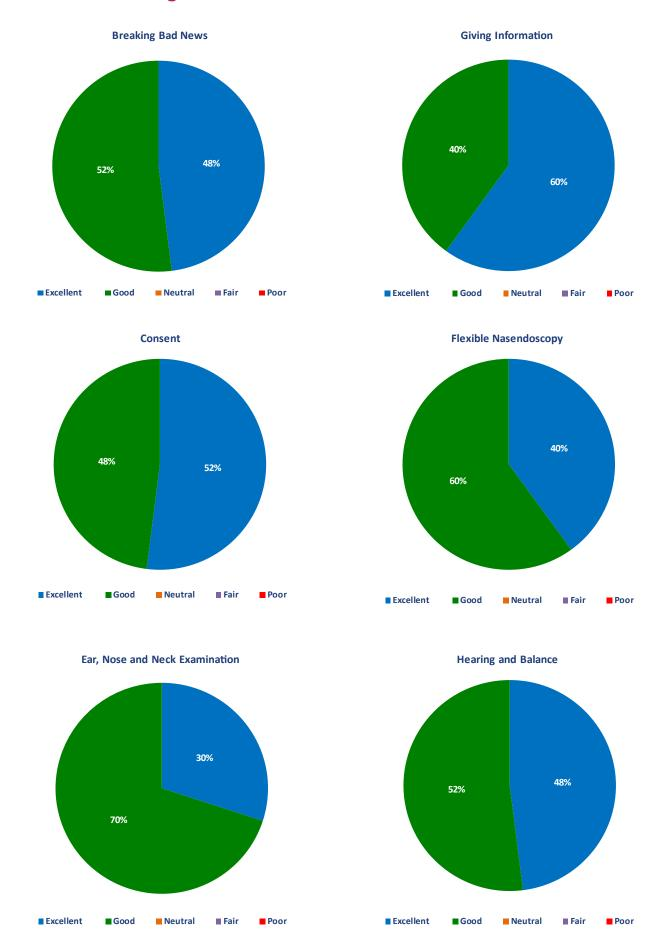
How useful was the mock OSCE (unmanned

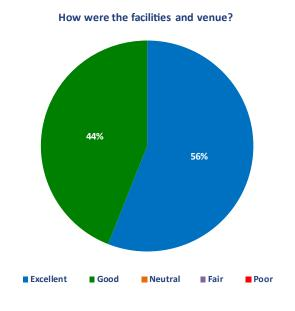


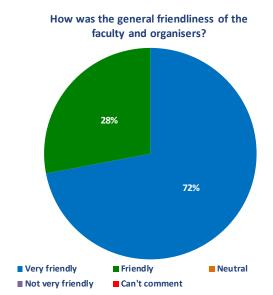
How useful was the viva on communication skills?

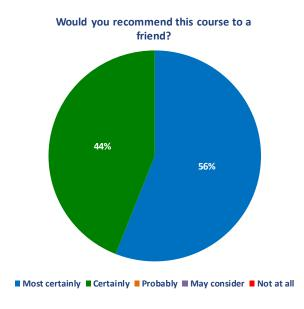


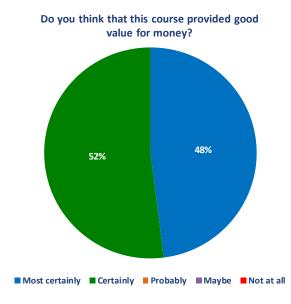


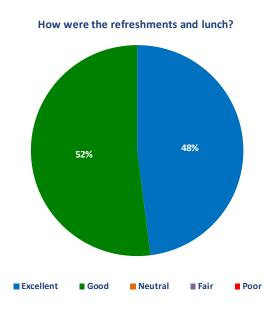


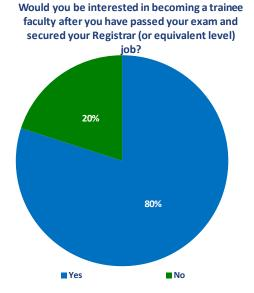












Individual Comments



Individual Comments

It was a really good programme to cement what we've learned. It was good for revision purposes.

RA Apollo Hospitals

The faculty were very professional and friendly.

AB Yatharth Super Speciality Hospital, Noida, India



Doctors Academy is a UK-based International Non-Profit Organisation comprising of doctors, dentists and scientists that undertakes a diverse range of educational activities globally. The aim of the Academy is to disseminate information and exchange medical knowledge between professionals from diverse backgrounds working in a variety of healthcare settings. This is achieved by the provision of a number of attendance courses, publishing house, online resources and international events / competitions.

Courses (a selection):

Undergraduate:

- Final Year Medicine and Surgical Revision Courses
- Training the Clinical Anatomy Trainer
- Clinical Anatomy as Applied to Trauma and Emergency Medicine
- Surgical Anatomy of Important Operative Procedures
- Future Surgeons: Key Skills (RCSEd delivered)
- Structured Introduction to Surgical Skills

Postgraduate:

- MRCS Part A
- MRCEM Part A
- MRCS Part B OSCE
- DOHNS: Intensive Revision & OSCE
- Intercollegiate Basic Surgical Skills (RCSEd delivered)
- MRCP PACES Part 2
- FRCS (General Surgery) Exit Exam
- Cadaveric Ultrasound-Guided Musculoskeletal Intervention Course
- Ultrasound-Assisted Botulinum Toxin Injection for Neuromuscular Disorders
- Live Advanced Laparoscopic Colorectal Course



Forthcoming key events:

- International Medical Summer School
- International Academic and Research Conference
- World University Anatomy Challenge

Publications



publications.doctorsacademy.org

World Journal of Medical Education & Research

Peer-reviewed academic journal with ISSN.

No fee to view, read and download articles No subscription charges No submission fees No manuscript processing fee No publishing fee No cost to read, write or publish!

wjmer.co.uk

Online Revision Resources

DoctorExams consists of 1000s of questions with detailed explanations in MCQ, EMQ, SBA and SAQ formats. Questions are written by the Doctors Academy group of experienced clinicians and clinical academics, with mock exams and feedback on performance included to aid a candidate's focused revision of topics. Based on past exams, these questions are carefully crafted to suit the requirements of undergraduate students & postgraduate trainees undertaking relevant speciality exams.

Resources for:

- Medical Students

- General Surgery Exams

- Dental Students

- Plastic Surgery Exams

- International Entrance Exams

- DOHNS Exams

- MRCS Exams

www.doctorexams.co.uk

www.doctorsacademy.org