

Diploma in Otolaryngology Head & Neck Surgery (DOHNS): Intensive Revision Course & OSCE

This intensive one-day course aimed to provide a focused revision for the DOHNS Clinical (OSCE) exam. It was intended for both Surgical and General Practice trainees who have a specialist interest in ENT

The course covered clinical topics that regularly feature in the exam. This included the gross and microscopic anatomy of key areas, the identification of common ENT pathology (including video and radiological analysis), the interpretation of specialist investigations, and the familiarisation with surgical and emergency equipment. There was a strong emphasis on the clinical application of this knowledge and the practical skills required for the exam. Delegates were also given the opportunity to perfect their examination skills and to improve their communication skills through focused history taking and consenting.

The course concluded with a mock OSCE examination. This provided the delegates with the opportunity to put into practice the skills they had acquired in front of real examiners and under real exam conditions.

Course Information

Course date: 15th October 2016

Venue: Department of Anatomy,

School of Biosciences,

Park Place, Cardiff University,

Wales, UK

Attendance: 26 Delegates

Aimed at: Delegates looking to take

the DOHNS Clinical/OSCE

exam.

Course fee: £235.00







Course Programme

0800 - 0820	Welcome & Introduction to the Course; venue: E1.02
0820 - 1100	Session A: Group Lectures; venue: E1.03 (2x40mins, combined sessions);
	Ear Nose, Paranasal Sinuses and Oral Cavity
	Session B: Group Demonstrations; venue: E1.02 & E1.03 (2x40 mins, parallel sessions)
	Ear Examination Neck Examination & FNE

1100 - 1115	Coffee & Refreshments
1115 - 1315	Session C: Communication Skills; venue: E1.02 & E1.03 (4x30 mins, parallel sessions)
	 History taking Breaking bad news Information giving Consent

Session consists formal teaching followed by an open workshop involving scenarios accompanied by facilitators and formal feedback

1315 - 1400 (During lunch break):

- Equipment Familiarisation
- Lecture: 'How to pass the OSCE first time' K Stewart

1400 - 1520 Session D: Group Demonstrations; venue: Dissection Room (4x20mins, parallel sessions)

- 1a. Skull Base Anatomy (Dry Bones)
- 1b. Cranial Nerves and Vestibular Assessment
- 2a. Neck Anatomy (Prosection)
- 2b. Larynx, Neck and Thyroid Gland (lecture)

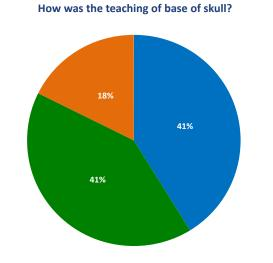
Course Programme

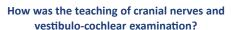
Topographical and surface anatomy will also be demonstrated. Appropriate radiographs and other imaging, as well as pathological slides, will be used as aids.

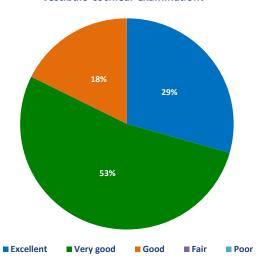
1520 - 1605 Session E: Group Lecture; venue: E1.03 (45 mins)

• Hearing and Balance Analysis

1605 - 1620	Coffee & Refreshments
1620 – 1830	VIVA AND OSCE
1830	Summary and General Feedback
1830	End of Course!





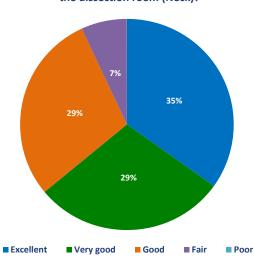


How was the teaching using prosection in the dissection room (Neck)?

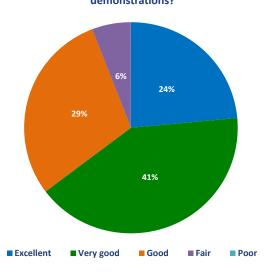
■ Poor

■ Very good

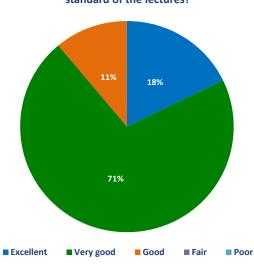
■ Excellent



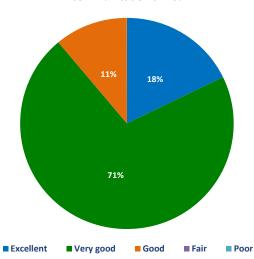
How was the clarity of the PowerPoint demonstrations?



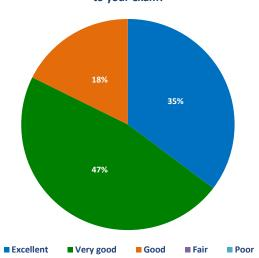
How would you rate the general academic standard of the lectures?



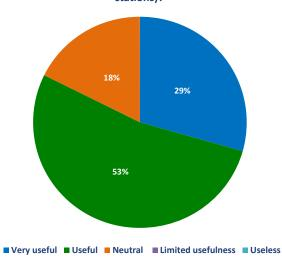
How would you rate the sessions on communication skills?



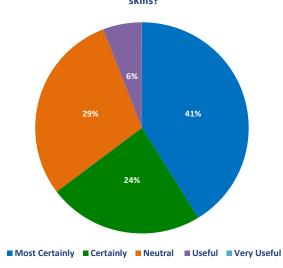




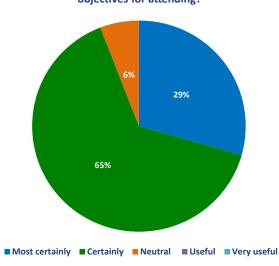
How useful was the mock OSCE (unmanned stations)?



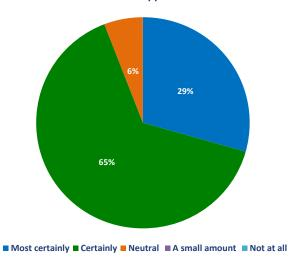
How useful was the viva on communication skills?



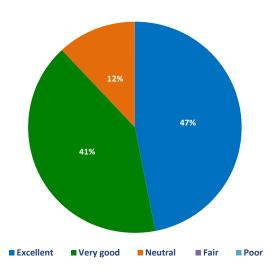
Do you feel that the course met your objectives for attending?

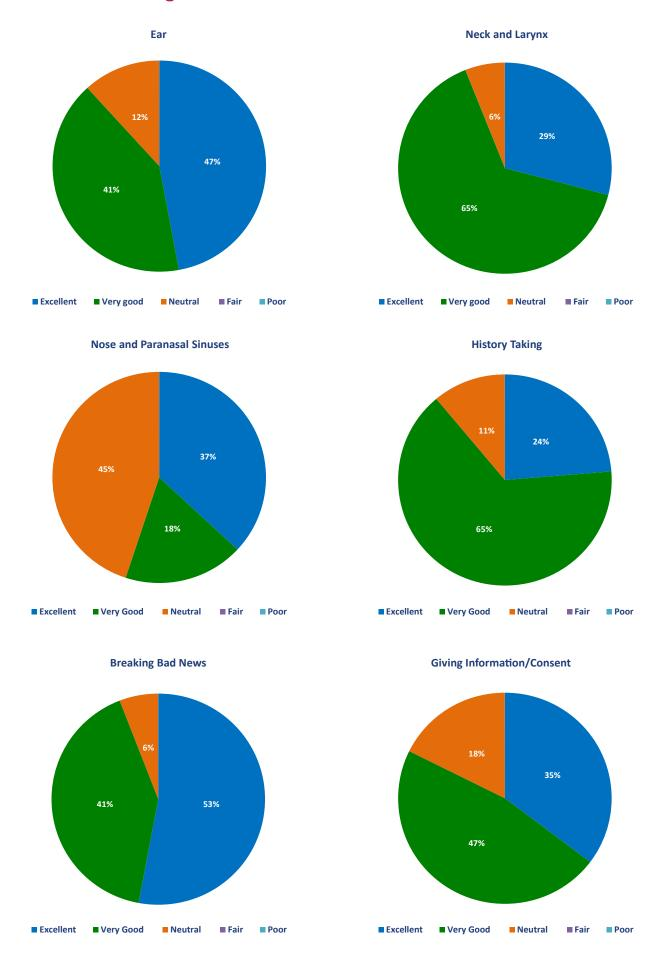


Do you feel that the course has given you more confidence to approach the exam?



Cranial Nerves and Base of Skull







Individual Comments

Excellent organization. The faculty were genuine	ly interested in teaching.
	RB Hamad Medical Corporation, Doha, Qatar
Very good - highly recommend.	
	MR Charing Cross Hospital, London
Good.	
	ВК

The breadth of topics which were covered was good. The anatomy station was very good, especially base of skull.

AC Manchester Royal Infirmary, Manchester

The course was very good.

MK
El Sahel Teaching Hospital

Atlas Polyclinic

Really great course. Packed a lot in. Good for revision purposes. Good to practice via mock.

KE

Blackpool Victoria Hospital, Blackpool

Well organised and accommodated requests very well.

JD

Russells Hall Hospital, Dudley

Very useful and well organised. Teaching on the whole excellent by faculty, many of whom had sat DOHNS fairly recently. The sessions on clinical examination were excellent and prepared me well for the exam, as did the communication sessions - good to know what is expected and level of detail etc.

JC

Warwick Hospital, Warwick

Thank you for the kind efforts.

ZJ

Hamad Medical Corporation

Individual Comments

Organisation was good. Happy that someone was waiting outside for the candidates.
NJ Great Western Hospital, Swindon
Valuable.
TS Ear, Nose, Throat, Head and Neck Specialist Hospital, Yangon
Really well organized.
SC Cumberland Infirmary, Carlislo
Very good.
IN Sheffield Children's Hospital, Sheffield



Doctors Academy is an international non-profit organisation which comprises of doctors, dentists and scientists. The aim of the Academy is to disseminate information and facilitate the exchange of medical knowledge between professionals from diverse backgrounds who work in various healthcare settings. In order to achieve this, a diverse range of educational activities are undertaken globally which are further complemented by our publishing house, online resources, and international events and competitions.

Courses (a selection):

Undergraduate:

- Final Year Medicine and Surgical Revision Courses
- Training the Clinical Anatomy Trainer
- Clinical Anatomy as Applied to Trauma and Emergency Medicine
- Surgical Anatomy of Important Operative Procedures
- Future Surgeons: Key Skills (RCSEd delivered)
- Structured Introduction to Surgical Skills

Postgraduate:

- MRCS Part A and Part B OSCE
- MRCEM Part A
- DOHNS OSCE
- Intercollegiate Basic Surgical Skills (RCSEd delivered)
- MRCP PACES
- FRCS (General Surgery) Exit Exam
- Cadaveric Ultrasound-Guided Musculoskeletal Intervention Course
- Ultrasound-Assisted Botulinum Toxin Injection for Neuromuscular Disorders
- Live Advanced Laparoscopic Colorectal Course
- Infant Hip Ultrasound Course for Developmental Dysplasia of the Hip



Forthcoming Key Events:

- International Medical Summer School Manchester, 31st July to 4th August 2017
- International Academic Research Conference Manchester, 5th August 2017
- World University Anatomy Challenge Manchester, 4th August 2017

Publications



publications.doctorsacademy.org

World Journal of Medical Education & Research

Peer-reviewed academic journal with ISSN.

No fee to view, read and download articles No subscription charges No submission fees No manuscript processing fee No publishing fee No cost to read, write or publish!

wjmer.co.uk

Online Revision Resources

DoctorExams consists of thousands of questions with detailed explanations in MCQ, EMQ, SBA and SAQ formats. The questions have been written by the Doctors Academy group of experienced clinicians and clinical academics, with mock exams and feedback on performance included to aid a candidate's focused revision of the given topics. Based on past exams, these questions have been carefully designed to meet the needs of undergraduate students and postgraduate trainees undertaking relevant speciality exams.

Resources for:

- Medical Students

- General Surgery Exams

- Dental Students

- Plastic Surgery Exams

- International Entrance Exams

- DOHNS Exam

- MRCS Exams

doctorexams.co.uk

www.doctorsacademy.org