

Cardiff DOHNS Course: Intensive Revision for DOHNS OSCE / MRCS (ENT)

This intensive one-day course aimed to provide a focused revision for the DOHNS Clinical/OSCE exam and was aimed at trainees with a specialist interest in ENT surgery and qualified ENT surgeons.

The contents included clinical topics that regularly feature in the exam, encompassing:

- o Gross and microscopic anatomy of key areas.
- o Identification and management of common ENT pathologies.
- o Video and radiological analysis of important conditions.
- o Interpretation of specialist investigations.
- Run-through of numerous communication skills scenarios including focused history taking and consenting.
- o Familiarization with surgical and emergency equipment.
- Practicing pertinent clinical skills required for the exam.
- o Strong emphasis on the clinical application of knowledge and perfecting the examination skills.

The course concluded with a mock OSCE examination, which provided the opportunity for individuals to put into practice the skills they had acquired in front of real examiners under real exam conditions.

Course Information

Course Date: 19th October 2019

Venue: School of Biosciences,

Cardiff University

Attendance: 9 Delegates

Aimed at: Delegates looking to take

the DOHNS Clinical/OSCE

exam.

Course Fee: £235.00







Course Programme

0810 - 0820	Registration
	Welcome and Introduction to the Format of the Course
	Mr D. Yap and Professor S. Enoch
0820 - 0930	Session A: Group Demonstrations – Mr D. Yap
	 Neck Examination and Flexible Nasoendoscopy
	Ear Examination
	Vestibular Assessment
	Cranial Nerve Examination
0930 - 1030	Session B: Group Lectures (2x30mins; combined)
	• Ear – Mr R. Jones
	Nose, Paranasal Sinuses and Oral Cavity – Mr R. Jones

1030 – 1050	Break for Refreshments
1050 – 1250	Specian C: Communication Skills (Av20 mine: parallol)
1050 - 1250	Session C: Communication Skills (4x30 mins; parallel)
	History Taking
	Breaking Bad News
	Information Giving
	Consent

Ms E. Mathew / Mr R. Jones / Mr D. Yap / Ms E. Crossley / Ms N. Keates / Ms M. Barron

Session consists of formal teaching, followed by an open workshop involving scenarios, accompanied by facilitators and formal feedback.

1250 – 1330 Lunch Break

Additional Lecture: "How To Pass The OSCE" - Mr D. Yap

Course Programme

1340 - 1700

Manned and Unmanned Mock OSCE

Co-ordinator: Ms R. Williams

There will be viva and OSCE stations, with additional rest stations, run under exam conditions. Some stations are manned and some are unmanned; these will run in conjunction as in the exam. Every candidate will go through all stations. Each viva and OSCE station will be for six minutes.

Examiners:

Ms E. Mathew / Mr R. Jones / Mr D. Yap / Ms E. Crossley / Ms N. Keates / Ms M. Barron

1700 – 1715	Break for Refreshments
1720 – 1830	Session D: Group Lectures (combined)
	Skull Base and Face Anatomy – Professor S. Enoch
	 Neck, Larynx and Thyroid Pathologies – Professor S. Enoch
1840 – 1920	Session E: Group Lecture (combined)
	Hearing and Balance Analysis – Mr D. Yap
1920	Summary and General Feedback
1930	End of Course

Faculty List

Mr Darren Yap, MRCS(ENT), DOHNS

Specialist Registrar in Otolaryngology

Wexham Park Hospital, Slough

Ms Eleanor Crossley, MBChB, BMedSc, MRCS

Honorary Research Fellow in Cochlear Implantation

Guy's and St Thomas' NHS Foundation Trust

Miss Elizabeth Mathew, MRCS(ENT)

Specialist Registrar in Otolaryngology

Royal Berkshire Hospital, Reading

Miss Natasha Keates, MRCS(ENT)

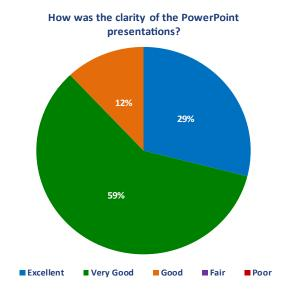
Specialist Registrar in Otolaryngology

Derriford Hospital, Plymouth

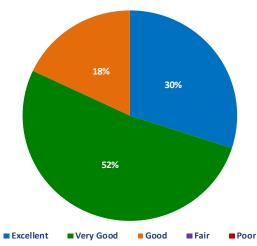
Mr Rhodri Jones, MRCS, DOHNS

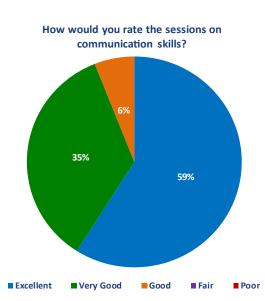
Specialist Registrar in Otolaryngology

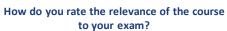
Cambridge University Hospitals NHS Foundation Trust

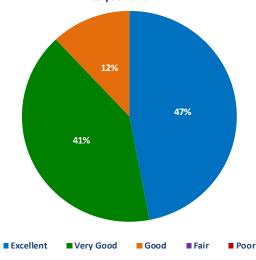


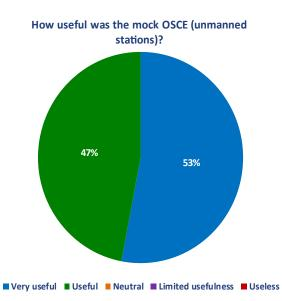


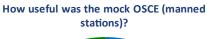


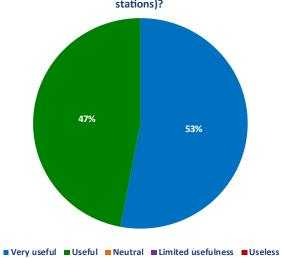


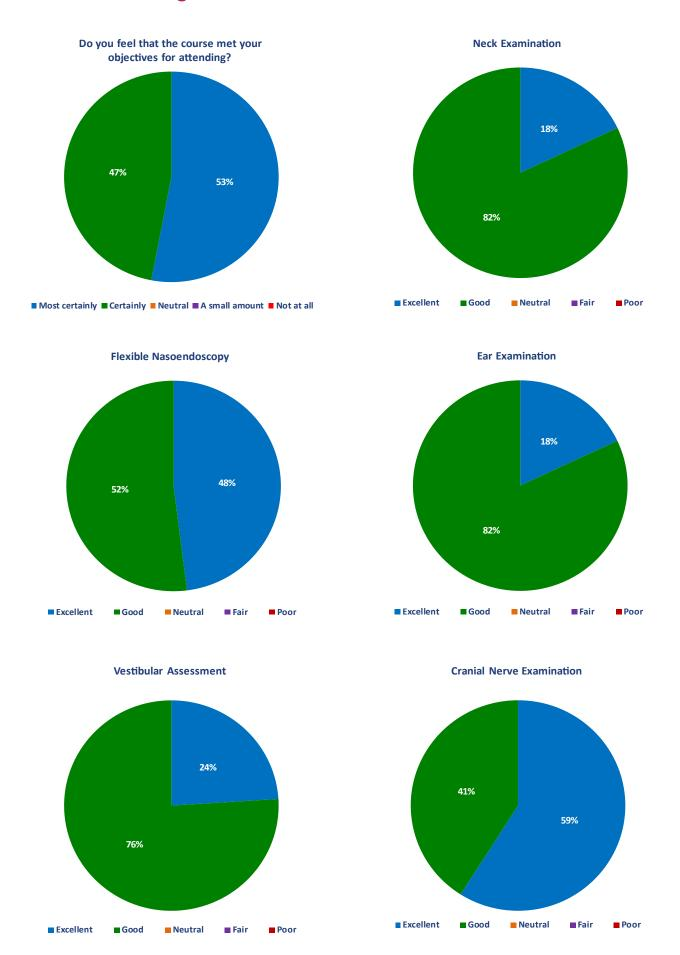


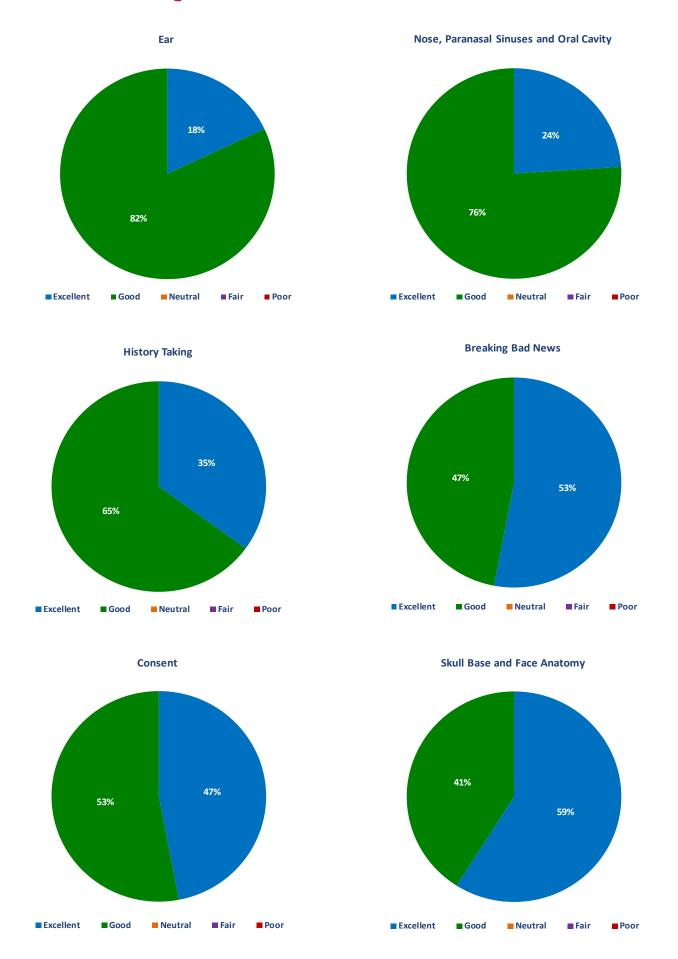


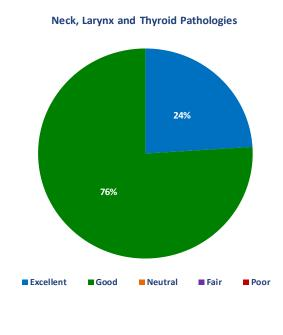


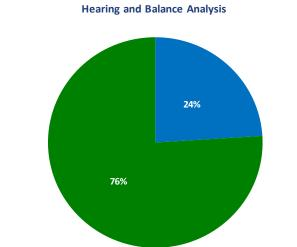












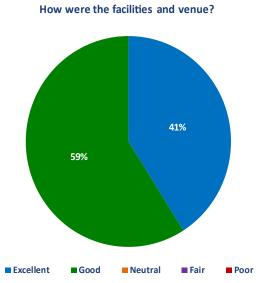
■ Neutral

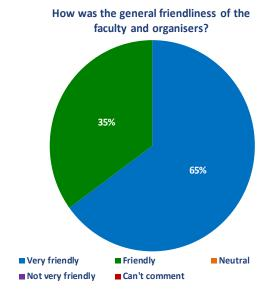
■ Poor

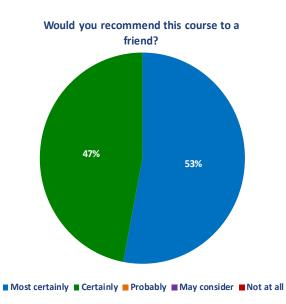
■ Fair

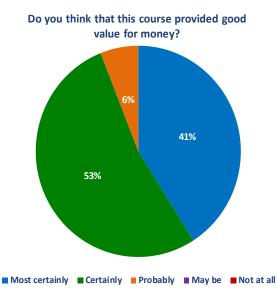
■ Excellent

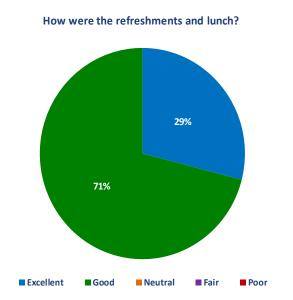
■ Good



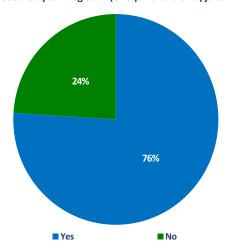




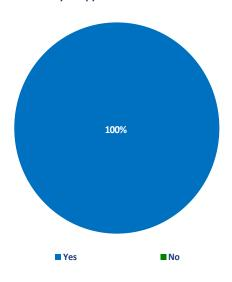




Would you be interested in becoming a trainee faculty after you have passed your exam and secured your Registrar (or equivalent level) job?



Have you appeared for the exam?



Individual Comments

I liked the information-sharing component of the communication skills session.
MI Hospital Melaka, Melaka, Malaysia
This was a very good course.
YI Morriston Hospital, Swansea, United Kingdom
Good.
DV Royal Preston Hospital, Preston, United Kingdom
It was really useful and very relevant. Thank you so much for giving us tips and a full run through before the big day.
CT Sandwell and West Birmingham Hospitals NHS Trust, United Kingdom
It was useful for the exam.
SP Royal Sussex County Hospital, Brighton, United Kingdom
The course provided a good chance to practice just before the exam. I also learnt useful tips.
JD Pinderfields General Hospital, Wakefield, United Kingdom
The course was definitely useful.
RV Neo ENT Clinic, Ghaziabad, India



Doctors Academy is a UK-based International Non-Profit Organisation comprising of doctors, dentists and scientists that undertakes a diverse range of educational activities globally. The aim of the Academy is to disseminate information and exchange medical knowledge between professionals from diverse backgrounds working in a variety of healthcare settings. This is achieved by the provision of a number of attendance courses, publishing house, online resources and international events / competitions.

Courses (a selection):

Undergraduate:

- Final Year Medicine and Surgical Revision Courses
- Training the Clinical Anatomy Trainer
- Clinical Anatomy as Applied to Trauma and Emergency Medicine
- Surgical Anatomy of Important Operative Procedures
- Future Surgeons: Key Skills (RCSEd delivered)
- Structured Introduction to Surgical Skills

Postgraduate:

- MRCS Part A
- MRCEM Part A
- MRCS Part B OSCE
- DOHNS: Intensive Revision & OSCE
- Intercollegiate Basic Surgical Skills (RCSEd delivered)
- MRCP PACES Part 2
- FRCS (General Surgery) Exit Exam
- Cadaveric Ultrasound-Guided Musculoskeletal Intervention Course
- Ultrasound-Assisted Botulinum Toxin Injection for Neuromuscular Disorders
- Live Advanced Laparoscopic Colorectal Course



Forthcoming key events:

- International Medical Summer School
- International Academic and Research Conference
- World University Anatomy Challenge

Publications



publications.doctorsacademy.org

World Journal of Medical Education & Research

Peer-reviewed academic journal with ISSN.

No fee to view, read and download articles No subscription charges No submission fees No manuscript processing fee No publishing fee No cost to read, write or publish!

wjmer.co.uk

Online Revision Resources

DoctorExams consists of 1000s of questions with detailed explanations in MCQ, EMQ, SBA and SAQ formats. Questions are written by the Doctors Academy group of experienced clinicians and clinical academics, with mock exams and feedback on performance included to aid a candidate's focused revision of topics. Based on past exams, these questions are carefully crafted to suit the requirements of undergraduate students & postgraduate trainees undertaking relevant speciality exams.

Resources for:

- Medical Students

- General Surgery Exams

- Dental Students

- Plastic Surgery Exams

- International Entrance Exams

- DOHNS Exams

- MRCS Exams

www.doctorexams.co.uk

www.doctorsacademy.org