

## Cardiff DOHNS Course: Intensive Revision for DOHNS OSCE / MRCS (ENT)

This intensive one-day course aimed to provide a focused revision for the DOHNS Clinical/OSCE exam and was aimed at trainees with a specialist interest in ENT surgery and qualified ENT surgeons.

The contents included clinical topics that regularly feature in the exam, encompassing:

- o Gross and microscopic anatomy of key areas.
- o Identification and management of common ENT pathologies.
- o Video and radiological analysis of important conditions.
- o Interpretation of specialist investigations.
- Run-through of numerous communication skills scenarios including focused history taking and consenting.
- o Familiarization with surgical and emergency equipment.
- o Practicing pertinent clinical skills required for the exam.
- o Strong emphasis on the clinical application of knowledge and perfecting the examination skills.

The course concluded with a mock OSCE examination, which provided the opportunity for individuals to put into practice the skills they had acquired in front of real examiners under real exam conditions.

#### **Course Information**

Course Date: 17th October 2020

Venue: College of Physicians and

Surgeons of Cardiff, Frazer Building, Cardiff Bay,

Cardiff

Attendance: 18 Delegates

Aimed at: Delegates looking to take

the DOHNS Clinical/OSCE

exam.

Course Fee: £235.00







# **Programme**

0800 - 0820	Registration
	Welcome and Introduction to Course
0820 – 0920	Session A: Group Demonstrations
	Neck Examination and Flexible Nasoendoscopy
	Ear Examination
	Vestibular Assessment
	Cranial Nerve Examination
0920 – 1020	Session B: Group Lectures (2x30 mins; combined)
	<ul> <li>Nose, Paranasal Sinuses and Oral Cavity</li> </ul>
	Skull Base Anatomy

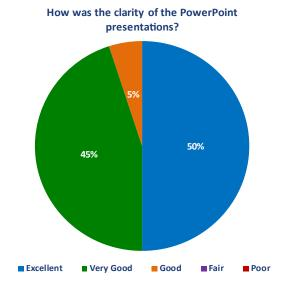
1020 – 1050	Refreshment Break
1050 – 1250	Session C: Communication Skills (4x30 mins; parallel)  • History Taking  • Breaking Bad News  • Information Giving  • Consent

1250 – 1330	Lunch
	Additional Lecture: "How To Pass The OSCE"
·	

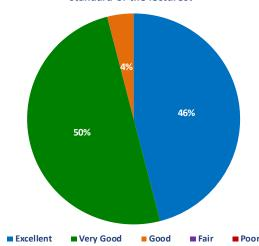
1330 – 1630 **VIVA AND OSCE** 

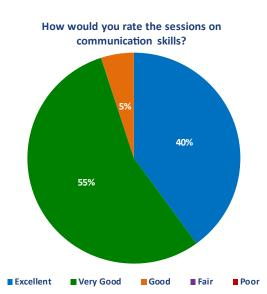
There will be viva and OSCE stations, with additional rest stations, run under exam conditions. Some stations are manned and some are unmanned; these will run in conjunction as in the exam. Every candidate will go through all stations. Each viva and OSCE station will be for six minutes.

1630 – 1700	Refreshment Break
1700 – 1800	Session D: Group Lectures (2x30 mins; combined)  • Ear  • Larynx, Neck and Thyroid Gland
1800 – 1830	Session E: Group Lecture (30 mins)  • Hearing and Balance Analysis
1830	Summary and End of Course

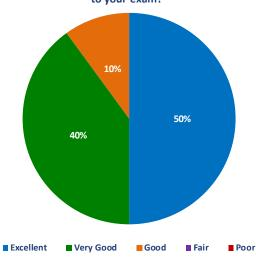


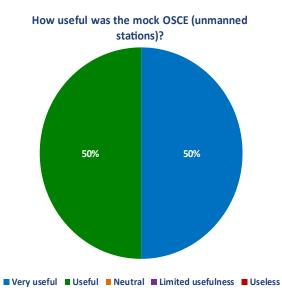


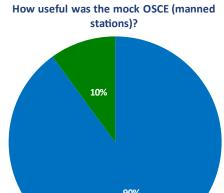


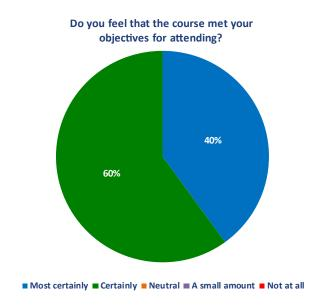


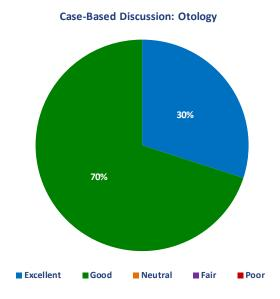


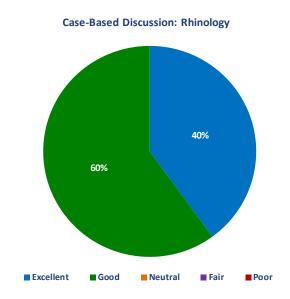


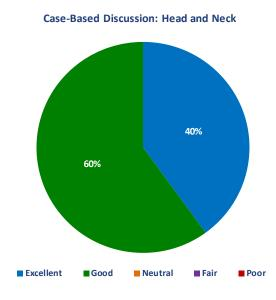


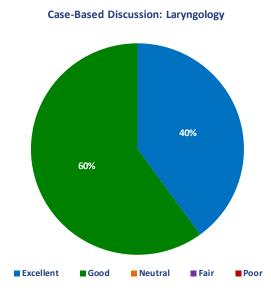


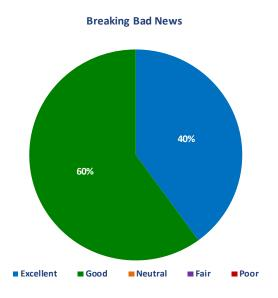


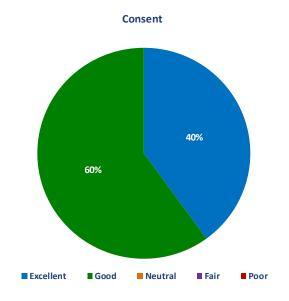




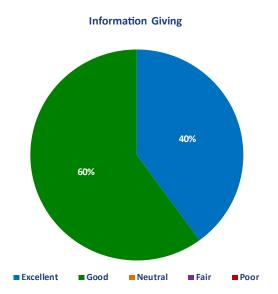


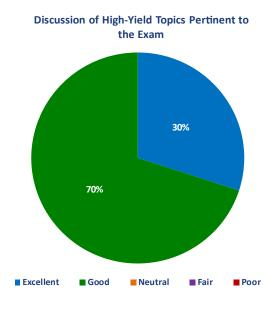


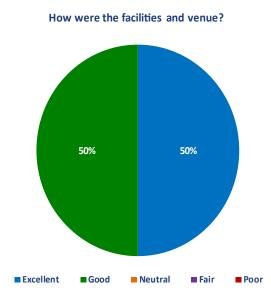


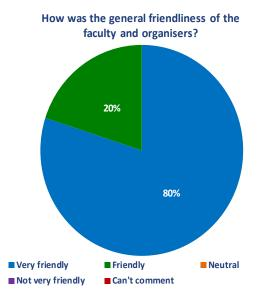


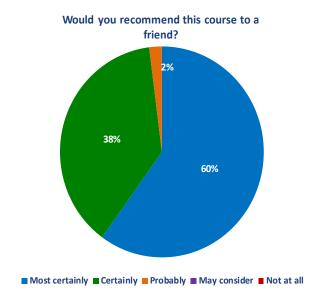


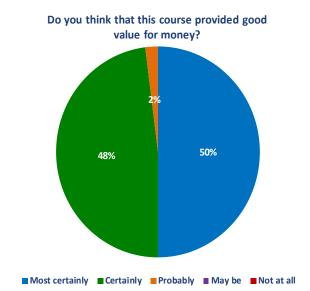


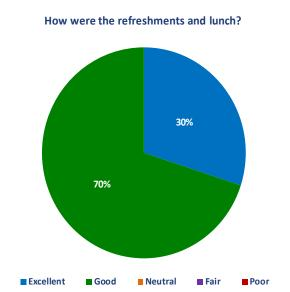


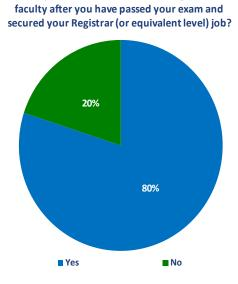












Would you be interested in becoming a trainee

# **Individual Comments**

Very good.

MK

Guy's and St Thomas' Hospital NHS Foundation Trust, UK

It was an excellent course.

SB

Morriston Hospital, Swansea, UK

Communication stations practice was very useful. Faculty was very approachable.

KL

Brighton and Sussex University Hospitals NHS Trust, UK

Very well organised and course covered all topics for the exam. Communication stations and mock exam extremely helpful.

HK

Liverpool Heart and Chest Hospital, Liverpool, UK



Doctors Academy is a UK-based International Non-Profit Organisation comprising of doctors, dentists and scientists that undertakes a diverse range of educational activities globally. The aim of the Academy is to disseminate information and exchange medical knowledge between professionals from diverse backgrounds working in a variety of healthcare settings. This is achieved by the provision of a number of attendance courses, publishing house, online resources and international events / competitions.

### Courses (a selection):

### **Undergraduate:**

- Final Year Medicine and Surgical Revision Courses
- Training the Clinical Anatomy Trainer
- Clinical Anatomy as Applied to Trauma and Emergency Medicine
- Surgical Anatomy of Important Operative Procedures
- Future Surgeons: Key Skills (RCSEd delivered)
- Structured Introduction to Surgical Skills

#### Postgraduate:

- MRCS Part A
- MRCEM Part A
- MRCS Part B OSCE
- DOHNS: Intensive Revision & OSCE
- Intercollegiate Basic Surgical Skills (RCSEd delivered)
- MRCP PACES Part 2
- FRCS (General Surgery) Exit Exam
- Cadaveric Ultrasound-Guided Musculoskeletal Intervention Course
- Ultrasound-Assisted Botulinum Toxin Injection for Neuromuscular Disorders
- Live Advanced Laparoscopic Colorectal Course



### Forthcoming key events:

- International Medical Summer School
- International Academic and Research Conference
- World University Anatomy Challenge

### **Publications**



### publications.doctorsacademy.org

### **World Journal of Medical Education & Research**



Peer-reviewed academic journal with ISSN.

No fee to view, read and download articles No subscription charges No submission fees No manuscript processing fee No publishing fee No cost to read, write or publish!

wjmer.co.uk

### **Online Revision Resources**

DoctorExams consists of 1000s of questions with detailed explanations in MCQ, EMQ, SBA and SAQ formats. Questions are written by the Doctors Academy group of experienced clinicians and clinical academics, with mock exams and feedback on performance included to aid a candidate's focused revision of topics. Based on past exams, these questions are carefully crafted to suit the requirements of undergraduate students & postgraduate trainees undertaking relevant speciality exams.

#### Resources for:

- Medical Students

- General Surgery Exams

- Dental Students

- Plastic Surgery Exams

- International Entrance Exams

- DOHNS Exams

- MRCS Exams

www.doctorexams.co.uk

www.doctorsacademy.org