

Essential Surgical Skills (for Surgeons-in-Training [ESSSiT])



Feedback - December 2021

Essential Surgical Skills

(for Surgeons-in-Training [ESSSiT])

This two-day course aimed to provide the surgical trainee with an overview of the essential principles, core concepts and fundamental skills relevant for foundation and core surgical training. The course comprised of hands-on training in surgical skills using animal tissue, interspersed with structured and focused teaching on the principles behind undertaking common operative procedures. In addition to teaching the skills required to practice safe operative surgery, the course also emphasised the value of being an effective assisting surgeon.

With a high tutor-to-delegate ratio, this course was designed to equip the surgical trainee with the essential surgical skills that will be expected of a foundation year or core surgical trainee in the operating theatre. The course also included pertinent discussions on the management of patients with trauma and those presenting with surgical emergencies.

A formal assessment was carried out for award of Certification of Completion of the Course.

Course Information College of Physicians and Venue: Surgeons of Cardiff, Frazer Building, Cardiff Bay, Cardiff 4th and 5th December 2021 Dates: Attendance: 21 Delegates Aimed at: Foundation Year Doctors; Core Surgical Trainees; Junior Surgeons; Specialist Surgical Trainees (up to ST4 level); Junior Surgical Registrars; Surgical Staff Grades. Course Fee: £385.00



Programme

<u>Day 1</u>

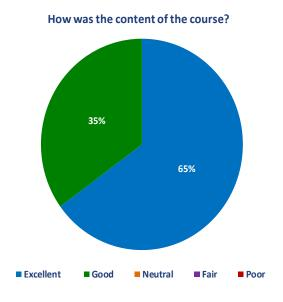
0830 - 08	40 Welcome to the Course and Introduction to Learning Objectives for Day 1.
0840 - 09	10 Basics of Sutures and Needles (Interactive Discussion).
0910 - 09	40 Handling Surgical Instruments, Art of Assisting, and Disposing Sharps Safely (Demonstration).
0940 - 10	10 Knot-Tying - Reef Knots (Demonstration and Practice).
1010 - 10	45 Knot-Tying Surgeon's Knot, Tying at Depth and Tying a Vessel (Demonstration and Practice).
1045 - 11	00 Break for Refreshments
1100 - 11	15 Pre-Scrubbing and Entering the Operating Theatre (Interactive Discussion).
1115 - 11	45 Gowning and Gloving (Demonstration and Practice).
1145 - 12	40 Infiltration of Local Anaesthetic, Mounting a Scalpel, Excision of a Lesion, Interrupted Sutures, and Suture Removal (Demonstration and Practice).
1240 - 13	10 Advanced Suturing Techniques (1): Vertical Mattress and Horizontal Mattress Sutures (Demonstration and Practice).
1310 - 13	45 Lunch
1345 - 14	30 Advanced Suturing Techniques (2): Continuous Sutures, Subcuticular Sutures and Aberdeen Knot (Demonstration and Practice).
1430 - 14	50 Excision of a Subcutaneous Cyst (Demonstration and Practice).
1450 - 15	00 Assessing a Hand Injury (Interactive Discussion).
1500 - 16	00 Repair of a Flexor Tendon (Demonstration and Practice).
1600 - 16	20 Break for Refreshments
1620 - 16	30 Classification of Open Fractures (Interactive Discussion).
1630 - 16	40 Principles of Managing Patients with Shock (Interactive Discussion).
1640 - 16	50 Methods of Wound Closure and Reconstructive Ladder (Interactive Discussion).
1650 - 17	20 Debriding a Contaminated Traumatic Wound (Demonstration and Practice).
1720 - 17	40 Drainage of an Abscess (Demonstration and Practice).
1740 - 17	45 Summary and Close of Day 1
	www.doctorsacademy.org 2

Programme

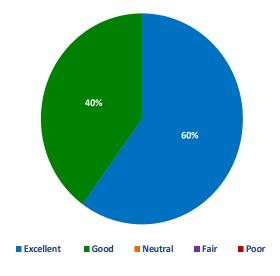
<u>Day 2</u>

0830 - 0840	Welcome and Introduction to Learning Objectives for Day 2.
0840 - 0850	Layers for Abdominal Incisions (Interactive Discussion).
0850 - 1000	Laparotomy and Closure (Demonstration and Practice).
1000 - 1020	Indications and Types of Colectomies (Interactive Discussion).
1020 - 1040	Break for Refreshments
1040 - 1140	Mesenteric Exercises - Pedicle Ligation, Ligation in Continuity, and Transfixing the Pedicle (Demonstration and Practice).
1140 - 1155	Mesenteric Lymph Node Dissection (Demonstration and Practice).
1155 - 1310	Small Bowel End-to-End Anastomosis (Demonstration and Practice).
1310 - 1420	Assessment of Specific Competencies (along with staggered lunch break).
1420 - 1430	Principles of Vascular Surgery - Bypass and Stents (Interactive Discussion).
1430 - 1440	Arteriotomy (Demonstration and Practice).
1440 - 1530	Vein Patch to Close Arteriotomy Defect (Demonstration and Practice).
1530 - 1540	Safe Use of Surgical Diathermy (Interactive Discussion).
1540 - 1600	Princples of Laparoscopic Surgery - Camera Technique, Ergonomics and Safety (Interactive Discussion).
1600 - 1615	Surgical Diathermy (Demonstration and Practice).
1615 - 1715	Laparoscopic Skills - Cutting and Threading (Demonstration and Practice).
1715 - 1730	Debrief, Summary, Questions and Close.
1730	End of Course.

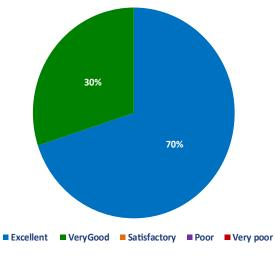
The College of Physicians and Surgeons of Cardiff awards 14 CPD points for attendance at this two-day course.

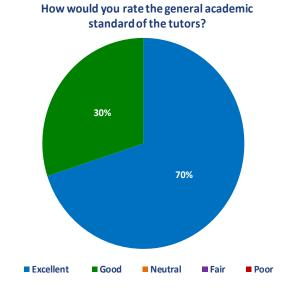


How was the clarity of the demonstrations?

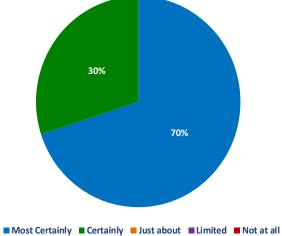




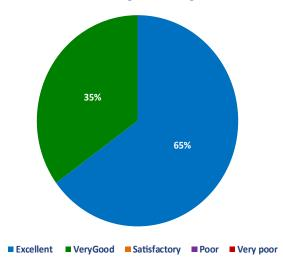




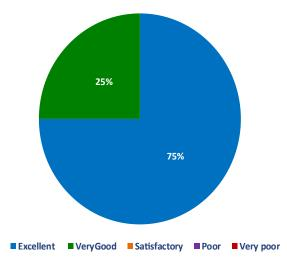
Did the course meet your learning objectives?



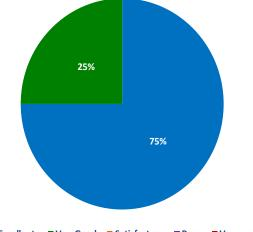
Gowning and Gloving





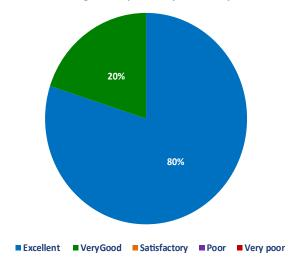


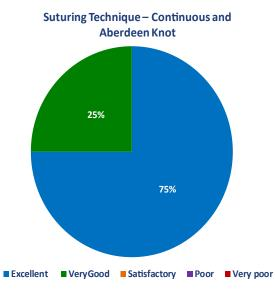
Sutures, Suture Materials and Needles



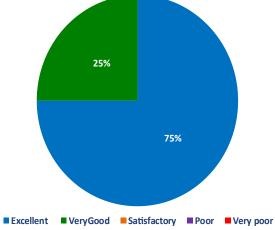
■ Excellent ■ VeryGood ■ Satisfactory ■ Poor ■ Very poor

Suturing Technique – Simple Interrupted

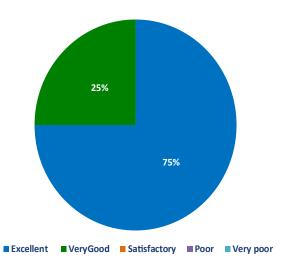




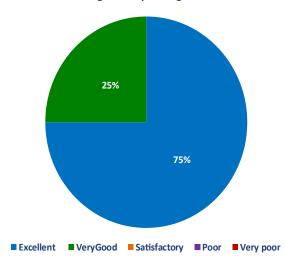
Suturing Technique – Vertical and Horizontal Mattress

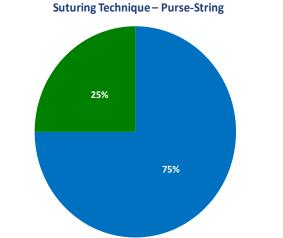


Suturing Technique – Subcuticular



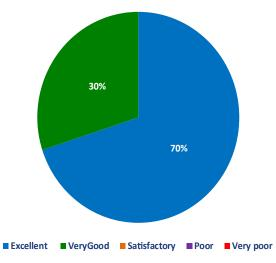




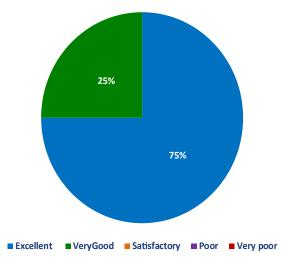


■ Excellent ■ VeryGood ■ Satisfactory ■ Poor ■ Very poor

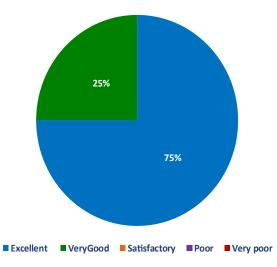
Safely Securing a Surgical Wound Drain



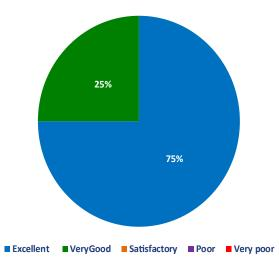
Safe Infiltration of Local Anaesthesia



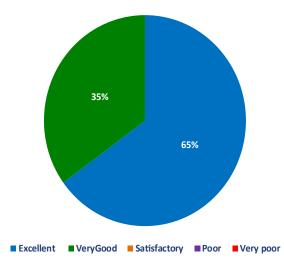
Excision of a Cutaneous Lesion

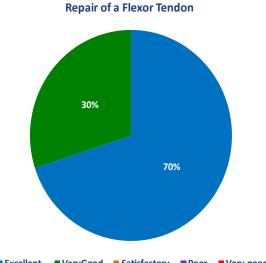


Excision of an Epidermoid Cyst



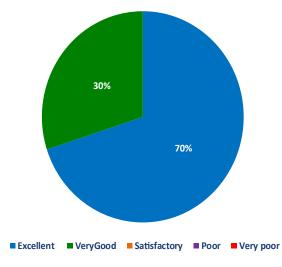


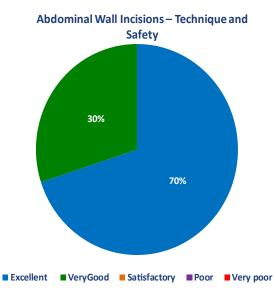




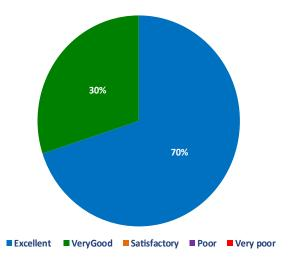
■ Excellent ■ VeryGood ■ Satisfactory ■ Poor ■ Very poor

Principles of Reconstructive Surgery

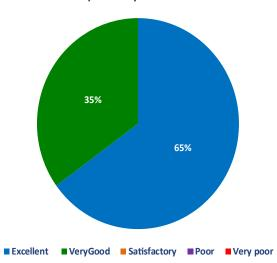


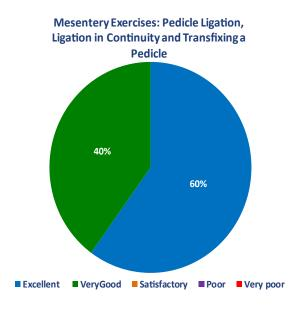


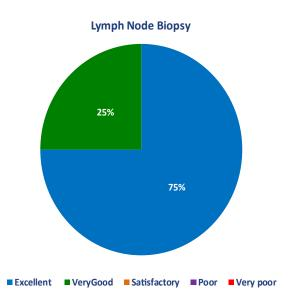
Performing a Local Cutaneous Flap



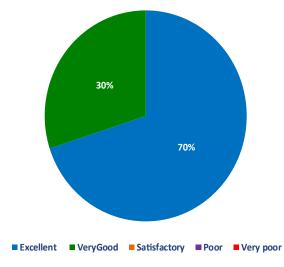
Laparotomy and Closure



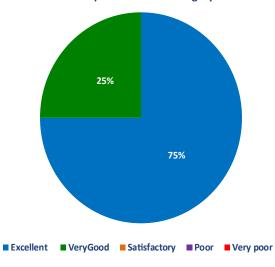




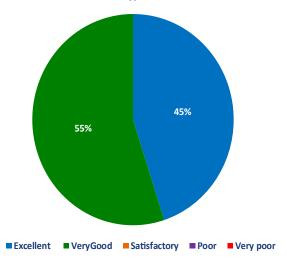
End-to-End Bowel Anastomosis



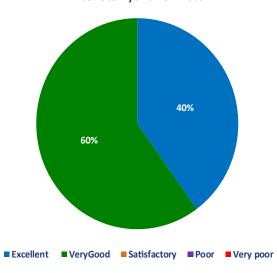
Principles of Vascular Surgery



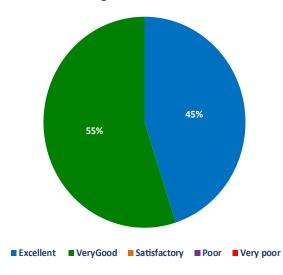
Indications and Types of Colectomies



Arteriotomy and Vein Patch

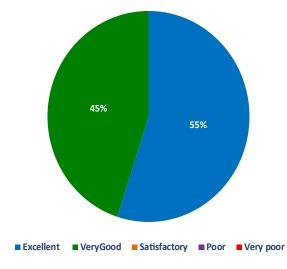


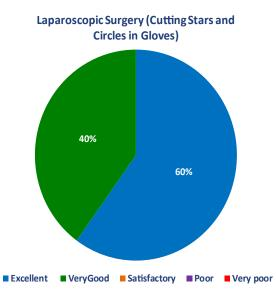




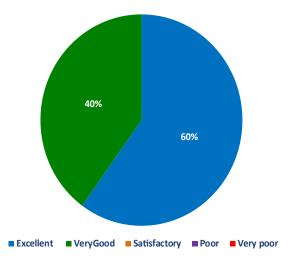
Draining an Abscess

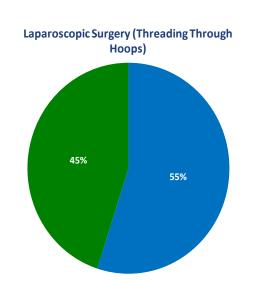
Principles of Surgical Diathermy



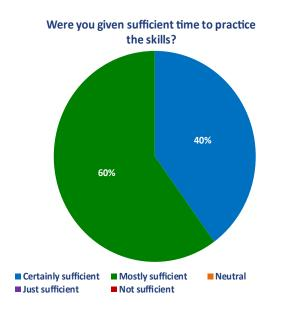


Laparoscopic Surgery (Stacking)

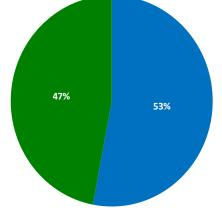




■ Excellent ■ VeryGood ■ Satisfactory ■ Poor ■ Very poor

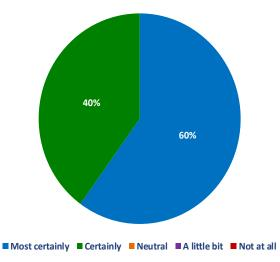




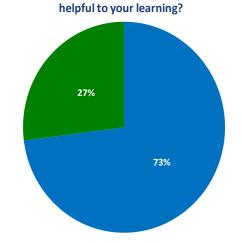


■ Most certainly ■ Certainly ■ Neutral ■ A little bit ■ Not at all



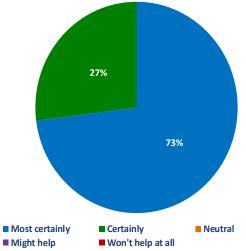


Was the live demonstration of the skills

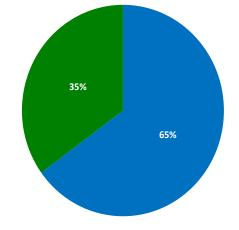


■ Most helpful ■ Helpful ■ Neutral ■ Little helpful ■ Not helpful

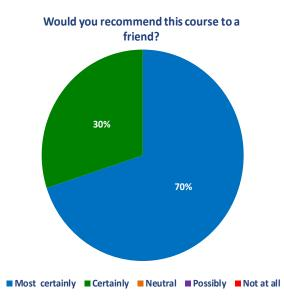
Do you feel that the skills you learnt will help you in your career?



How satisfied were you with the venue, catering and hospitality?



■ Most satisfied ■ Satisfied ■ Neutral ■ A little satisfied ■ Unsatisfied





■ Most certainly ■ Certainly ■ Neutral ■ Possibly ■ Not at all

Individual Comments

It was so nice and amazing.

The Grange University Hospital, Cwmbran

Royal Shrewsbury Hospital, Shrewsbury

Best course I attended so far, thank you.

This course is beyond doubt the best course I have attended. The tutors and fellow colleagues were amazing. The course delivery beyond doubt brilliant.

It was a very good course, I would definitely attend future courses run by Doctors Academy.

The course exceeded all my expectations! After every session, I feel more confident with my skills more than ever! I can't thank the Doctors Academy team enough, as it is crystal clear how much efforts they have put in this course. Would definitely be more than happy to attend more surgical courses!

I learnt a lot and now feel more confident assisting in theatre.

JP The Grange University Hospital, Wales, United Kingdom

Very organised, clearly very experienced team of clinical teachers, who also seemed to enjoy teaching. Topics were very good and definitely appropriate. The number of teachers allowed it to be easy to ask for help.

> RJ **Barnsley Hospital NHS Foundation Trust, UK**

It was very good.

MU Bronglais Hospital, Wales, UK

RB

JG

MN

SA

SC

12

Queen Elizabeth Hospital, Birmingham



Doctors Academy is a UK-based International Non-Profit Organisation comprising of doctors, dentists and scientists that undertakes a diverse range of educational activities globally. The aim of the Academy is to disseminate information and exchange medical knowledge between professionals from diverse backgrounds working in a variety of healthcare settings. This is achieved by the provision of a number of attendance courses, publishing house, online resources and international events / competitions.

Courses (a selection):

Undergraduate:

- Final Year Medicine and Surgical Revision Courses
- Training the Clinical Anatomy Trainer
- Clinical Anatomy as Applied to Trauma and Emergency Medicine
- Surgical Anatomy of Important Operative Procedures
- Future Surgeons: Key Skills (RCSEd delivered)
- Structured Introduction to Surgical Skills

Postgraduate:

- MRCS Part A
- MRCEM Part A
- MRCS Part B OSCE
- DOHNS: Intensive Revision & OSCE
- Intercollegiate Basic Surgical Skills (RCSEd delivered)
- MRCP PACES Part 2
- FRCS (General Surgery) Exit Exam
- Cadaveric Ultrasound-Guided Musculoskeletal Intervention Course
- Ultrasound-Assisted Botulinum Toxin Injection for Neuromuscular Disorders
- Live Advanced Laparoscopic Colorectal Course



Forthcoming key events:

- International Medical Summer School
- International Academic and Research Conference
- World University Anatomy Challenge

Publications





publications.doctorsacademy.org

World Journal of Medical Education & Research



Peer-reviewed academic journal with ISSN.

No fee to view, read and download articles No subscription charges No submission fees No manuscript processing fee No publishing fee No cost to read, write or publish!

wjmer.co.uk

Online Revision Resources

DoctorExams consists of 1000s of questions with detailed explanations in MCQ, EMQ, SBA and SAQ formats. Questions are written by the Doctors Academy group of experienced clinicians and clinical academics, with mock exams and feedback on performance included to aid a candidate's focused revision of topics. Based on past exams, these questions are carefully crafted to suit the requirements of undergraduate students & postgraduate trainees undertaking relevant speciality exams.

Resources for:

- General Surgery Exams
- Dental Students

- Medical Students

- Plastic Surgery Exams

- DOHNS Exams

- International Entrance Exams
- MRCS Exams

www.doctorexams.co.uk