



Cardiff DOHNS Course: Focused Communication Skills for DOHNS OSCE / MRCS (ENT)

This half-day course allowed the delegate to prepare for the communication skills component of the DOHNS MRCS Part B (OSCE) / MRCS (ENT) examination in a focused and friendly setting. Each delegate received one-to-one tuition, which enabled him or her to identify areas of weakness within this field and to improve upon these.

This one-to-one tuition was particularly relevant for those with limited experience in the UK hospital setting and those who had not done all of their training in the UK. It allowed the delegate to develop an insight into and to prepare for the communication skills that are tested in the examination, which are based on standard doctor-patient interaction within a clinical setting. This included information giving, information gathering, history taking, breaking bad news, and consent.

Delivered by surgeons and advanced linguistic specialists, the teaching session focused more on the literary and linguistic aspects, British phrases, colloquial terminologies, mannerisms, and interpersonal skills - all within the context of the DOHNS exam.

Course Information

Course Date: 14th and 16th May 2021

Venue: College of Physicians and

Surgeons of Cardiff, Frazer Building, Cardiff Bay,

Cardiff

Attendance: 7 Delegates

Aimed at: Candidates Preparing for the

DOHNS OSCE / MRCS (ENT)

Examination

Course Fee: £150.00



Programme

1930

End of Course

14th May 2021 (1430 - 1930 hours)

1430 - 1435	Registration
1440 - 1540	Consenting for Procedures and Operations (6 rotations)
1540 - 1640	Information Gathering (6 rotations)
1640 - 1740	Information Giving (6 rotations)

Areas and topics covered in the 1st session: Facial Nerve Palsy, Acoustic Neuroma, Ramsay Hunt Syndrome, Cleft Palate, Pharyngeal Pouch, Epistaxis, Anosmia, Dizziness, BPPV, Tonsillitis, Quincy, FESS, Grommet Insertion, Septoplasty, Myringoplasty.

1740 - 1750	Break and Refreshments
1750 - 1850	Breaking Bad News (6 rotations)
•	pics covered in the 2 nd session: Thyroid Cancer, Submandibular and Parotid Pathologies, ncer, Carcinoma of the Tongue, Chloesteatoma, Dead Ear.
1850 - 1910	Guidance on Patient Communication Skills - Literary and Linguistic Aspects, British Phrases, Colloquial Terminologies, Mannerisms and Interpersonal Skills.
1910 - 1930	Tips for Scoring in Communication Skills Stations

Programme

16th May 2021 (0830-1330 hours)

0830 - 0835	Registration
0840 - 0940	Consenting for Procedures and Operations (6 rotations)
0940 - 1040	Information Gathering (6 rotations)
1040 - 1140	Information Giving (6 rotations)

Areas and topics covered in the 1st session: Facial Nerve Palsy, Acoustic Neuroma, Ramsay Hunt Syndrome, Cleft Palate, Pharyngeal Pouch, Epistaxis, Anosmia, Dizziness, BPPV, Tonsillitis, Quincy, FESS, Grommet Insertion, Septoplasty, Myringoplasty.

1140 - 1150	Break and Refreshments
1150 - 1250	Breaking Bad News (6 rotations)
Areas and to	pics covered in the 2 nd session: Thyroid Cancer, Submandibular and Parotid Pathologie.

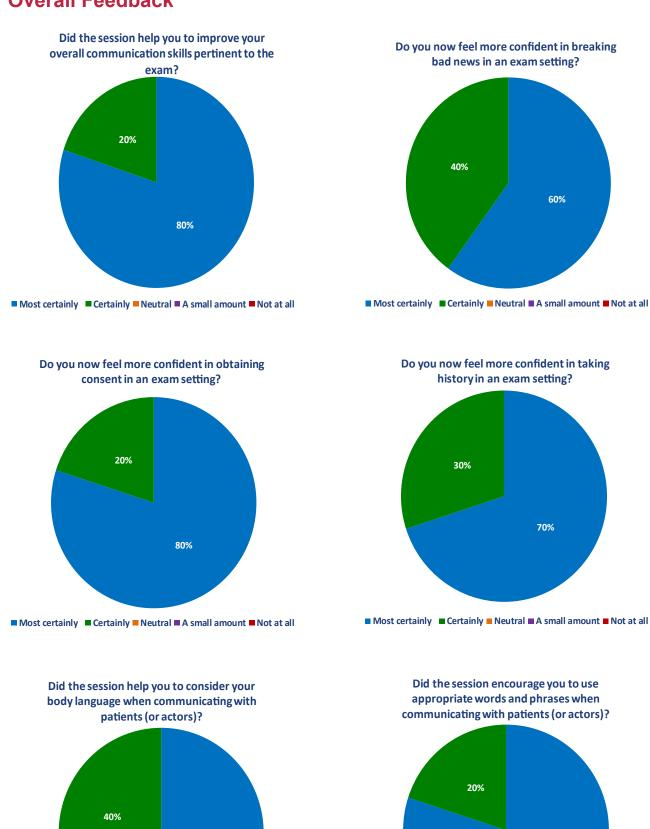
Areas and topics covered in the 2nd session: Thyroid Cancer, Submandibular and Parotid Pathologies, Laryngeal Cancer, Carcinoma of the Tongue, Chloesteatoma, Dead Ear.

1250 - 1310	Guidance on Patient Communication Skills - Literary and Linguistic Aspects, British
	Phrases, Colloquial Terminologies, Mannerisms and Interpersonal Skills.

1010 - 1000 Tips for occining in confind incation okins otations	1310 - 1330	Tips for Scoring in	Communication	Skills Stations
--	-------------	---------------------	---------------	-----------------

1330 End of Course

Overall Feedback





60%

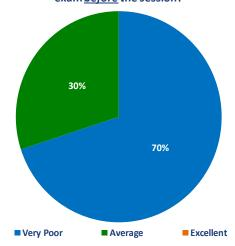
■ Most certainly ■ Certainly ■ Neutral ■ A small amount ■ Not at all

80%

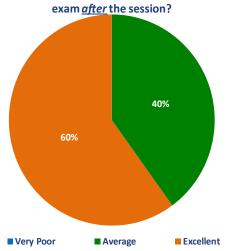
■ Most certainly ■ Certainly ■ Neutral ■ A small amount ■ Not at all

Overall Feedback

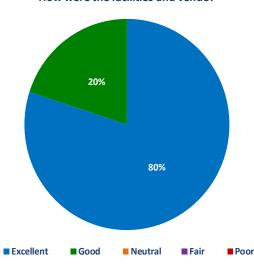
How would you rate your confidence in sitting the communication component of the exam <u>before</u> the session?



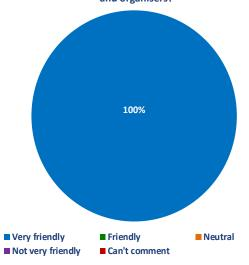
How would you rate your confidence in sitting the communication component of the



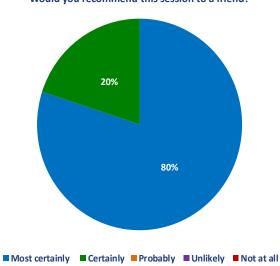
How were the facilities and venue?



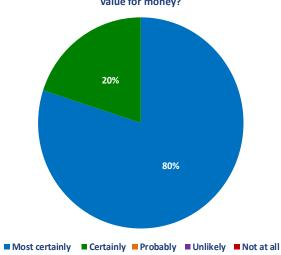
How was the general friendliness of the faculty and organisers?



Would you recommend this session to a friend?



Do you think that this session provided good value for money?



Individual Comments

Really enjoyed the course. The almost 1:1 staff to student ratio with a small cohort ensured there was a lot of focus and things were not rushed. Also really appreciate Doctor's Academy for accommodating for my registration under such short notice!

RA

Colchester General Hospital, Colchester, United Kingdom

In depth and helpful.

JS

Royal Glamorgan Hospital, Llantrisant, United Kingdom

A thorough, approachable and friendly faculty. It was an intense, but I absolutely loved it. It's exactly what I needed before the exam.

AP

William Harvey Hospital, Ashford, United Kingdom

Excellent student to tutor ratio. the faculty is very professional and friendly which definitely instills confidence into the candidate.

DK



Doctors Academy is a UK-based International Non-Profit Organisation comprising of doctors, dentists and scientists that undertakes a diverse range of educational activities globally. The aim of the Academy is to disseminate information and exchange medical knowledge between professionals from diverse backgrounds working in a variety of healthcare settings. This is achieved by the provision of a number of attendance courses, publishing house, online resources and international events / competitions.

Courses (a selection):

Undergraduate:

- Final Year Medicine and Surgical Revision Courses
- Training the Clinical Anatomy Trainer
- Clinical Anatomy as Applied to Trauma and Emergency Medicine
- Surgical Anatomy of Important Operative Procedures
- Future Surgeons: Key Skills (RCSEd delivered)
- Structured Introduction to Surgical Skills

Postgraduate:

- MRCS Part A
- MRCEM Part A
- MRCS Part B OSCE
- DOHNS: Intensive Revision & OSCE
- Intercollegiate Basic Surgical Skills (RCSEd delivered)
- MRCP PACES Part 2
- FRCS (General Surgery) Exit Exam
- Cadaveric Ultrasound-Guided Musculoskeletal Intervention Course
- Ultrasound-Assisted Botulinum Toxin Injection for Neuromuscular Disorders
- Live Advanced Laparoscopic Colorectal Course



Forthcoming key events:

- International Medical Summer School
- International Academic and Research Conference
- World University Anatomy Challenge

Publications



publications.doctorsacademy.org

World Journal of Medical Education & Research

Peer-reviewed academic journal with ISSN.

No fee to view, read and download articles No subscription charges No submission fees No manuscript processing fee No publishing fee No cost to read, write or publish!

wjmer.co.uk

Online Revision Resources

DoctorExams consists of 1000s of questions with detailed explanations in MCQ, EMQ, SBA and SAQ formats. Questions are written by the Doctors Academy group of experienced clinicians and clinical academics, with mock exams and feedback on performance included to aid a candidate's focused revision of topics. Based on past exams, these questions are carefully crafted to suit the requirements of undergraduate students & postgraduate trainees undertaking relevant speciality exams.

Resources for:

- Medical Students

- General Surgery Exams

- Dental Students

- Plastic Surgery Exams

- International Entrance Exams

- DOHNS Exams

- MRCS Exams

www.doctorexams.co.uk

www.doctorsacademy.org