



MRCS Part A Course: Basic Sciences and Clinical Application

Basic science subjects such as anatomy, physiology, pathology and microbiology are the principal components for developing a strong foundation for surgical training and for the understanding of its clinically applied aspects such as surgical anatomy and critical care physiology. As such, these subjects form an integral part in the MRCS A exam.

This two-day course provided the attendee with an overview of basic physiological principles, consolidated the candidate's core and applied surgical knowledge in anatomy and relevant pathology, and provided a focused revision of pertinent topics as tested in the exam.

The course was structured into two distinct but related days. On day 1, the emphasis was on basic and applied pathology, basic physiology and critical care, principles of surgery and clinical topics. Day 2 predominately featured topics on basic and surgically applied anatomy, and its related pathology. Microbiology pertinent to MRCS A was also covered on day 2. It was advised that candidates attend both days of the course to obtain full benefit but if they were particularly strong in the topics on day 1 or day 2, then they had the option of attending just one day of the course.

Candidates who attended this course received full access to MRCS Part A online educational resources from www.doctorexams.co.uk for a 4 month period. This resource contains 100s of SBA and EMQ questions for practice. In addition, they also received full access to all presentations via a secure, online link. All these benefits and privileges were included within the course fee.



Course Information

Course date: 15th and 16th July 2017

Venue: Education Centre

Christie Hospital Manchester

Attendance: 19 Delegates

Aimed at: Medical Students

Foundation Year Doctors

Faculty: Surgeons

Course fee: Student £260.00



Course Programme

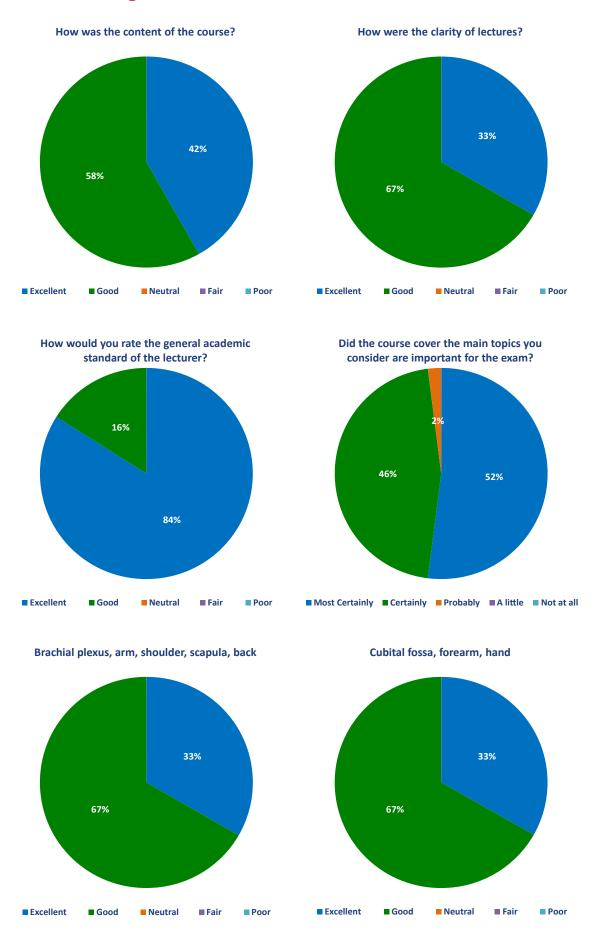
Day 1
SURGICAL AND APPLIED ANATOMY, SYSTEM SPECIFIC PATHOLOGY AND MICROBIOLOGY

0830 - 0845	Registration
0845 - 0855	Introduction and format of the Exam
0855 - 1030	Skull base, Head, Scalp and face; Surgical Pathologies of the Head and Face
1030 - 1110	Neck, Thyroid, Larynx, Pharynx, Tongue; Surgical Pathologies of the Neck
1110 - 1130	Break for refreshments
1130 - 1230	Brachial plexus, arm, shoulder, scapula, back and rotator cuff (includes upper limb nerve injuries, palsies and shoulder pathologies)
1230 - 1300	Cubital fossa, forearm, flexor retinaculum and hand (includes carpal tunnel syndrome, ulnar nerve palsies, hand pathologies)
1300 - 1340	Lunch
1340 - 1420	Thoracic wall; Mediastinum; Heart; Lungs and Diaphragm
1420 - 1440	Vascular anatomy of thorax, head and neck and thorax (includes vascular access and chest drain insertion); Vascular Pathologies of Neck and Thorax
1440 - 1530	Essential topics in Microbiology
1530 - 1550	Break for refreshments
1550 - 1630	Transpyloric plane, anterior abdominal wall and inguinal region (includes hernia)
1630 - 1715	Abdominal and pelvic anatomy (includes bowel pathologies, colon cancer and segmental bowel resections)
1720 - 1745	Lumbar and lumbosacral plexus
1745 - 1830	Femoral triangle, thigh, popliteal fossa; Lower leg, ankle and foot (includes lower limb nerve injuries, palsies, compartment syndrome and ankle injuries)
1830	End of Day 1 www.doctorsacademy.org 2
	www.uoctorsacauemy.010 2

Course Programme

Day 2
GENERAL PATHOLOGY, CANCERS, PRINCIPLES OF SURGERY, GENETICS, STATISTICS AND
APPLIED SURGICAL SCIENCES

0830 - 0930	Management of Trauma; ATLS Principles; Head Injury; Neurophysiology
0930 - 1000	Basic and General Pathology
1000 - 1025	Genetics and Inheritance Patterns
1025 - 1055	Pre-operative Assessment
1055 - 1115	Post-operative Complications and Management
1115 - 1135	Break for refreshments
1140 - 1210	Fundamentals of Wound Healing; Reconstructive and Plastic Surgery
1210 - 1230	Principles of Local Anaesthetics; Tourniquets; Diathermy
1230 - 1245	Fundamentals of Laparoscopic Surgery
1245 - 1300	Sutures, Suture Materials and Needles
1300 - 1340	Lunch
1300 - 1340 1345 - 1415	Lunch Management of Burns
1345 - 1415	Management of Burns
1345 - 1415 1415 - 1500	Management of Burns Lumps and Benign Lesions; Ulcers; Vascular Pathologies and Vascular Surgery
1345 - 1415 1415 - 1500 1500 - 1530	Management of Burns Lumps and Benign Lesions; Ulcers; Vascular Pathologies and Vascular Surgery Cancers of Thyroid and Breast
1345 - 1415 1415 - 1500 1500 - 1530 1530 - 1550	Management of Burns Lumps and Benign Lesions; Ulcers; Vascular Pathologies and Vascular Surgery Cancers of Thyroid and Breast Break for refreshments
1345 - 1415 1415 - 1500 1500 - 1530 1530 - 1550 1550 - 1620	Management of Burns Lumps and Benign Lesions; Ulcers; Vascular Pathologies and Vascular Surgery Cancers of Thyroid and Breast Break for refreshments Melanoma and Testicular Cancers
1345 - 1415 1415 - 1500 1500 - 1530 1530 - 1550 1550 - 1620 1620 - 1650	Management of Burns Lumps and Benign Lesions; Ulcers; Vascular Pathologies and Vascular Surgery Cancers of Thyroid and Breast Break for refreshments Melanoma and Testicular Cancers Statistics and its Surgical Application



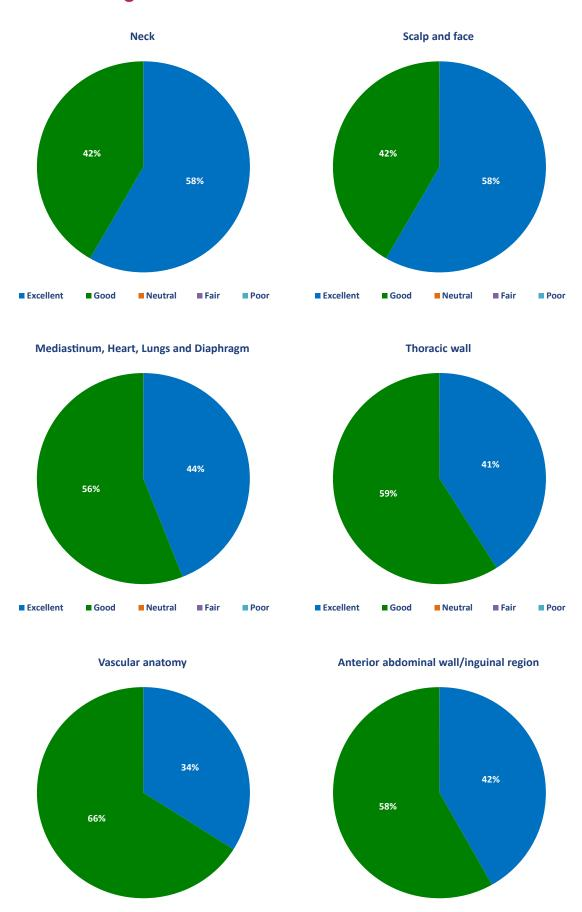
■ Excellent

■ Good

■ Neutral

■ Fair

■ Poor



■ Excellent

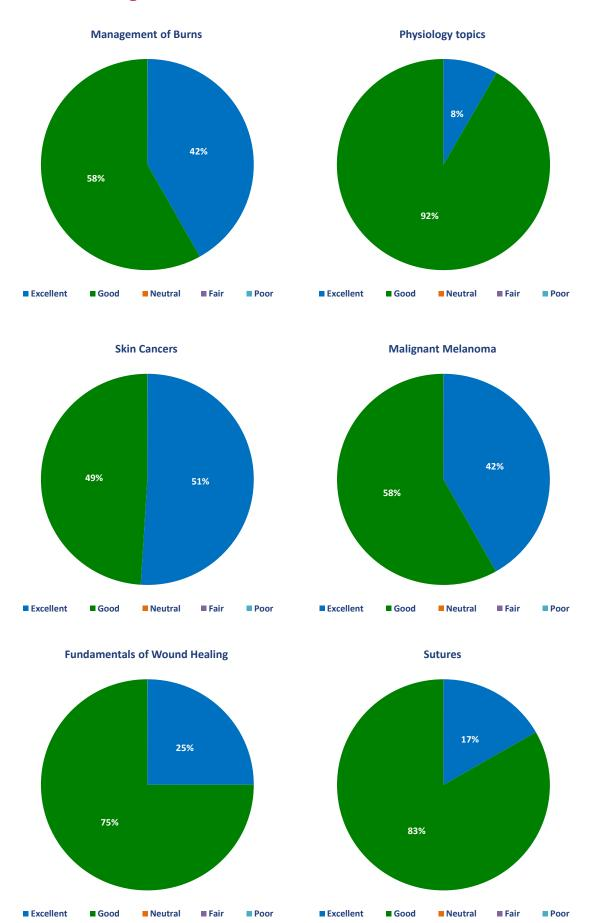
■ Good

■ Fair

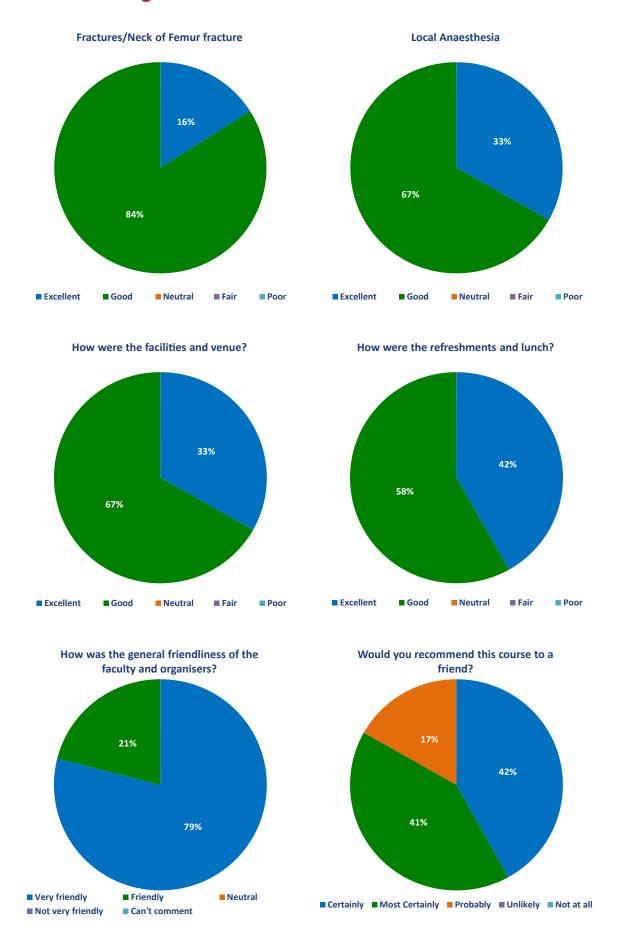
■ Poor

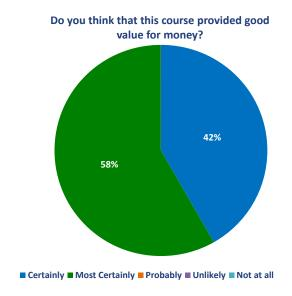
■ Neutral











Individual Comments

Excellent course, has provided a solid framework to guide revision. Lecturer was extremely knowledgeable and really cared about making sure we got the most from the course.

R Princess Alexandra Hospital, Harlow
Good.
IA Royal Oldham Hospital, Oldhan
Very good.
ZA Northampton General Hospital, Northampton
Very organised and well delivered course. Easily approachable staff when further clarification needed during breaks.
Al Royal Brompton Hospital, Londo
Excellent lecturer.
Z: Babylo
Excellent teaching, very helpful.
CI Russells Hall Hospital, Dudle
Professor is an excellent teacher.
SS Norfolk and Norwich University Hospital, Norwich



Doctors Academy is a UK-based International Non-Profit Organisation comprising of doctors, dentists and scientists that undertakes a diverse range of educational activities globally. The aim of the Academy is to disseminate information and exchange medical knowledge between professionals from diverse backgrounds working in a variety of healthcare settings. This is achieved by the provision of a number of attendance courses, publishing house, online resources and international events/ competitions.

Courses (a selection):

Undergraduate:

- Final Year Medicine and Surgical Revision Courses
- Training the Clinical Anatomy Trainer
- Clinical Anatomy as Applied to Trauma and Emergency Medicine
- Surgical Anatomy of Important Operative Procedures
- Future Surgeons: Key Skills (RCSEd delivered)
- Structured Introduction to Surgical Skills

Postgraduate:

- MRCS Part A
- MRCEM Part A
- MRCS Part B OSCE
- DOHNS: Intensive Revision & OSCE
- Intercollegiate Basic Surgical Skills (RCSEd delivered)
- MRCP PACES Part 2
- FRCS (General Surgery) Exit Exam
- Cadaveric Ultrasound-Guided Musculoskeletal Intervention Course
- Ultrasound-Assisted Botulinum Toxin Injection for Neuromuscular Disorders
- Live Advanced Laparoscopic Colorectal Course



Forthcoming key events:

- International Medical Summer School Manchester, 31st July to 4th August 2017
- International Academic and Research Conference Manchester, 5th August 2017
- World University Anatomy Challenge Manchester, 4th August 2017

Publications



publications.doctorsacademy.org

World Journal of Medical Education & Research

Peer-reviewed academic journal with ISSN.

No fee to view, read and download articles No subscription charges No submission fees No manuscript processing fee No publishing fee No cost to read, write or publish!

wjmer.co.uk

Online Revision Resources

DoctorExams consists of 1000s of questions with detailed explanations in MCQ, EMQ, SBA and SAQ formats. Questions are written by the Doctors Academy group of experienced clinicians and clinical academics, with mock exams and feedback on performance included to aid a candidate's focused revision of topics. Based on past exams, these questions are carefully crafted to suit the requirements of undergraduate students & postgraduate trainees undertaking relevant speciality exams.

Resources for:

- Medical Students

- General Surgery Exams

- Dental Students

- Plastic Surgery Exams

- International Entrance Exams

- DOHNS Exams

- MRCS Exams

www.doctorexams.co.uk

www.doctorsacademy.org