

2nd Dublin Infant Hip Ultrasound Update Course: For the Diagnosis and Management of Developmental Dysplasia of the Infant Hip Using the Graf Method



Feedback - April 2019

2nd Dublin Infant Hip Ultrasound Update Course:

For the Diagnosis and Management of Developmental Dysplasia of the Infant Hip Using the Graf Method

This update course, previously run in Dorchester as the West Dorset Hip Update Course and later in Cardiff as the Graf Ultrasound Update Course, was open to those who had previously attended a Basic Graf Course in Infant Hip Ultrasound (West Dorset, Cardiff, Dublin or London).

Aims and Objectives

To ensure that participants were competent and confident in the technique of hip sonography.

To address any pertinent technical or knowledge related issues that participants were encountering.

To discuss in greater depth the clinical and ultrasonic management of children with Developmental Dysplasia of the Hip (previously known as Congenital Dislocation of the Hip) including new developments.

Col	urse Information
Course Date:	4 th April 2019
Venue:	The Pillar Room, Rotunda Hospital, Parnell Square, Dublin 1, Ireland
Attendance:	21 Delegates
Aimed at:	Orthopaedic Surgeons; Radiologists; Sonographers; Paediatricians
Course Fee:	£137.00



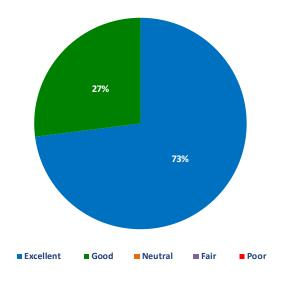
Course Programme

0830 - 0900	Registration
0900 - 1230	Revision of Hip Sonography, Technique and Scan Interpretation
	Common Pitfalls
	Case Viewing
1230 - 1330	Lunch
1230 - 1330 1330 - 1700	Lunch Clinical and Ultrasound Management of Developmental Hip Dysplasia

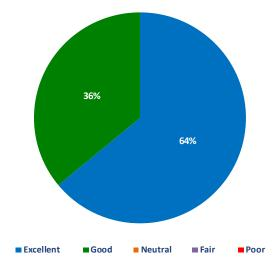
There will be short tea and coffee breaks in the morning and in the afternoon

Overall Course Feedback

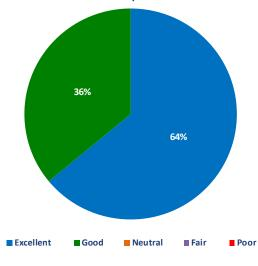
How was the content of the course?

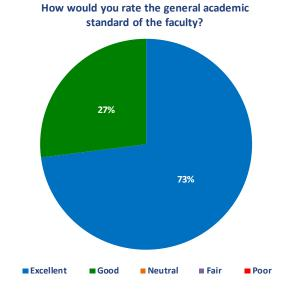




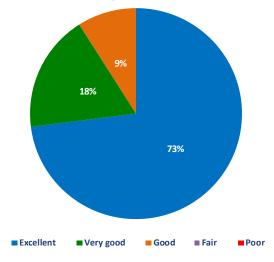




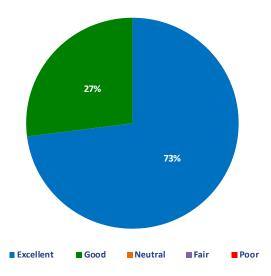




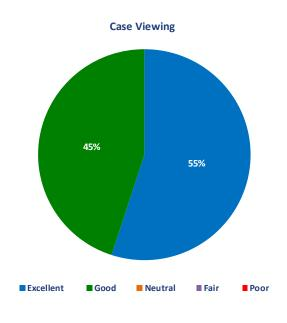
How do you rate the relevance of the course to your career?



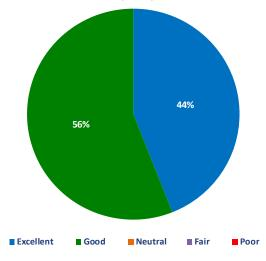
Common Pitfalls



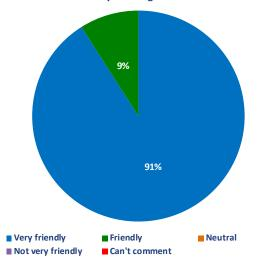
Overall Course Feedback

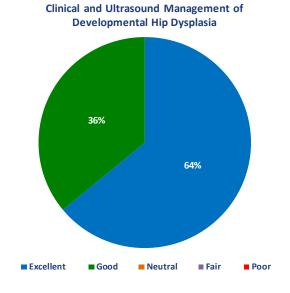




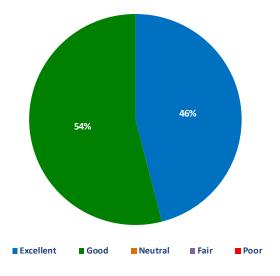


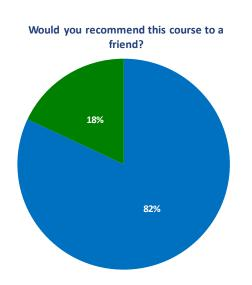






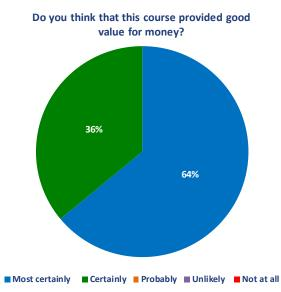
How were the refreshments and lunch?





■ Most certainly ■ Certainly ■ Probably ■ Unlikely ■ Not at all

Overall Course Feedback



www.doctorsacademy.org

Individual Comments

The update course was interesting and informative, reinforcing the knowledge learned at the full course. I would highly recommend it.

DR University Hospital Waterford, Waterford, Ireland

Excellent.

AF University Hospital Kerry, Tralee, Ireland

The course and content were very relevant to my career.

SM

University Hospital Waterford, Waterford, Ireland

I thought it was well run, with a good course size and plenty of opportunities to ask questions.

SS

Temple Street Children's University Hospital, Dublin, Ireland

It was superb and was pitched at the perfect level. This was the most useful and succinct course I have attended in a long time.

IR

Temple Street Children's University Hospital, Dublin, Ireland

I found the course to be very dedicated and focused on making sure that everyone present fully understood the key elements and teaching of the course content.

СМ

Letterkenny University Hospital, Letterkenny, Ireland

Excellent.

AT

Portiuncula University Hospital, Galway, Ireland

This was a well-run and very informative course, which will be most useful to our clinical practices.

ТМ

Temple Street Children's University Hospital, Dublin, Ireland



Doctors Academy is an UK-based International Non-Profit Organisation comprising of doctors, dentists and scientists that undertakes a diverse range of educational activities globally. The aim of the Academy is to disseminate information and exchange medical knowledge between professionals from diverse backgrounds working in a variety of healthcare settings. This is achieved by the provision of a number of attendance courses, publishing house, online resources and international events / competitions.

Courses (a selection):

Undergraduate:

- Final Year Medicine and Surgical Revision Courses
- Training the Clinical Anatomy Trainer
- Clinical Anatomy as Applied to Trauma and Emergency Medicine
- Surgical Anatomy of Important Operative Procedures
- Future Surgeons: Key Skills (RCSEd delivered)
- Structured Introduction to Surgical Skills

Postgraduate:

- MRCS Part A
- MRCEM Part A
- MRCS Part B OSCE
- DOHNS: Intensive Revision & OSCE
- Intercollegiate Basic Surgical Skills (RCSEd delivered)
- MRCP PACES Part 2
- FRCS (General Surgery) Exit Exam
- Cadaveric Ultrasound-Guided Musculoskeletal Intervention Course
- Ultrasound-Assisted Botulinum Toxin Injection for Neuromuscular Disorders
- Live Advanced Laparoscopic Colorectal Course



Forthcoming key events:

- International Medical Summer School
- International Academic and Research Conference
- World University Anatomy Challenge

Publications





publications.doctorsacademy.org

World Journal of Medical Education & Research



Peer-reviewed academic journal with ISSN.

No fee to view, read and download articles No subscription charges No submission fees No manuscript processing fee No publishing fee No cost to read, write or publish!

wjmer.co.uk

Online Revision Resources

DoctorExams consists of 1000s of questions with detailed explanations in MCQ, EMQ, SBA and SAQ formats. Questions are written by the Doctors Academy group of experienced clinicians and clinical academics, with mock exams and feedback on performance included to aid a candidate's focused revision of topics. Based on past exams, these questions are carefully crafted to suit the requirements of undergraduate students & postgraduate trainees undertaking relevant speciality exams.

Resources for:

- General Surgery Exams
- Dental Students

- Medical Students

- Plastic Surgery Exams

- DOHNS Exams

- International Entrance Exams
- MRCS Exams

www.doctorexams.co.uk