

Dublin Infant Hip Ultrasound Update Course:

Update Course:
For the Diagnosis and Management of Developmental Dysplasia of the Infant Hip Using the Graf Method



Feedback - April 2021

Dublin Infant Hip Ultrasound Update Course:

For the Diagnosis and Management of Developmental Dysplasia of the Infant Hip Using the Graf Method

This update course, previously run in Dorchester as the West Dorset Hip Update Course and later in Cardiff as the Graf Ultrasound Update Course, was open to those who have previously attended a Basic Graf Course in Infant Hip Ultrasound (West Dorset, Cardiff, Dublin or London).

Aims and Objectives:

- o To ensure that participants are competent and confident in the technique of hip sonography.
- o To address any pertinent technical or knowledge -related issues that participants are encountering.
- o To discuss in greater depth the clinical and ultrasonic management of children with Developmental Dysplasia of the Hip (previously known as Congenital Dislocation of the Hip) including new developments.

Course Information

Course Date: 23rd April 2021

Venue: Online Course Held Via Zoom

Attendance: 36 Delegates

Aimed at: Midwives; Obstetric Nurses;

Orthopaedic Surgeons; Paediatricians; Paediatric Surgeons; Physiotherapists; Radiographers; Radiologists; Sonographers;

Speciality Nurses;

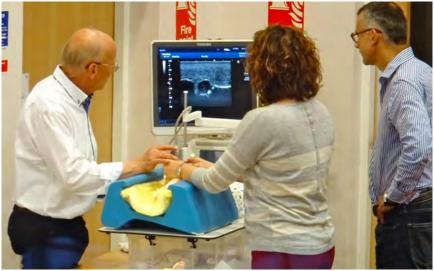
Speciality Registrars and Trainees in any of the above

disciplines;

Surgical or Advanced Care

Practitioners.

Course Fee: €75.00





Programme

0900 - 0910	Welcome and Introduction to the Course
0910 - 0930	Test and Discussion
0930 - 1000	Anatomy Checklist 1: Anatomical Identification
1000 - 1030	Anatomy Checklist 2: Usability Check
1030 - 1100	Small Group Sessions: Anatomy and Usability
1100 - 1130	Graf Types: Description/Eyeballing
1130 - 1200	Small Group Sessions: Description

1200 - 1310	Break for Lunch
1315 - 1400	Graf Types: Measurements
1400 - 1440	Small Group Sessions: Measurements
1440 - 1500	Scanning Technique; How to Set Up Your Examination Room
1500 - 1530	Tilting Mistakes and Other Pitfalls
1530 - 1600	Reporting and Audit
1600 - 1630	Treatment According to US Classification
1630 - 1700	Review of Tests, Questions and Closing Remarks

Faculty

Dr Ailbhe Tarrant, MB, MBChB, FFRCSI

Consultant Paediatric Radiologist
CHI at Temple Street and Rotunda Hospital, Dublin, Ireland

Ms Anita Tuohy

Clinical Specialist Radiographer
Portiuncula University Hospital, Ballinasloe, Ireland

Ms Claudia Maizen, MD, FRCS (T&O)

Consultant Orthopaedic Paediatric Surgeon Barts Health NHS Trust, London, UK

Ms Helen McDonald

Clinical Specialist Sonographer
University Hospital Waterford, Waterford, Ireland
DDH Co-Ordinator – National Clinical Programme for Children

Mr Joseph O'Beirne, MBBCh, FRCSI, FRCS (Edin)

Consultant Orthopaedic Surgeon University Hospital Waterford, Waterford, Ireland

Dr Konstantinos Chlapoutakis

Clinical Radiologist Vioapeikonisi Imaging Lab, Greece

Ms Louise Duffy, BSc, MSc

Clinical Specialist Sonographer Rotunda Hospital, Dublin, Ireland

Dr Sally Scott, FRCR

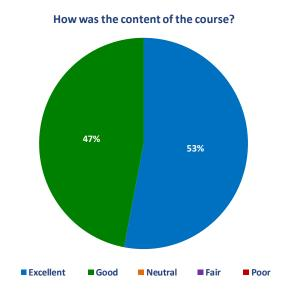
Retired Consultant Radiologist National Hip Ultrasound Screening Committee

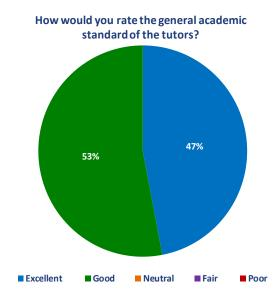
Mr Sattar Alshryda, MBChB, MRCS, MRCSEd, FRCS (Eng), FRCSEd(T&O), PhD

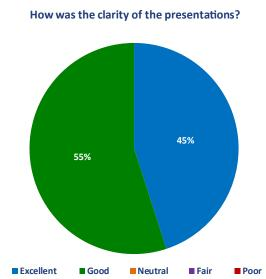
Consultant Trauma and Paediatric Orthopaedic Surgeon Al Jalila Children's Speciality Hospital, Dubai, UAE

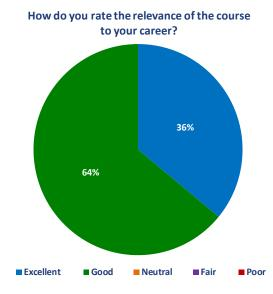
Dr Thara Persaud, BSc, MBBS, FRCR, RCSI

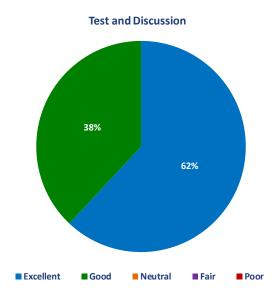
Consultant Paediatric Radiologist CHI at Tallaght, Dublin, Ireland

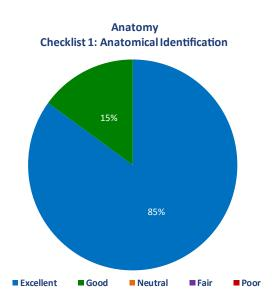


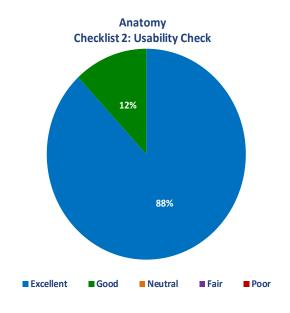


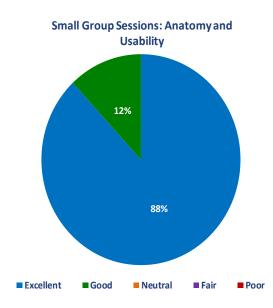


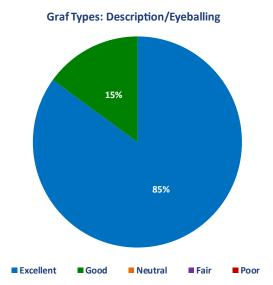


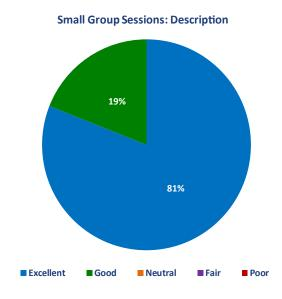


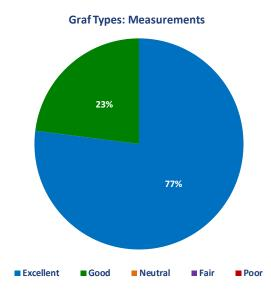


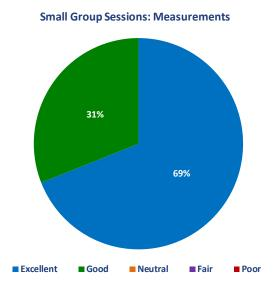


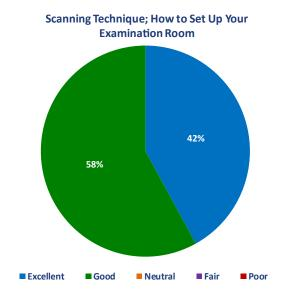


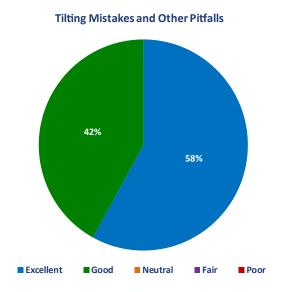




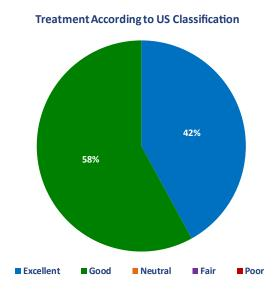


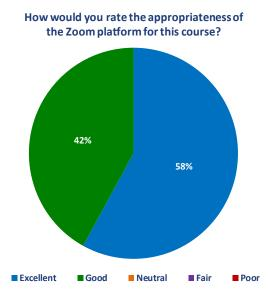


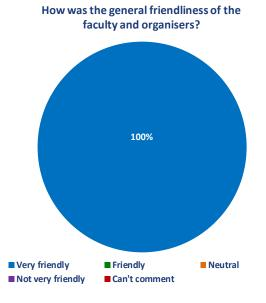


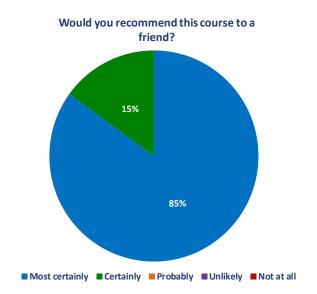


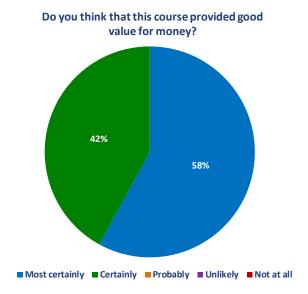












Individual Comments

Excellent.

TY

Croom Orthopaedic Hospital, Limerick, Ireland

This course was cancelled twice due to COVID so this was always going to be tricky over Zoom. It was excellent especially as it is a practical and hands on course. Well done to all involved in delivering it in such a professional way.

CD

Singleton Hospital, Swansea, United Kingdom

I was a little apprehensive about using the Zoom platform - but it was fine and fairly straight forward . The organisation , teaching , presentation and content were all excellent . The course was extremely relevant to actual practice scanning within a Hip Instability Clinic. I feel much more informed and enthusiastic- the course has renewed my enthusiasm for hip scanning. Thank you!

TJ

Queens Medical Centre, Nottingham, United Kingdom

This course was very useful, all lectures were clear and concise and refreshed my knowledge on hip anatomy, scanning tips and measurements. I found the lecture on tilting very helpful also. The breakaway sessions were very good and allowed informative discussions.

JM

University Hospital Waterford, Ireland

I have attended several of the Graf hip courses face to face and can find the big group /lecture theatre setting for Q&A's a bit intimidating - this was much better. the faculty were happy to answer any questions and didn't rush you.

JG

University Hospitals Birmingham, Birmingham, United Kingdom

Very impressed.

JH

Alexandra Hospital, Redditch, United Kingdom

Very pleased with the Zoom Webinar. All the presentations were not too long and the small group sessions were extremely helpful giving a better opportunity to ask questions or have discussions, and this was also a nice break from the presentations.

CM

Letterkenny University Hospital, Letterkenny, Ireland

Very impressed. Very interactive. Respectful to participants.

RC

Sligo University Hospital, Sligo, Ireland

Individual Comments

A very well organised and presented course with ample opportunity to ask questions.

SF

Singleton Hospital, Swansea, United Kingdom

Superb in every way.

ET

CHI at Temple Street, Dublin, Ireland

Very relevant to my career.

HH

Croom Orthopaedic Hospital, Limerick, Ireland

Thoroughly enjoyed the course. It was quite intensive for the day and lots packed in to it. It was very useful and applicable to my daily scanning. A very well organised and conducted course. It was a great way of refreshing my scanning knowledge and hip anatomy. I really enjoyed it and look forward to the next course. Thank you to all those involved in organising.

RF

Sligo University Hospital, Sligo, Ireland

The course was very well organised. Registration and correspondence were very prompt and informative. All staff members were very knowledgeable, welcoming & patient. This course was definitely helped my understanding of accuracy with measurements & anatomy. Definitely beneficial in my career & diagnosis.

MW

Swansea Bay University Health Board, Singleton Hospital, United Kingdom

very professional and thorough.

RC

Sligo University Hospital, Sligo, Ireland

Well organised and good to have IT support arranged for the course due to the online nature. Found it helpful and useful for my scanning sessions.

FJ

Royal Glamorgen Hospital, Wales, United Kingdom

Was pleasantly surprised how well the course worked over Zoom. The break rooms were nice and small which was vital for them working well I think.

AS

Child Health Ireland at Temple Street, Dublin, Ireland



Doctors Academy is an UK-based International Non-Profit Organisation comprising of doctors, dentists and scientists that undertakes a diverse range of educational activities globally. The aim of the Academy is to disseminate information and exchange medical knowledge between professionals from diverse backgrounds working in a variety of healthcare settings. This is achieved by the provision of a number of attendance courses, publishing house, online resources and international events / competitions.

Courses (a selection):

Undergraduate:

- Final Year Medicine and Surgical Revision Courses
- Training the Clinical Anatomy Trainer
- Clinical Anatomy as Applied to Trauma and Emergency Medicine
- Surgical Anatomy of Important Operative Procedures
- Future Surgeons: Key Skills (RCSEd delivered)
- Structured Introduction to Surgical Skills

Postgraduate:

- MRCS Part A
- MRCEM Part A
- MRCS Part B OSCE
- DOHNS: Intensive Revision & OSCE
- Intercollegiate Basic Surgical Skills (RCSEd delivered)
- MRCP PACES Part 2
- FRCS (General Surgery) Exit Exam
- Cadaveric Ultrasound-Guided Musculoskeletal Intervention Course
- Ultrasound-Assisted Botulinum Toxin Injection for Neuromuscular Disorders
- Live Advanced Laparoscopic Colorectal Course



Forthcoming key events:

- International Medical Summer School
- International Academic and Research Conference
- World University Anatomy Challenge

Publications



publications.doctorsacademy.org

World Journal of Medical Education & Research

Peer-reviewed academic journal with ISSN.

No fee to view, read and download articles No subscription charges No submission fees No manuscript processing fee No publishing fee

No cost to read, write or publish! wimer.co.uk

Online Revision Resources

DoctorExams consists of 1000s of questions with detailed explanations in MCQ, EMQ, SBA and SAQ formats. Questions are written by the Doctors Academy group of experienced clinicians and clinical academics, with mock exams and feedback on performance included to aid a candidate's focused revision of topics. Based on past exams, these questions are carefully crafted to suit the requirements of undergraduate students & postgraduate trainees undertaking relevant speciality exams.

Resources for:

- Medical Students

- General Surgery Exams

- Dental Students

- Plastic Surgery Exams

- International Entrance Exams

- DOHNS Exams

- MRCS Exams

www.doctorexams.co.uk

www.doctorsacademy.org