





Feedback - April 2019

The Royal College of Surgeons of Edinburgh Future Surgeons: Key Skills

This one day Consultant-led course was specifically aimed at providing Medical Students in their clinical years and Junior Doctors with a structured programme to learn basic surgical skills and techniques that are common to all surgical practices. The course used animal tissue and simulation techniques to teach the participants a variety of surgical skills and techniques.

Features and Highlights:

- o Tutored and supervised by Consultant Surgeons from various disciplines.
- o Practical course with a high tutor-to-participant ratio.
- o Delivered using a series of tutor demonstrations and hands-on sessions where participants worked on animal tissue.
- o An official course of The Royal College of Surgeons of Edinburgh specifically aimed at Junior Doctors intending to pursue a career in surgery.
- o Certificate for your portfolio from The Royal College of Surgeons of Edinburgh and Doctors Academy.



Course Information	
Course Date:	6 th April 2019
Venue:	Christie Hospital, Manchester
Attendance:	19 Delegates
Aimed at:	Junior Doctors; Senior Medical Students
Course Fee:	£95.00
Run in partnership with:	
BETTER EDUCATION. BETTER HEALTH.	

Learning Outcomes:

- o To demonstrate safe practice when gowning and gloving.
- o To handle commonly used surgical instruments in a safe and effective manner.
- o To create secure 'Reef' and 'Surgeons' knots.
- o To pick up and safely drive a needle through tissue with accurate bite placement.
- o To perform an interrupted suture close to a wound.
- o To demonstrate the steps for excising a skin lesion under local anaesthesia.
- o To excise a subcutaneous cyst.
- o To drain a superficial abscess.
- o To be able to debride a traumatic wound.
- o To perform basic techniques used for laparoscopy.
- o To explain the principles of using safe diathermy.

Course Programme

0830	Registration
0850	Introduction
0900	Gowning and Gloving
0940	Handling Instruments
1015	Knot-Tying (1) • Reef Knot • Instrument Tie
1100 - 1115	Refreshment Break
1115	Knot-Tying (2)Surgeons Knot, Tie at Depth
1200	Suturing • Needle Manipulation • Interrupted Sutures • Sub-Cuticular Absorbable Sutures • Assisting • Continuous Suture
1300 - 1340	
1300 - 1340	Lunch Break
1340	Lunch Break LA Techniques, Skin Lesions and Wound Management Skin Lesions Cyst Removal Abscess Drainage and Excision Debridement
	LA Techniques, Skin Lesions and Wound Management Skin Lesions Cyst Removal Abscess Drainage and Excision
1340	 LA Techniques, Skin Lesions and Wound Management Skin Lesions Cyst Removal Abscess Drainage and Excision Debridement
1340	 LA Techniques, Skin Lesions and Wound Management Skin Lesions Cyst Removal Abscess Drainage and Excision Debridement Diathermy Laparoscopy Skills Hand-Eye Coordination Polo Mints Exercise

Faculty

Mr Roop Tandon, MBBS, FRCS

Retired Consultant Orthopaedic Surgeon Tutor - Royal College of Surgeons of Edinburgh *Course Convenor*

Mr Geoffrey Hooper, MMSc, MD, FRCS, FRCS Ed (Orth)

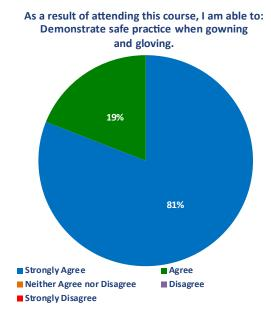
Retired Consultant Orthopaedic Surgeon Surgical Tutor - Royal College of Surgeons of Edinburgh

Dr Arnav Sahu, MBBS, MS Orthopaedics

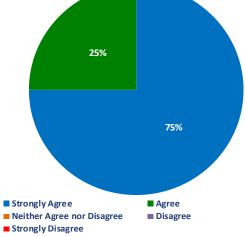
Core Trainee in Surgery Wrightington, Wigan and Leigh NHS Foundation Trust, United Kingdom

Dr David Y. Azimi, MBBS, BSc, PG Dip (Med Ed)

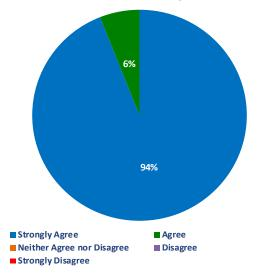
Senior House Officer in Burns and Plastic Surgery Royal Manchester Children's Hospital, Manchester, United Kingdom



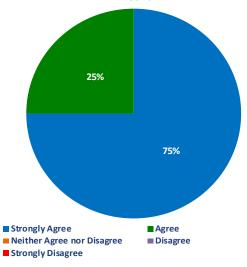
Handle commonly used surgical instruments in a safe and effective manner.



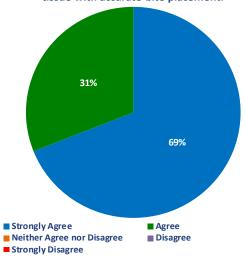
Create secure 'Reef' and 'Surgeons' knots.



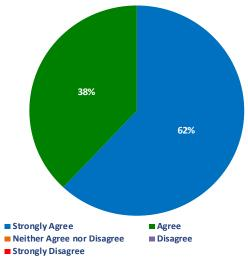




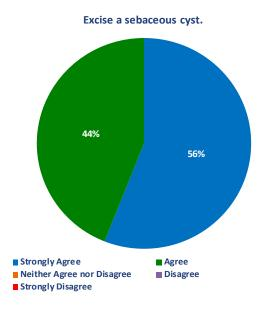
Pick up and safely drive a needle through tissue with accurate bite placement.

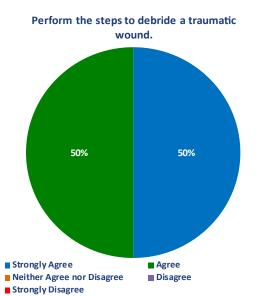


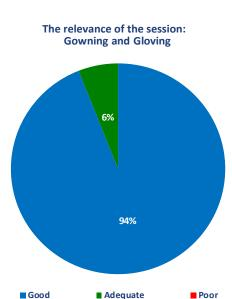




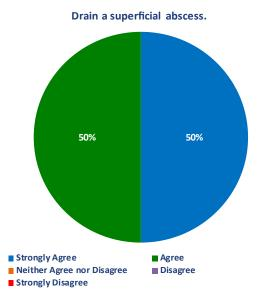




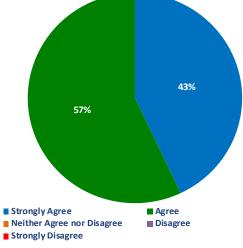


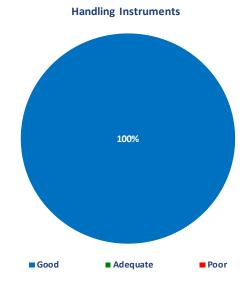


Adequate







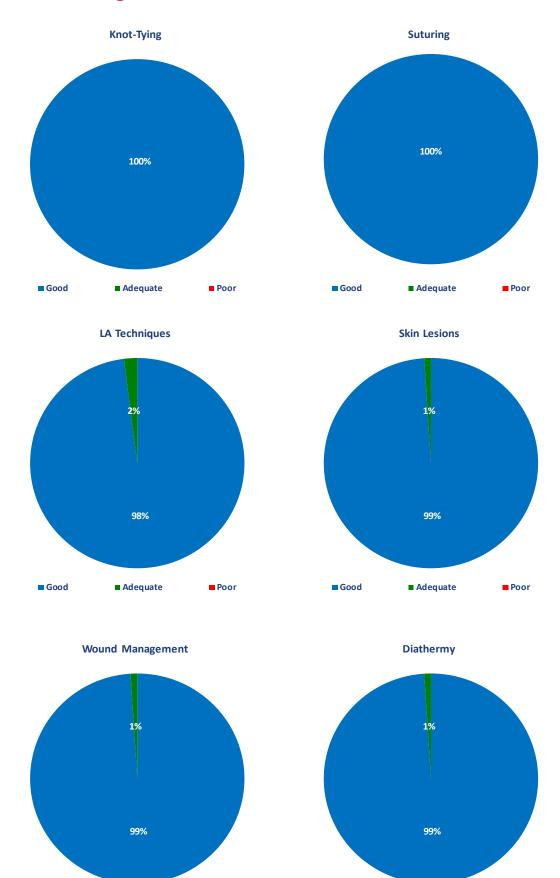


www.doctorsacademy.org

Poor

Good

Adequate



www.doctorsacademy.org

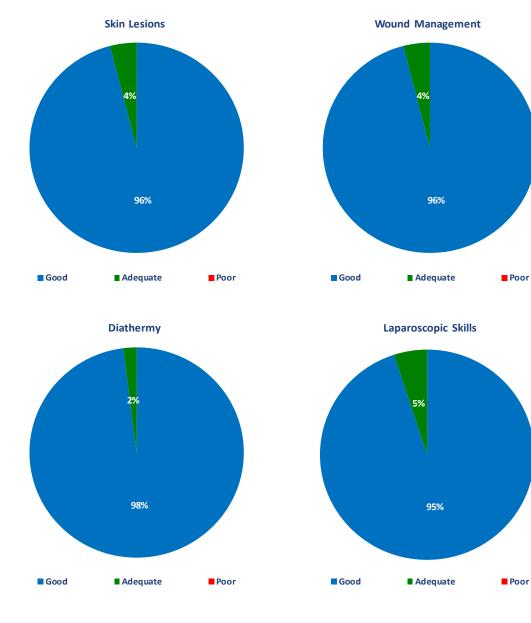
Good

Adequate

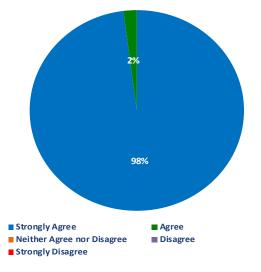
Poor

Poor

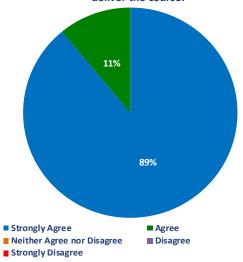


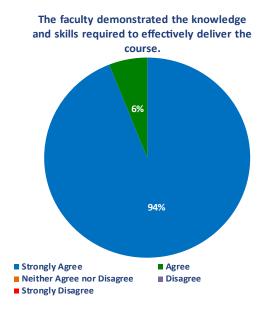


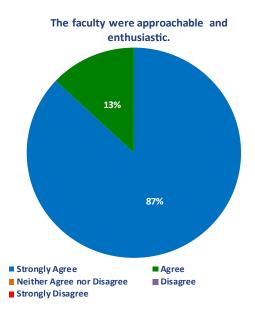
The faculty provided constructive feedback.



The number of faculty was sufficient to deliver the course.







Individual Comments

Overall, I thought the event was well organised. It ran smoothly and it was excellent when teaching the basic principles of surgery!

The two lead surgeons are obviously very passionate about the topic and their enthusiasm clearly shows. They're a credit to the organisation.

The day ran incredibly well. A big thank you to the tutors who selflessly spent their time teaching us basic surgical skills.

Overall, this was a very enjoyable course; it was extremely professional and was of great value.

This was an excellent course; it was brilliantly run, and the staff were engaging. I would highly recommend it to those entering surgery.



Doctors Academy is a UK-based International Non-Profit Organisation comprising of doctors, dentists and scientists that undertakes a diverse range of educational activities globally. The aim of the Academy is to disseminate information and exchange medical knowledge between professionals from diverse backgrounds working in a variety of healthcare settings. This is achieved by the provision of a number of attendance courses, publishing house, online resources and international events / competitions.

Courses (a selection):

Undergraduate:

- Final Year Medicine and Surgical Revision Courses
- Training the Clinical Anatomy Trainer
- Clinical Anatomy as Applied to Trauma and Emergency Medicine
- Surgical Anatomy of Important Operative Procedures
- Future Surgeons: Key Skills (RCSEd delivered)
- Structured Introduction to Surgical Skills

Postgraduate:

- MRCS Part A
- MRCEM Part A
- MRCS Part B OSCE
- DOHNS: Intensive Revision & OSCE
- Intercollegiate Basic Surgical Skills (RCSEd delivered)
- MRCP PACES Part 2
- FRCS (General Surgery) Exit Exam
- Cadaveric Ultrasound-Guided Musculoskeletal Intervention Course
- Ultrasound-Assisted Botulinum Toxin Injection for Neuromuscular Disorders
- Live Advanced Laparoscopic Colorectal Course



Forthcoming key events:

- International Medical Summer School
- International Academic and Research Conference
- World University Anatomy Challenge

Publications





publications.doctorsacademy.org

World Journal of Medical Education & Research



Peer-reviewed academic journal with ISSN.

No fee to view, read and download articles No subscription charges No submission fees No manuscript processing fee No publishing fee No cost to read, write or publish!

wjmer.co.uk

Online Revision Resources

DoctorExams consists of 1000s of questions with detailed explanations in MCQ, EMQ, SBA and SAQ formats. Questions are written by the Doctors Academy group of experienced clinicians and clinical academics, with mock exams and feedback on performance included to aid a candidate's focused revision of topics. Based on past exams, these questions are carefully crafted to suit the requirements of undergraduate students & postgraduate trainees undertaking relevant speciality exams.

Resources for:

- General Surgery Exams
- Dental Students

- Medical Students

- Plastic Surgery Exams

- DOHNS Exams

- International Entrance Exams
- MRCS Exams

www.doctorexams.co.uk