





### The Royal College of Surgeons of Edinburgh Future Surgeons: Key Skills

This one-day course was led by consultants and aimed at medical students and junior doctors who wish to pursue a career in surgery. Through the introduction of safe, basic surgical techniques which are common to all surgical practices, the course intended to provide the delegates with a structured programme in order to help them learn basic surgical skills and techniques.

#### **Features and Highlights:**

The course was tutored and supervised by consultant surgeons from various disciplines.

It was a practical course with a high tutor-to-participant ratio.

It was delivered using a series of tutor demonstrations and hands-on sessions where participants were able to work on animal tissue.

This was an official course of The Royal College of Surgeons of Edinburgh which was specifically aimed at junior doctors who intend to pursue a career in surgery.

The delegates received a certificate from The Royal College of Surgeons of Edinburgh and from Doctors Academy.



(	Course Information		
	Course date:	5 <sup>th</sup> March 2017	
	Venue:	Doctors Academy International Institute for Medical Education Cardiff	
	Attendance:	12 Delegates	
	Aimed at:	Medical Students Junior Doctors	
	Course fee:	£75.00	
	Run in partnership with:		
	DOCTORS ACADEMY BETTER EDUCATION. BETTER HEALTH.		
		<b>DOCTORS</b> ACADEMY	

#### Learning Outcomes:

- o To demonstrate safe practice when gowning and gloving.
- o To handle commonly used surgical instruments in a safe and effective manner.
- o To create secure 'Reef' and 'Surgeons' knots.
- o To pick up and safely drive a needle through tissue with accurate bite placement.
- o To perform an interrupted suture close to a wound.
- o To demonstrate the steps for excising a skin lesion under local anaesthesia.
- o To excise a subcutaneous cyst.
- o To drain a superficial abscess.
- o To be able to debride a traumatic wound.
- o To perform basic techniques used for endoscopy.
- o To explain the principles of using safe diathermy.

# Course Programme

0830	Registration	
0850	Introduction	Seminar Room
0900	Gowning and Gloving	Wet lab (demo & practice)
0940	Handling Instruments	Wet lab (demo & practice)
1015	Knot-Tying (1) • Reef knot • Instrument tie	Wet lab (demo & practice)
1100 - 1115	Refreshme	nt Break
1115	Knot-Tying (2) <ul> <li>Surgeon knot</li> </ul>	Wet lab (demo & practice)
1200	Suturing <ul> <li>Needle manipulation</li> <li>Interrupted sutures</li> <li>Sub-cuticular absorbable sutures</li> <li>Assisting</li> </ul>	Wet lab (demo & practice)
	Continuous suture	
1300 - 1340	_	reak
1300 - 1340 1340	Continuous suture	reak Wet lab (demo & practice)
	<ul> <li>Continuous suture</li> <li>Lunch B</li> <li>LA Techniques, Skin Lesions &amp;</li> <li>Wound Management</li> <li>Skin lesions</li> <li>Cyst removal</li> <li>Abscess drainage &amp; excision</li> </ul>	
1340	<ul> <li>Continuous suture</li> <li>Lunch B</li> <li>LA Techniques, Skin Lesions &amp;</li> <li>Wound Management</li> <li>Skin lesions</li> <li>Cyst removal</li> <li>Abscess drainage &amp; excision</li> <li>Debridement</li> </ul>	Wet lab (demo & practice)
1340 1440	<ul> <li>Continuous suture</li> <li>Lunch B</li> <li>LA Techniques, Skin Lesions &amp; Wound Management <ul> <li>Skin lesions</li> <li>Cyst removal</li> <li>Abscess drainage &amp; excision</li> <li>Debridement</li> </ul> </li> <li>Diathermy</li> <li>Laparoscopy Skills <ul> <li>Hand-eye co-ordination</li> <li>Polo mints exercise</li> </ul> </li> </ul>	Wet lab (demo & practice) Lecture

## Faculty

### Mr Roop Tandon, MBBS, FRCS

Retired Consultant Orthopaedic Surgeon Wolverhampton Hospital Surgical Tutor – Royal College of Surgeons of Edinburgh

### Mr Geoffrey Hooper, MMSc, MD, FRCS, FRCS Ed (Orth)

Retired Consultant Orthopaedic Surgeon St John's Hospital, Livingston, West Lothian Surgical Tutor – Royal College of Surgeons of Edinburgh

### Professor Stuart Enoch, MBBS, PGCert (Med Sci), PhD, MRCS (Edin & Eng)

Consultant in Surgical Studies Executive Director - Doctors Academy Group

**Mr David Smith, MRCS, DOHNS, FRCS (ORL-HNS)** Consultant ENT Surgeon Princess of Wales Hospital

### Assisting Faculty

**Dr Azel Botes** Surgical Trainee All Wales Deanery

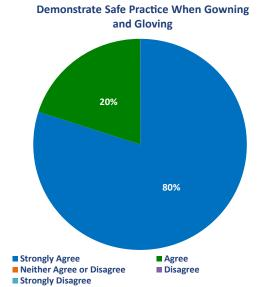
### **Organisers**

Miss Rebecca Williams Lead Coordinator Doctors Academy Group

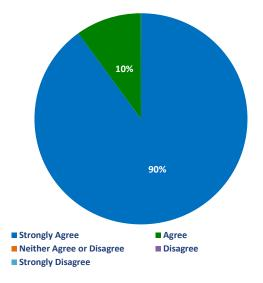
Mrs Janine Carrigan Associate Coordinator Doctors Academy Group

Mr Peter Williams Student Doctors Academy Doctors Academy Group

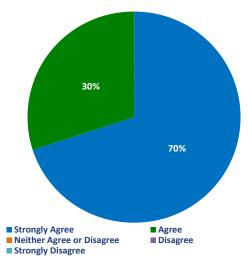
Mr Faris Hussain Third Year Medical Student Cardiff University

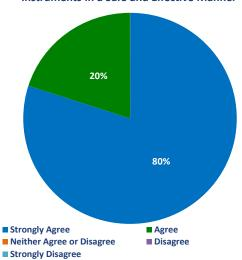


Create Secure 'Reef' and 'Surgeons' Knots

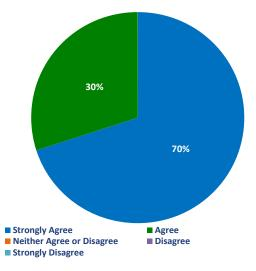




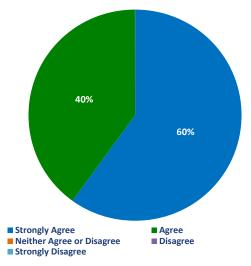




Pick Up and Safely Drive a Needle Through Tissue with Accurate Bite Placement



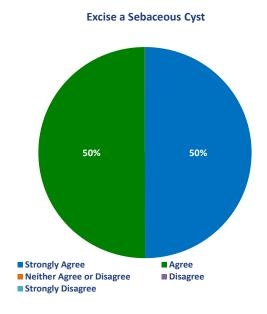
Demonstrate the Steps for Excising a Skin Lesion Under Local Anaesthesia



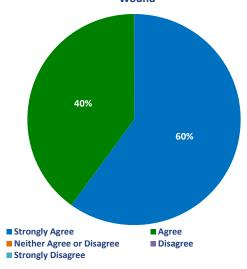
www.doctorsacademy.org

# Handle Commonly Used Surgical

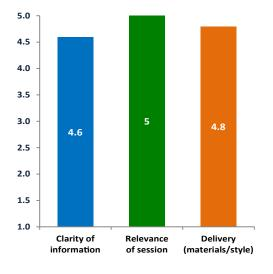
Instruments in a Safe and Effective Manner

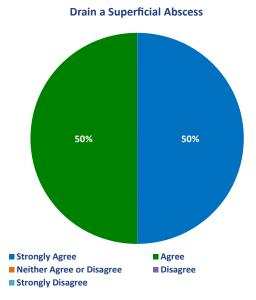




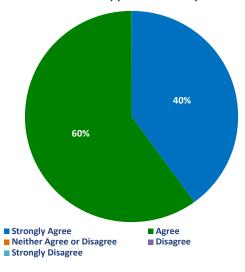








Perform Basic Techniques Used for Endoscopy and Diathermy

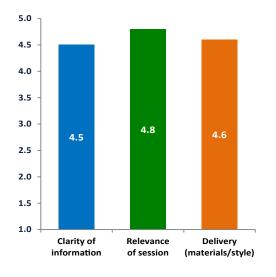


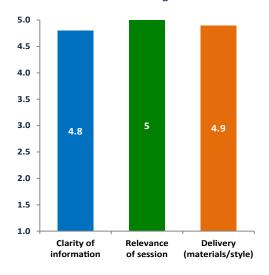
5.0 4.5 4.0 3.5 3.0 4.9 4.7 2.5 2.0 1.5 1.0 Clarity of Delivery Relevance information of session (materials/style)

**Handling Instruments** 





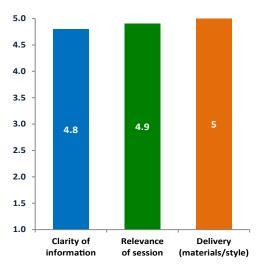


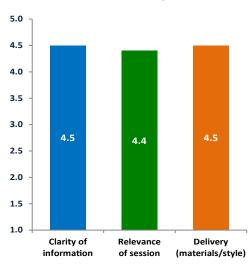




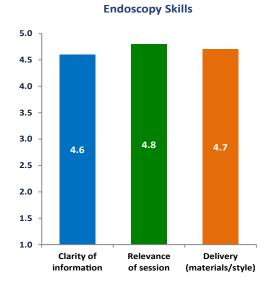


**Skin Lesions** 





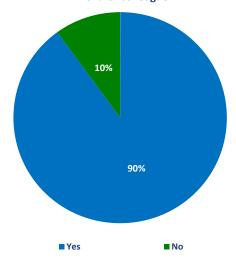
Diathermy



10% 90% 92%

Did the course meet with your expectations?

Would you recommend this course to a friend or colleague



# **Individual Comments**

- Excellent experience overall.
- It has guided me further as to which practice I require more.
- Faculty were extremely vigilant and attentive.
- The venue provided an excellent setting for the course. I will definitely recommend the course to my colleagues.
- Presentation and demonstration of knot tying was excellent.
- Perfect sized group 12 of us today so any more may have reduced the quality of our tutoring/ experience. Next time, smaller groups as this one would be ideal. Thanks!
- Very inspiring course.
- Would definitely attend any future courses.
- Very good course. Would recommend it to colleagues.



Doctors Academy is an international non-profit organisation which comprises of doctors, dentists and scientists. The aim of the Academy is to disseminate information and facilitate the exchange of medical knowledge between professionals from diverse backgrounds who work in various healthcare settings. In order to achieve this, a diverse range of educational activities are undertaken globally which are further complemented by our publishing house, online resources, and international events and competitions.

### **Courses (a selection):**

#### **Undergraduate:**

- Final Year Medicine and Surgical Revision Courses
- Training the Clinical Anatomy Trainer
- Clinical Anatomy as Applied to Trauma and Emergency Medicine
- Surgical Anatomy of Important Operative Procedures
- Future Surgeons: Key Skills (RCSEd delivered)
- Structured Introduction to Surgical Skills

#### Postgraduate:

- MRCS Part A and Part B OSCE
- MRCEM Part A
- DOHNS OSCE
- Intercollegiate Basic Surgical Skills (RCSEd delivered)
- MRCP PACES
- FRCS (General Surgery) Exit Exam
- Cadaveric Ultrasound-Guided Musculoskeletal Intervention Course
- Ultrasound-Assisted Botulinum Toxin Injection for Neuromuscular Disorders
- Live Advanced Laparoscopic Colorectal Course
- Infant Hip Ultrasound Course for Developmental Dysplasia of the Hip



#### Forthcoming Key Events:

- International Medical Summer School Manchester, 31<sup>st</sup> July to 4<sup>th</sup> August 2017
- International Academic Research Conference Manchester, 5<sup>th</sup> August 2017
- World University Anatomy Challenge Manchester, 4<sup>th</sup> August 2017

#### **Publications**





### publications.doctorsacademy.org

### World Journal of Medical Education & Research



Peer-reviewed academic journal with ISSN.

No fee to view, read and download articles No subscription charges No submission fees No manuscript processing fee No publishing fee No cost to read, write or publish!

wjmer.co.uk

### **Online Revision Resources**

DoctorExams consists of thousands of questions with detailed explanations in MCQ, EMQ, SBA and SAQ formats. The questions have been written by the Doctors Academy group of experienced clinicians and clinical academics, with mock exams and feedback on performance included to aid a candidate's focused revision of the given topics. Based on past exams, these questions have been carefully designed to meet the needs of undergraduate students and postgraduate trainees undertaking relevant speciality exams.

#### **Resources for:**

- General Surgery Exams
- Dental Students

- Medical Students

- Plastic Surgery Exams

- DOHNS Exam

- International Entrance Exams
- MRCS Exams

### doctorexams.co.uk