





The Royal College of Surgeons of Edinburgh Future Surgeons: Key Skills

This one-day course was led by consultants and aimed at junior doctors who wish to pursue a career in surgery. Through the introduction of safe, basic surgical techniques which are common to all surgical practices, the course intended to provide the delegates with a structured programme in order to help them learn basic surgical skills and techniques.

Features and Highlights:

The course was tutored and supervised by consultant surgeons from various disciplines.

It was a practical course with a high tutor-to-participant ratio.

It was delivered using a series of tutor demonstrations and hands-on sessions where participants were able to work on animal tissue.

This was an official course of The Royal College of Surgeons of Edinburgh which was specifically aimed at junior doctors who intend to pursue a career in surgery.

The delegates received a certificate from The Royal College of Surgeons of Edinburgh and from Doctors Academy.



Course Information

Course date: 24th November 2018

Venue: Arrowe Park Hospital, Wirral

Attendance: 20 Delegates

Aimed at: Junior doctors interested in

pursing a career in surgery.

Senior Medical Students also

welcome.

Course fee: £95.00

Run in partnership with:



Learning Outcomes:

- o To demonstrate safe practice when gowning and gloving.
- To handle commonly used surgical instruments in a safe and effective manner.
- o To create secure 'Reef' and 'Surgeons' knots.
- o To pick up and safely drive a needle through tissue with accurate bite placement.
- o To perform an interrupted suture close to a wound.
- o To demonstrate the steps for excising a skin lesion under local anaesthesia.
- o To excise a subcutaneous cyst.
- o To drain a superficial abscess.
- o To be able to debride a traumatic wound.
- o To perform basic techniques used for endoscopy.
- o To explain the principles of using safe diathermy.

Course Programme

0830	Registration	
0850	Introduction	Mr Geoffrey Hooper
0900	Gowning and Gloving	Mr Geoffrey Hooper
0940	Handling Instruments	Mr Paul Fisher
1015	Knot-Tying (1)Reef knotInstrument tie	Mr Geoffrey Hooper

1100 - 1115	Refreshment Break	
1115	Knot-Tying (2) • Surgeon knot	Mr Paul Fisher
1200	Suturing • Needle manipulation • Interrupted sutures • Sub-cuticular absorbable sutures • Assisting • Continuous suture	Mr Geoffrey Hooper

1300 - 1340	Lunch Break	
1340	LA Techniques, Skin Lesions & Wound Management Skin lesions Cyst removal	Mr Venkat Srinivasan
	Abscess drainage & excision	Mr Paul Fisher
	Debridement	Mr Paul Fisher
1440	Diathermy	Mr Geoffrey Hooper
1510	Laparoscopy Skills • Hand-eye co-ordination • Polo mints exercise • Sugar cubes exercise	Wet lab (Structured practice)
1610	Question and Answer Session	All Faculty
1630	Feedback and Close	

Faculty

Course Convenor

Mr Venkat Srinivasan, MBBS, FRCS Ed, FRCS (ORL)

Consultant ENT Surgeon Arrowe Park Hospital, Wirral

Faculty

Mr Geoffrey Hooper, MMSc, MD, FRCS, FRCS Ed (Orth)

Retired Consultant Orthopaedic Surgeon Surgical Tutor - Royal College of Surgeons of Edinburgh

Mr Paul Fisher, FRCS

Consultant General Surgeon Caithness General Hospital, Wick

Assisting

Dr Duncan Rutherford, MBChB

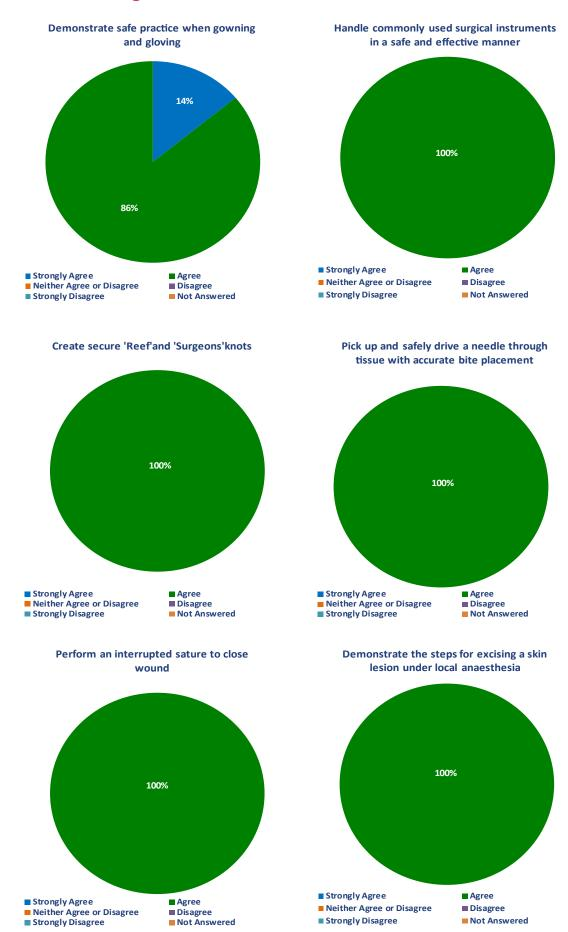
Speciality Registrar in ENT Surgery Arrowe Park Hospital, Wirral

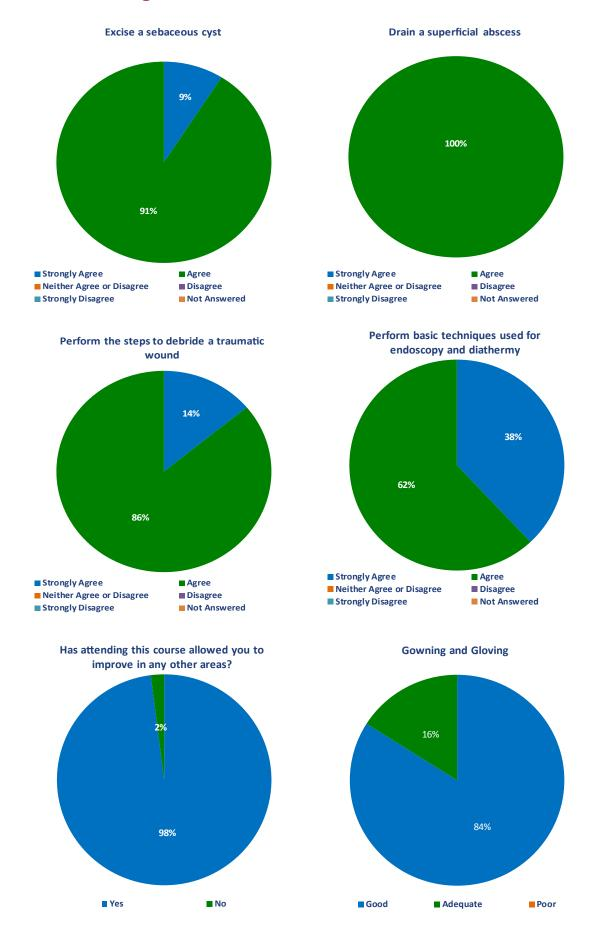
Dr Gary Masterton, MBChB

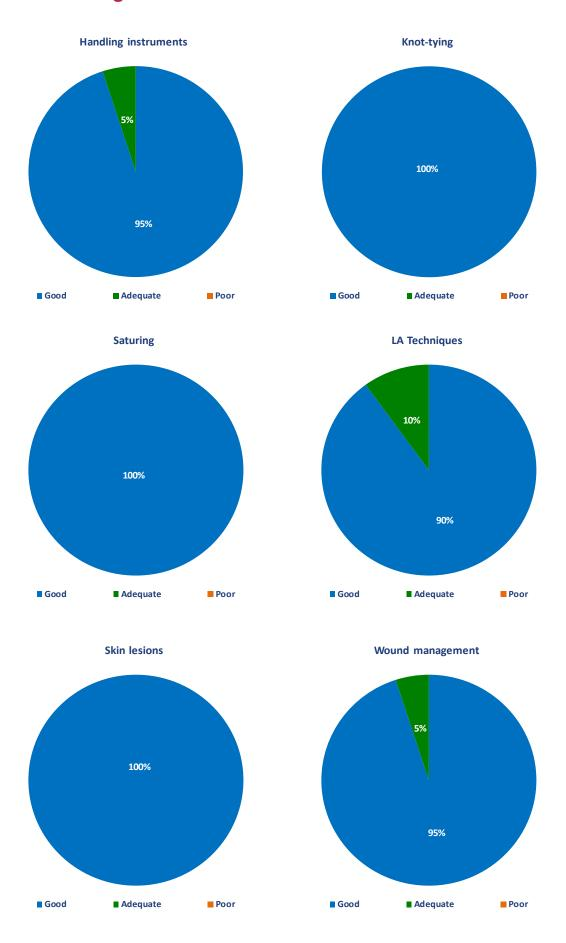
Trust Grade in Plastic Surgery
Countess of Chester Hospital, Chester

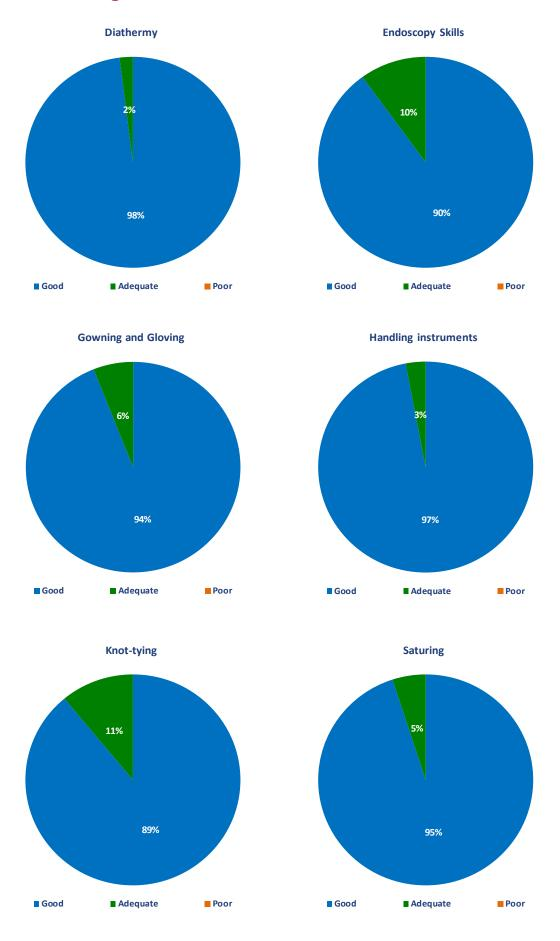
Mr Richard Siau, MBBS, MRCS

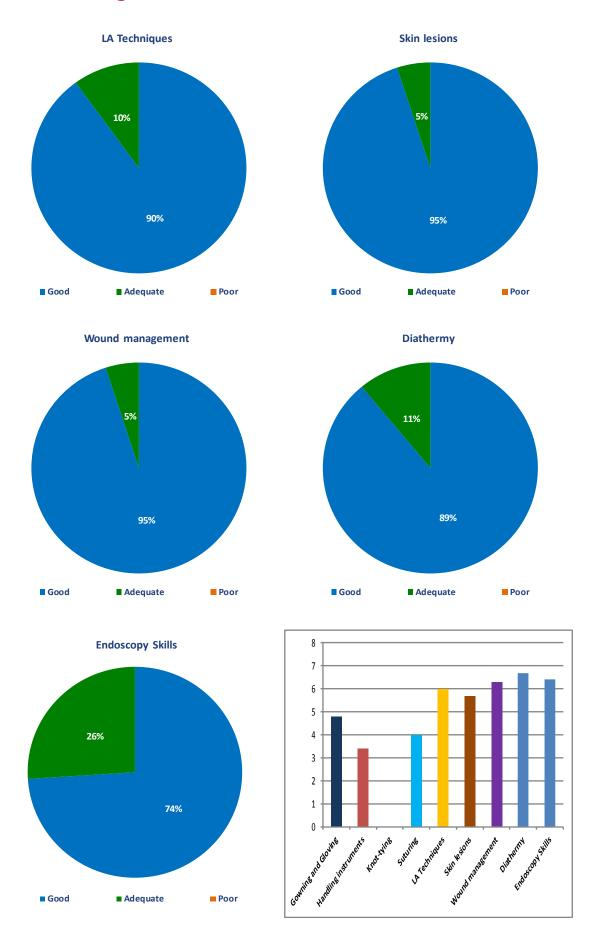
Speciality Registrar in ENT Surgery Arrowe Park Hospital, Wirral

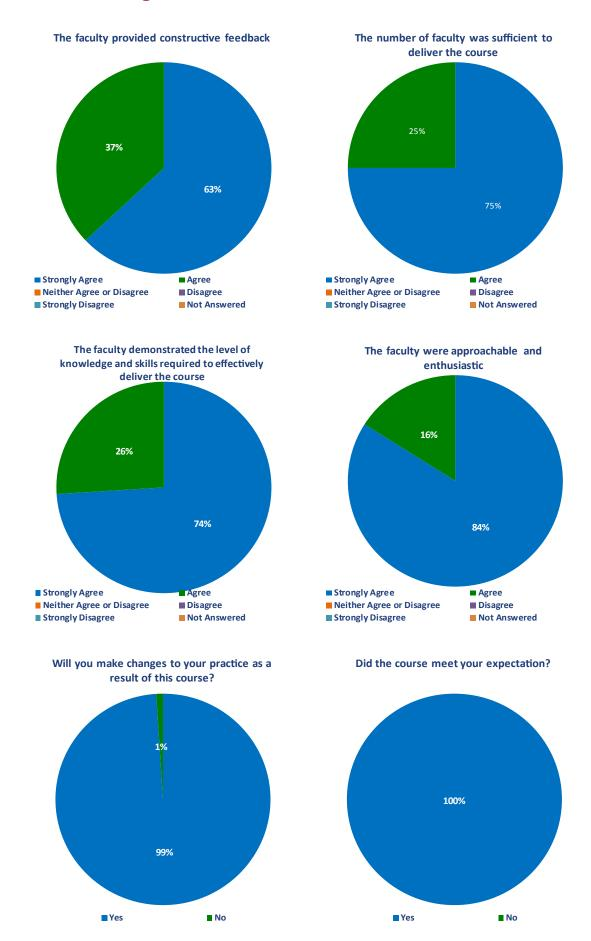


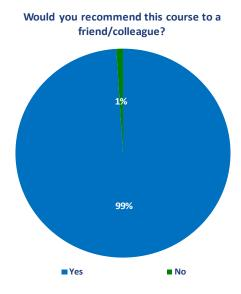


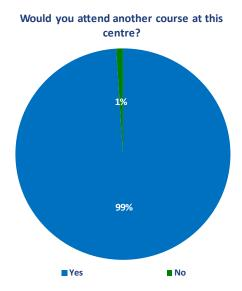












Individual Comments

- Beneficial having the projector camera demonstration before carrying out each task. Plenty of helpers if needed any advice/help. Good to practice on laparoscopic simulators as a little extra at the end.
- Good endoscopy session, feedback on suturing technique.
- Course clearly went through knot tying and suturing. Was easy to follow.
- I really appreciated the access to the videos and the material to prepare.
- Good amount of time to practice skills. Very knowledgeable and approachable faculty. Actual
 demonstrations using a visualiser, rather than pre-recorded demonstrations. Very good time
 keeping.
- Feedback was useful.
- Good faculty to delegate ratio great faculty, good teaching style and approachable.
- The course instructors were very clear, friendly, approachable and helpful. The content was very relevant.



Doctors Academy is a UK-based International Non-Profit Organisation comprising of doctors, dentists and scientists that undertakes a diverse range of educational activities globally. The aim of the Academy is to disseminate information and exchange medical knowledge between professionals from diverse backgrounds working in a variety of healthcare settings. This is achieved by the provision of a number of attendance courses, publishing house, online resources and international events/ competitions.

Courses (a selection):

Undergraduate:

- Final Year Medicine and Surgical Revision Courses
- Training the Clinical Anatomy Trainer
- Clinical Anatomy as Applied to Trauma and Emergency Medicine
- Surgical Anatomy of Important Operative Procedures
- Future Surgeons: Key Skills (RCSEd delivered)
- Structured Introduction to Surgical Skills

Postgraduate:

- MRCS Part A
- MRCEM Part A
- MRCS Part B OSCE
- DOHNS: Intensive Revision & OSCE
- Intercollegiate Basic Surgical Skills (RCSEd delivered)
- MRCP PACES Part 2
- FRCS (General Surgery) Exit Exam
- Cadaveric Ultrasound-Guided Musculoskeletal Intervention Course
- Ultrasound-Assisted Botulinum Toxin Injection for Neuromuscular Disorders
- Live Advanced Laparoscopic Colorectal Course



Forthcoming key events:

- International Medical Summer School
- International Academic and Research Conference
- World University Anatomy Challenge

Publications



publications.doctorsacademy.org

World Journal of Medical Education & Research



Peer-reviewed academic journal with ISSN.

No fee to view, read and download articles No subscription charges No submission fees No manuscript processing fee No publishing fee No cost to read, write or publish!

wjmer.co.uk

Online Revision Resources

DoctorExams consists of 1000s of questions with detailed explanations in MCQ, EMQ, SBA and SAQ formats. Questions are written by the Doctors Academy group of experienced clinicians and clinical academics, with mock exams and feedback on performance included to aid a candidate's focused revision of topics. Based on past exams, these questions are carefully crafted to suit the requirements of undergraduate students & postgraduate trainees undertaking relevant speciality exams.

Resources for:

- Medical Students

- General Surgery Exams

- Dental Students

- Plastic Surgery Exams

- International Entrance Exams

- DOHNS Exams

- MRCS Exams

www.doctorexams.co.uk

www.doctorsacademy.org