

Intensive Revision Course for MRCS Part A Exam

Feedback - December 2013

Intensive Revision Course for MRCS Part A Exam

Delivered by faculty from the highly acclaimed and reputed Cardiff MRCS OSCE courses, this course was suitable for candidates appearing for the Intercollegiate MRCS Part A exam with one of the Royal College of Surgeons of Great Britain and Ireland.

In the MRCS Part A exam, candidates are expected to demonstrate sufficient knowledge and sound understanding of the application of key basic sciences in surgery. This intensive one-day revision course provided the delegates with an overview of essential applied clinical anatomy, basic physiological principles, principles of surgery, and the rationale behind requesting investigations and instituting management for common surgical conditions and emergencies. In addition to interactive lectures and small group teaching, demonstrations of topographic anatomy were made to emphasise functional and clinical anatomy as tested in the exam. The course taking into consideration the recent changes to the curriculum.

Course Information	
Course date:	14 th December 2013
Venue:	Education Centre, Christie Hospital, Manchester
Attendance:	7 Delegates
Aimed at:	FY1 FY2 CT1 CT2
Course fee:	£145

Delegates that attended this course also received FREE online access to MRCS Part A practice exam questions for a six month period at:

www.doctorexams.co.uk

Online access provided immediately upon confirmation of a place.



Course Programme

0830 - 0840	Registration
0840 - 0850	Introduction
0850 - 0920	Pre-course assessment
0920 - 0950	Brachial plexus, arm, shoulder, scapula, back, rotator cuff and cubital fossa
0950 - 1020	Cubital fossa, forearm, flexor retinaculum and hand
1020 - 1040	Management of burns
1040 - 1100	Fundamentals of wound healing
1100 - 1120	Break for refreshments
1120 - 1135	Neck
1135 - 1150	Scalp and face
1150 - 1210	Mediastinum, Heart, Lungs and Diaphragm
1210 - 1230	Thoracic wall; Vascular anatomy of thorax, head and neck and thorax
1230 - 1300	Post-operative management
1300 - 1345	Lunch
1345 - 1400	Local anaesthetics
1400 - 1430	Tumours of colon and prostate
1430 - 1500	Tumour of thyroid and breast
1500 - 1520	Skin Cancers
1520 - 1545	Ulcers and Vascular Pathology
1545 - 1600	Break for refreshments

Course Programme

- **1600 1620** Transpyloric plane, anterior abdominal wall and inguinal region
- 1620 1645 Abdominal and pelvic anatomy
- 1645 1700 Lumbar and lumbosacral plexus
- 1700 1730 Femoral triangle, thigh, popliteal fossa; Lower leg, ankle and foot
- 1730 1815 Trauma and head injury
- 1815 1900 Critical care physiology
- 1900 End of Course

Faculty

Dr Alan Watson, BSc, PhD Reader in Anatomy and Neuroanatomist University of Cardiff

Ms Clare Carpenter, BSc (Anat), MB BCh, MRCS (Eng), MD, FRCS (T&O) Consultant Paediatric Orthopaedic Surgeon University Hospital of Wales, Cardiff

Mr Edmund Leung, DMedSci, MRCS, FRCS Consultant General Surgeon Hereford County Hospital

Mr Kevin Conway, MB BCh, MD, FRCS (Gen Surg) Consultant Vascular Surgeon

Royal Glamorgan Hospital

Dr Paul Morgan, FRCA

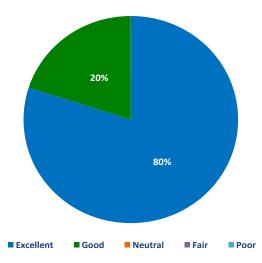
Consultant Intensivist University Hospital of Wales, Cardiff

Professor Stuart Enoch, MBBS, MRCSEd, MRCS (Eng), PGCert (Med Sci), PhD

Professor, Higher Surgical Education Doctors Academy

Miss Yan Mei Goh, MBChB, MRCS, PGDip Clin Ed. PhD Research Fellow - Imperial College London Specialist Registrar in General Surgery - Oxford Deanery

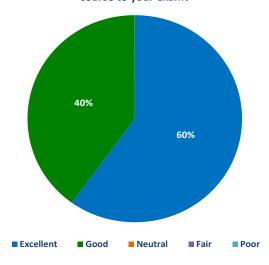
How was the content of the course?



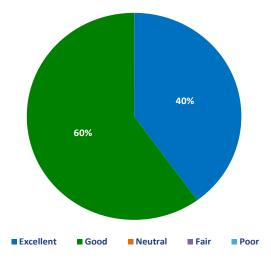
40% 60% Excellent Good Neutral Fair Poor

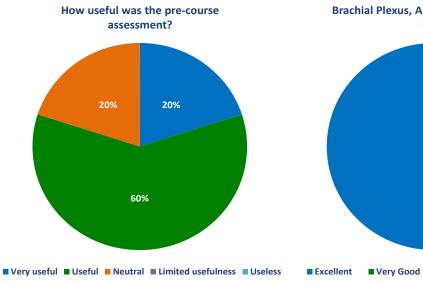
How was the clarity of presentations?

How would you rate the relevance of the course to your exam?

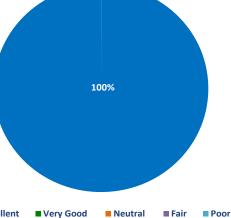


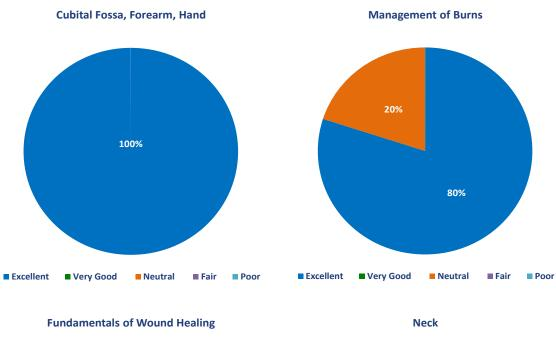
How would you rate the general academic standard of the lecturers?

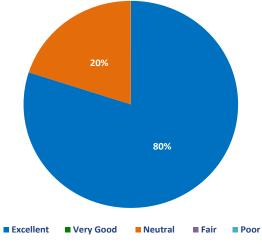


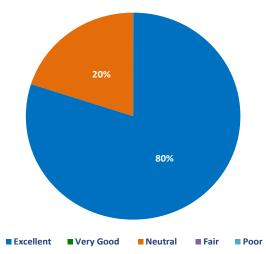


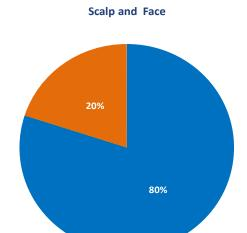












Neutral

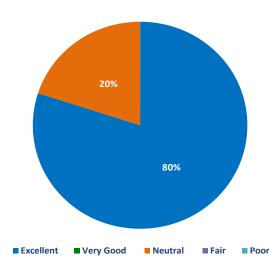
Fair

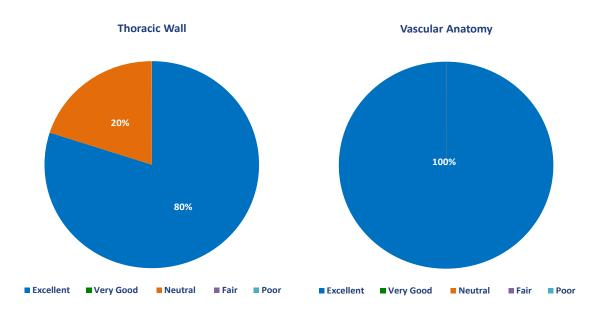
Poor

Excellent

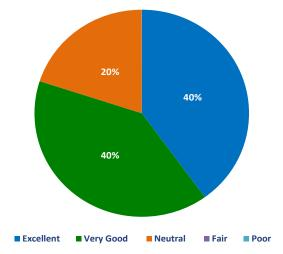
Very Good

Mediastinum, Heart, Lungs and Diaphragm

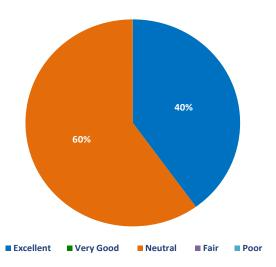




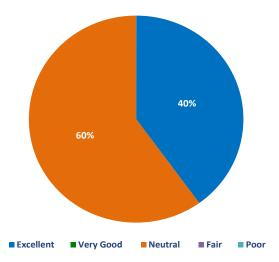
Post-Operative Management



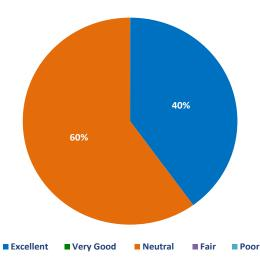




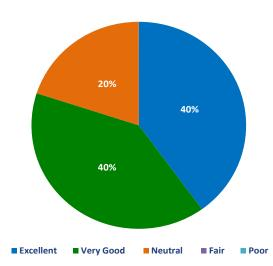
Local Anaesthetics



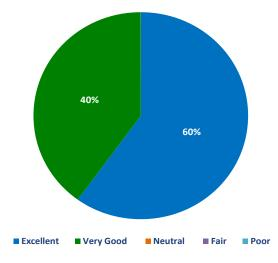
Tumour of Thyroid and Breast



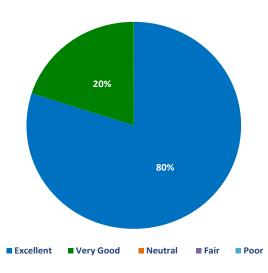
Tumour of Thyroid and Breast

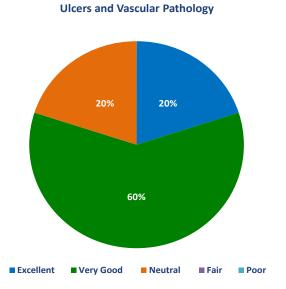


Anterior Abdominal Wall/Inguinal Region

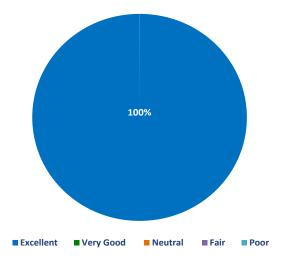




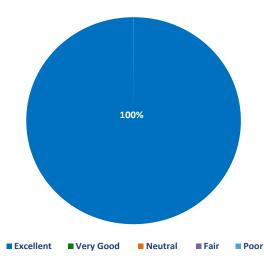


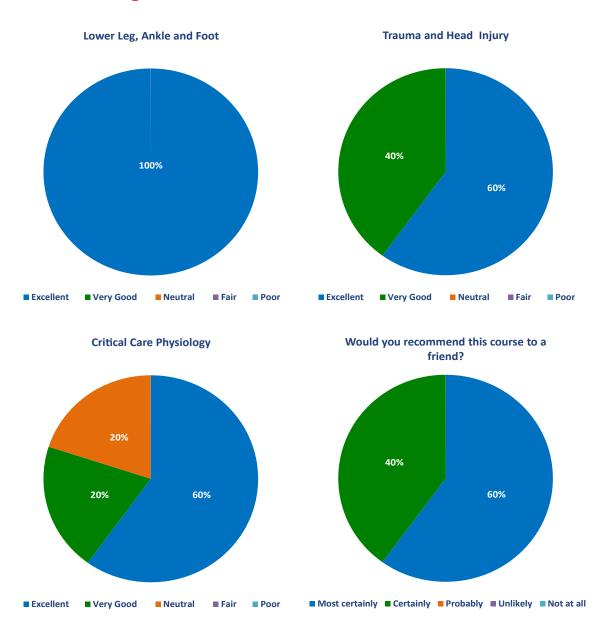


Abdominal and Pelvic Anatomy

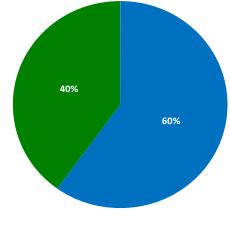


Femoral Triangle, Thigh, Popliteal fossa









Most certainly Certainly Probably Unlikely Not at all

Individual Comments

I enjoyed the course very much. Thanks for the effort.

Dr Anfal Al Majidi Tawam Hospital, Al Ain, United Arab Emirates

Very focused and well organised.

Dr Bharathi Subramanian Leighton Hospital, Crewe, United Kingdom

The anatomy was taught very well and it was relevant to what comes up in the exam.

Dr Yousar Jafar Whiston Hospital, Prescot, United Kingdom

One of the best courses I have been on. Topics were taught by people who really understood the subjects and who could teach them well.

Dr Nicole Abdul Royal Victoria Infirmary, Newcastle Upon Tyne, United Kingdom

Very good.

Dr Bharathi Subramanian Leighton Hospital, Crewe, United Kingdom



Doctors Academy is an UK-based International Non-Profit Organisation comprising of doctors, dentists and scientists that undertakes a diverse range of educational activities globally. The aim of the Academy is to disseminate information and exchange medical knowledge between professionals from diverse backgrounds working in a variety of healthcare settings. This is achieved by the provision of a number of attendance courses, publishing house, online resources and international events/ competitions.

Courses (a selection):

Undergraduate:

- Final Year Medicine and Surgical Revision Courses
- Training the Clinical Anatomy Trainer
- Clinical Anatomy as Applied to Trauma and Emergency Medicine
- Surgical Anatomy of Important Operative Procedures
- Future Surgeons: Key Skills (RCSEd delivered)
- Structured Introduction to Surgical Skills

Postgraduate:

- MRCS Part A
- MRCEM Part A
- MRCS Part B OSCE
- DOHNS: Intensive Revision & OSCE
- Intercollegiate Basic Surgical Skills (RCSEd delivered)
- MRCP PACES Part 2
- FRCS (General Surgery) Exit Exam
- Cadaveric Ultrasound-Guided Musculoskeletal Intervention Course
- Ultrasound-Assisted Botulinum Toxin Injection for Neuromuscular Disorders
- Live Advanced Laparoscopic Colorectal Course



Forthcoming key events:

- International Medical Summer School Manchester, 1st - 5th August 2016
- International Academic and Research Conference Manchester, 6th August 2016
- World University Anatomy Challenge Manchester, 5th August 2016

Publications





publications.doctorsacademy.org

World Journal of Medical Education & Research



Peer-reviewed academic journal with ISSN.

No fee to view, read and download articles No subscription charges No submission fees No manuscript processing fee No publishing fee No cost to read, write or publish!

wjmer.co.uk

Online Revision Resources

DoctorExams consists of 1000s of questions with detailed explanations in MCQ, EMQ, SBA and SAQ formats. Questions are written by the Doctors Academy group of experienced clinicians and clinical academics, with mock exams and feedback on performance included to aid a candidate's focused revision of topics. Based on past exams, these questions are carefully crafted to suit the requirements of undergraduate students & postgraduate trainees undertaking relevant speciality exams.

Resources for:

- General Surgery Exams
- Dental Students

- Medical Students

- Plastic Surgery Exams

- DOHNS Exams

- International Entrance Exams
- MRCS Exams

www.doctorexams.co.uk