



MRCS Part A Course: Basic Sciences and Clinical Application

Basic science subjects such as anatomy, physiology, pathology and microbiology are the principal components for developing a strong foundation for surgical training and for the understanding of its clinically applied aspects such as surgical anatomy and critical care physiology. As such, these subjects form an integral part in the MRCS A exam.

This two-day course provided the attendee with an overview of basic physiological principles, consolidated the candidate's core and applied surgical knowledge in anatomy and relevant pathology, and provided a focused revision of pertinent topics as tested in the exam.

The course was structured into two distinct but related days. During the first day the emphasis was on basic and applied pathology, basic physiology and critical care, principles of surgery and clinical topics. The second day predominately featured topics on basic and surgically applied anatomy, and its related pathology. Microbiology pertinent to MRCS A was also covered during day two. It was advised that candidates attend both days of the course to obtain full benefit but if they were particularly strong in the topics on day one or day two they had the option of attending just one day of the course.

Candidates who attended this course received full access to MRCS Part A online educational resources from www.doctorexams.co.uk for a 4 month period. This resource contains 100s of SBA and EMQ questions for practice. In addition, they also received full access to all presentations via a secure, online link. All these benefits and privileges were included within the course fee.



Course Information

Course date: 20th, 21st and 22nd July 2018

Venue: School of Biosciences,

Cardiff University,

Cardiff

Attendance: 43 Delegates

Aimed at: Trainees preparing for MRCS

Part A Examination

Faculty: Surgeons

Course fee: £ 375.00



Course Programme

Day 1
SURGICAL AND APPLIED ANATOMY, AND SYSTEM SPECIFIC PATHOLOGY

0830 - 0840	Registration
0840 - 0850	Introduction and format of the Exam
0850 - 1030	Brachial plexus, arm, shoulder, scapula, back and rotator cuff (includes upper limb nerve injuries, palsies and shoulder pathologies)
1030 - 1110	Cubital fossa, forearm, flexor retinaculum and hand (includes carpal tunnel syndrome, ulnar nerve palsies, hand pathologies)
1110 - 1130	Break for refreshments
1130 - 1230	Thoracic wall; Mediastinum; Heart; Lungs; Oesophagus; Diaphragm
1230 - 1300	Vascular anatomy of thorax, head and neck and thorax (includes vascular access and chest drain insertion); Vascular Pathologies of Neck and Thorax
1300 - 1340	Lunch
1340 - 1420	Transpyloric plane, anterior abdominal wall and inguinal region (includes hernia and scrotal swellings)
1420 - 1440	Abdominal anatomy; Hollow and Solid Organs (includes bowel pathologies, colon cancer and segmental bowel resections)
1440 - 1530	Pelvis and Perineum
1530 - 1550	Break for refreshments
1550 - 1630	Lumbar and lumbosacral plexus
1630 - 1715	Femoral triangle, thigh, popliteal fossa; Lower leg, ankle and foot (includes lower limb nerve injuries, palsies, compartment syndrome and ankle injuries)
1715 - 1830	Revision of Day 1 and Sample Questions
1830	End of Day 1

Course Programme

Day 2
HEAD AND NECK ANATOMY, AUTONOMOUS NERVOUS SYSTEM, MICROBIOLOGY,
CANCER PATHOLOGY, GENETICS AND STATISTICS

0830 - 1040 Skull base, Head, Scalp and Face; Surgical Pathologies of the Head and Face (includes parotid tumours)

	(molados paroda tamos.io)
1040 - 1100	Break for refreshments
1100 - 1230	Neck, Thyroid, Larynx, Pharynx, Tongue; Surgical Pathologies of the Neck
1230 - 1300	Autonomous Nervous System
1300 - 1345	Lunch
1345 - 1445	Essential topics in Microbiology, Tuberculosis and Necrotising Fasciitis
1445 - 1530	Statistics and its Surgical Application
1530 - 1550	Break for refreshments
1550 - 1630	Cancer pathology (Brain, Oesophagus and Lung)
1630 - 1700	Genetics and Inheritance Patterns
1700 - 1800	Revision of Days 1 and 2, and Sample Questions
1800	End of Day 2

Course Programme

Day 3
GENERAL PATHOLOGY, BENIGN AND MALIGNANT TUMOURS, PRINCIPLES OF SURGERY,
AND APPLIED SURGICAL SCIENCES

0830 - 0930	Management of Trauma; ATLS Principles; Head Injury; Neurophysiology
0930 - 1000	Basic and General Pathology
1000 - 1025	Cardiorespiratory physiology
1025 - 1055	Pre-operative Assessment
1055 - 1115	Post-operative Complications and Management
1115 - 1135	Break for refreshments
1140 - 1210	Fundamentals of Wound Healing; Reconstructive and Plastic Surgery
1210 - 1245	Principles of Local Anaesthetics; Tourniquets; Diathermy; Laparoscopic Surgery
1245 - 1300	Sutures, Suture Materials and Needles
1300 - 1340	Lunch
1300 - 1340 1345 - 1415	Lunch Management of Burns
1345 - 1415	Management of Burns
1345 - 1415 1415 - 1500	Management of Burns Lumps and Benign Lesions; Ulcers; Vascular Pathologies and Vascular Surgery
1345 - 1415 1415 - 1500 1500 - 1530	Management of Burns Lumps and Benign Lesions; Ulcers; Vascular Pathologies and Vascular Surgery Cancers of Thyroid and Breast
1345 - 1415 1415 - 1500 1500 - 1530 1530 - 1550	Management of Burns Lumps and Benign Lesions; Ulcers; Vascular Pathologies and Vascular Surgery Cancers of Thyroid and Breast Break for refreshments
1345 - 1415 1415 - 1500 1500 - 1530 1530 - 1550 1550 - 1620	Management of Burns Lumps and Benign Lesions; Ulcers; Vascular Pathologies and Vascular Surgery Cancers of Thyroid and Breast Break for refreshments Melanoma and Testicular Cancers

Faculty

Dr Alan Watson, BSc, PhD

Reader in Anatomy and Neuroanatomist

University of Cardiff

Ms Clare Carpenter, BSc (Anat), MB BCh, MRCS (Eng), MD, FRCS (T&O) Consultant Paediatric Orthopaedic Surgeon

University Hospital of Wales, Cardiff

Mr Edmund Leung, DMedSci, MRCS, FRCS

Consultant General Surgeon

Hereford County Hospital

Mr Kevin Conway, MB BCh, MD, FRCS (Gen Surg)

Consultant Vascular Surgeon

Royal Glamorgan Hospital

Dr Paul Morgan, FRCA

Consultant Intensivist

University Hospital of Wales, Cardiff

Professor Stuart Enoch, MBBS, MRCSEd, MRCS (Eng), PGCert (Med Sci), PhD

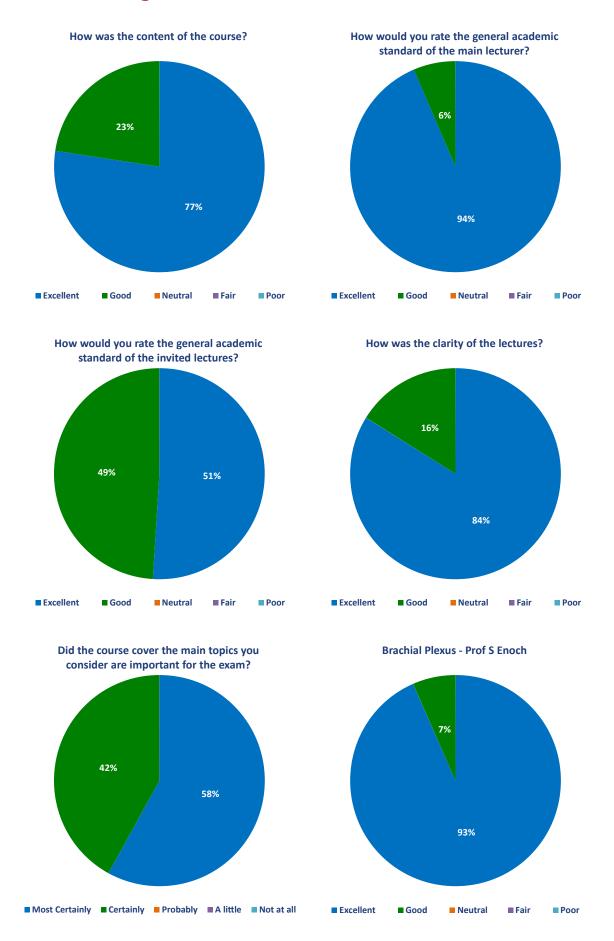
Professor, Higher Surgical Education

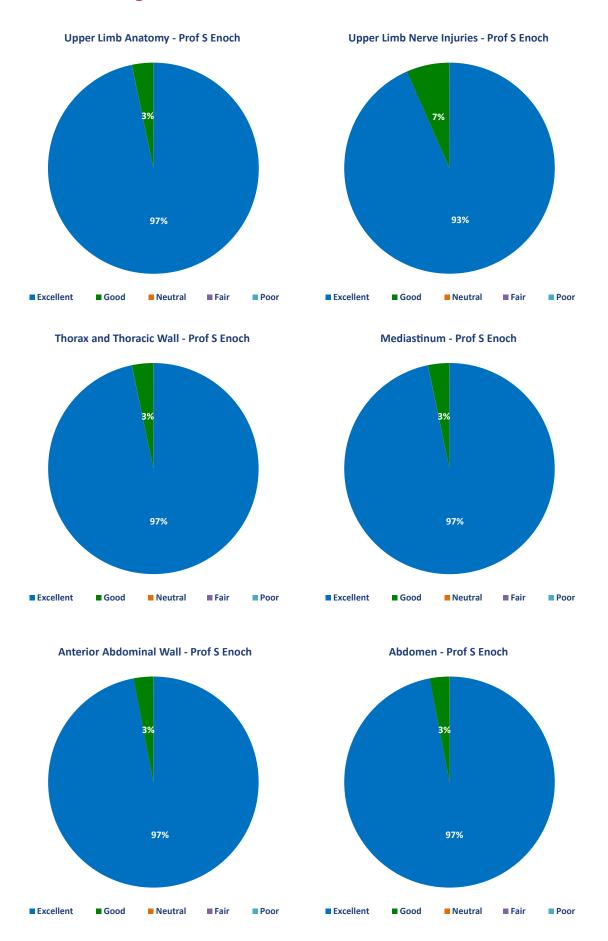
Doctors Academy

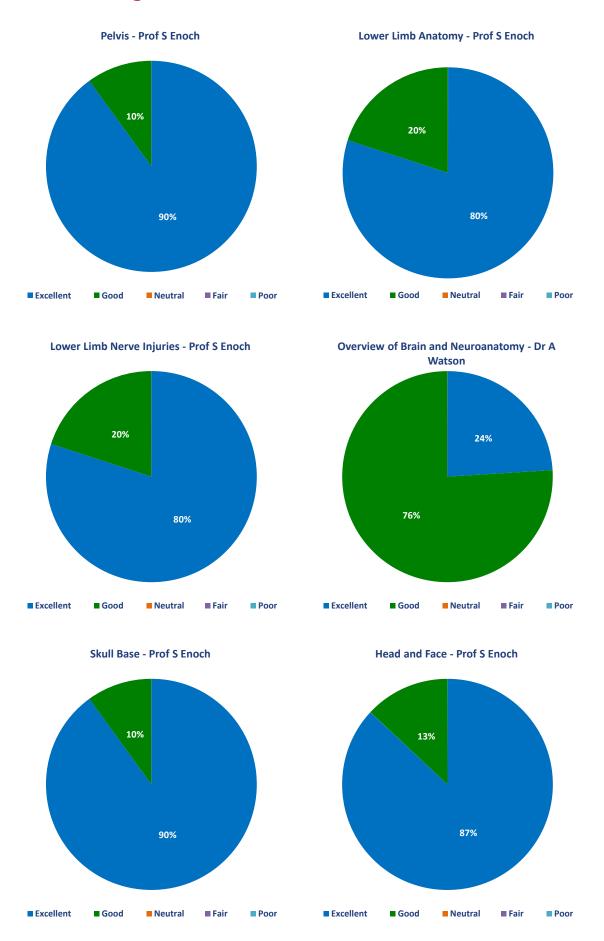
Miss Yan Mei Goh, MBChB, MRCS, PGDip Clin Ed.

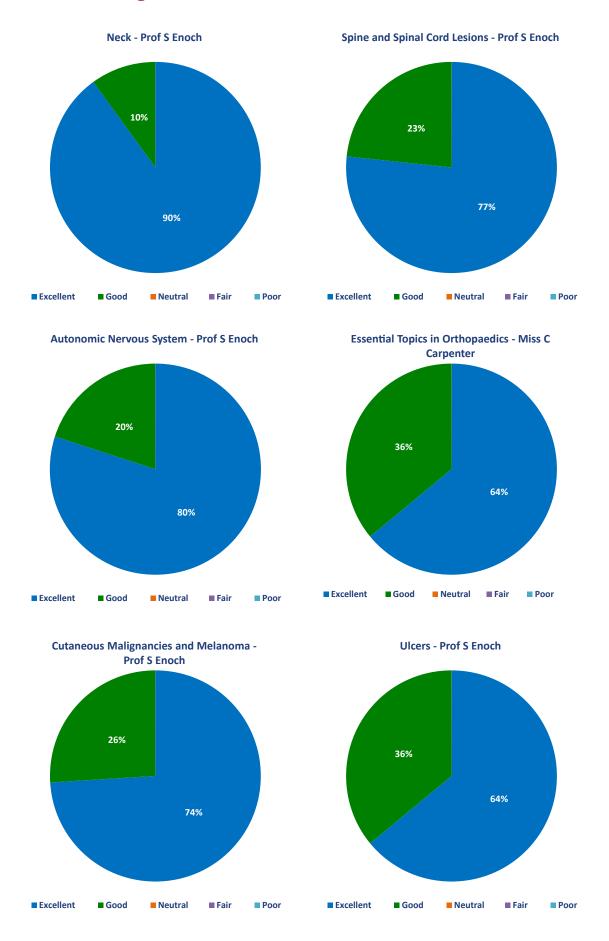
PhD Research Fellow - Imperial College London

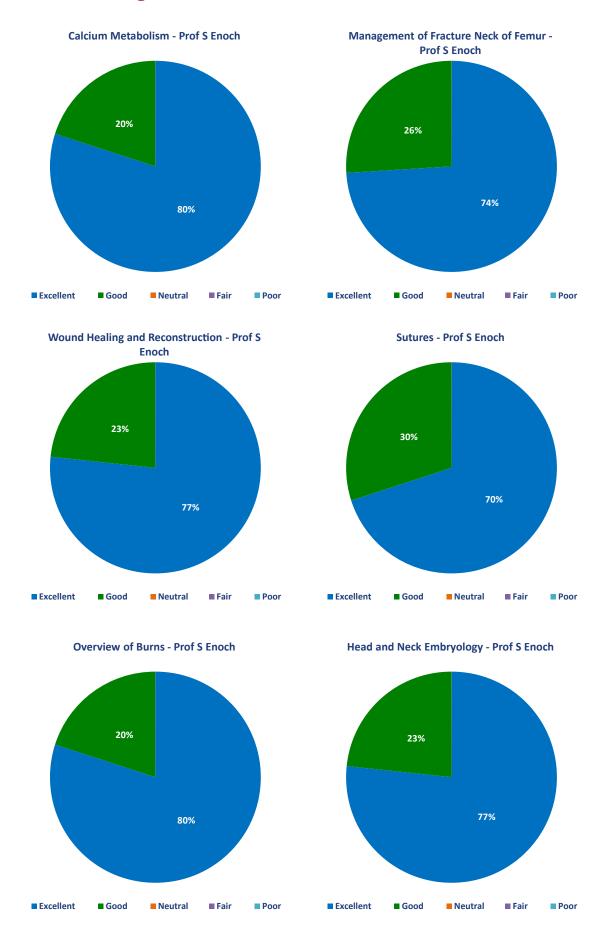
Specialist Registrar in General Surgery - Oxford Deanery



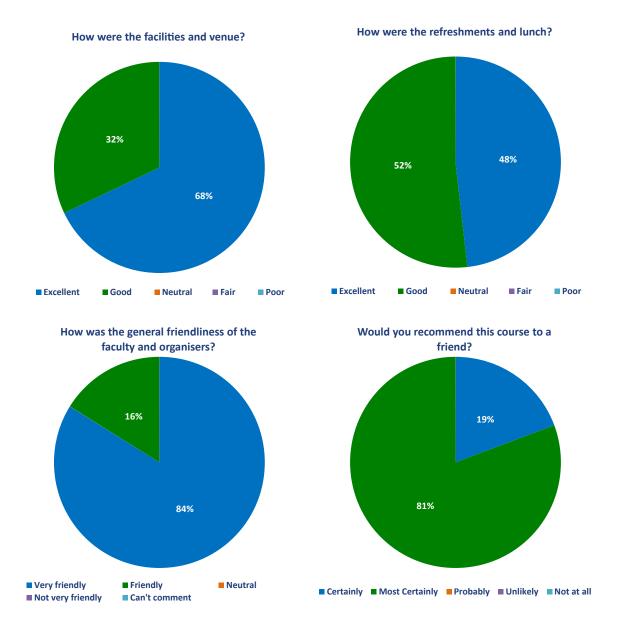


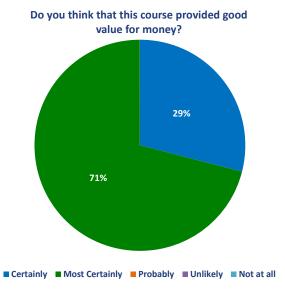












Individual Comments



Individual Comments

Incredible course. I really liked how we focussed on what was important to know at both part A and part B. This helped tailor my revision more efficiently. The Pathology questions were probably the weakest point of the 2 days - one of the students quite rightly asked for more of a breakdown for each question as we worked through them for them to be useful.

AC Southampton General Hospital, Southampton Really useful. OB Royal United Hospital, Bath Overall excellent course. Well organised and very very relevant and focused for exam. NI University Hospitals of Leicester NHS, United Kingdom, Europe Great teaching and revision of relevant subjects, especially Anatomy. MK Frimley Park Hospital, Frimley Professional and competent. RT Wexford General Hospital, Ireland I think this was very useful for me. It broke down each major topic. MQ Blackpool Victoria Hospital, Blackpool Fantastic. RK Royal United Hospital, Bath I felt this course was highly relevant to exams - it showed me exactly what I needed to focus on to ensure I can do the best I can as well as very good exam revision techniques! NV South Warwickshire NHS Foundation Trust, United Kingdom, Europe Amazing. AM

Bedford Hospital NHS Trust, United Kingdom, Europe

Individual Comments

Very good thank you.

RK

University Hospital Southampton NHS, United Kingdom, Europe

Excellent.

HW

Cheltenham General Hospital, Cheltenham



Doctors Academy is a UK-based International Non-Profit Organisation comprising of doctors, dentists and scientists that undertakes a diverse range of educational activities globally. The aim of the Academy is to disseminate information and exchange medical knowledge between professionals from diverse backgrounds working in a variety of healthcare settings. This is achieved by the provision of a number of attendance courses, publishing house, online resources and international events/ competitions.

Courses (a selection):

Undergraduate:

- Final Year Medicine and Surgical Revision Courses
- Training the Clinical Anatomy Trainer
- Clinical Anatomy as Applied to Trauma and Emergency Medicine
- Surgical Anatomy of Important Operative Procedures
- Future Surgeons: Key Skills (RCSEd delivered)
- Structured Introduction to Surgical Skills

Postgraduate:

- MRCS Part A
- MRCEM Part A
- MRCS Part B OSCE
- DOHNS: Intensive Revision & OSCE
- Intercollegiate Basic Surgical Skills (RCSEd delivered)
- MRCP PACES Part 2
- FRCS (General Surgery) Exit Exam
- Cadaveric Ultrasound-Guided Musculoskeletal Intervention Course
- Ultrasound-Assisted Botulinum Toxin Injection for Neuromuscular Disorders
- Live Advanced Laparoscopic Colorectal Course



Forthcoming key events:

- International Medical Summer School Manchester, 6th to 10th August 2018
- International Academic and Research Conference Manchester, 11th August 2018
- World University Anatomy Challenge Manchester, 9th and 10th August 2018

Publications



publications.doctorsacademy.org

World Journal of Medical Education & Research

Peer-reviewed academic journal with ISSN.

No fee to view, read and download articles No subscription charges No submission fees No manuscript processing fee No publishing fee No cost to read, write or publish!

wjmer.co.uk

Online Revision Resources

DoctorExams consists of 1000s of questions with detailed explanations in MCQ, EMQ, SBA and SAQ formats. Questions are written by the Doctors Academy group of experienced clinicians and clinical academics, with mock exams and feedback on performance included to aid a candidate's focused revision of topics. Based on past exams, these questions are carefully crafted to suit the requirements of undergraduate students & postgraduate trainees undertaking relevant speciality exams.

Resources for:

- Medical Students

- General Surgery Exams

- Dental Students

- Plastic Surgery Exams

- International Entrance Exams

- DOHNS Exams

- MRCS Exams

www.doctorexams.co.uk

www.doctorsacademy.org