



MRCS Part A Course: Basic Sciences and Clinical Application

Basic science subjects such as anatomy, physiology, pathology and microbiology are the principal components for developing a strong foundation for surgical training and for the understanding of its clinically applied aspects such as surgical anatomy and critical care physiology. As such, these subjects form an integral part in the MRCS A exam.

This two-day course provided the attendee with an overview of basic physiological principles, consolidated the candidate's core and applied surgical knowledge in anatomy and relevant pathology, and provided a focused revision of pertinent topics as tested in the exam.

The course was structured into two distinct but related days. On day 1, the emphasis was on basic and applied pathology, basic physiology and critical care, principles of surgery and clinical topics. Day 2 predominately featured topics on basic and surgically applied anatomy, and its related pathology. Microbiology pertinent to MRCS A was also covered on day 2. It was advised that candidates attend both days of the course to obtain full benefit but if they were particularly strong in the topics on day 1 or day 2, then they had the option of attending just one day of the course.

Candidates who attended this course received full access to MRCS Part A online educational resources from www.doctorexams.co.uk for a 4 month period. This resource contains 100s of SBA and EMQ questions for practice. In addition, they also received full access to all presentations via a secure, online link. All these benefits and privileges were included within the course fee.



Course Information

Course date: 12th and 13th November 2016

Venue: Education Centre, 2nd Floor

Christie Hospital Manchester

Attendance: 20 Delegates

Aimed at: Medical Students

Foundation Year Doctors

Faculty: Surgeons

Course fee: Student £260.00



Course Programme

Day 1
SURGICAL PATHOLOGY, PRINCIPLES OF SURGERY AND APPLIED SURGICAL SCIENCES

0930 - 0945	Registration and Coffee
0945 - 1000	Format of MRCS Exam and Preparation
1000 - 1045	Management of Trauma
1045 - 1115	Pre-operative assessment
1115 - 1145	Post-operative management
1145 - 1215	Fundamentals of wound healing
1215 - 1230	Principles of Local Anaesthetics
1230 - 1245	Sutures, needles and suture materials
1245 - 1300	Lumps and benign lesions
1300 - 1340	Londo
1300 - 1340	Lunch
1345 - 1415	Management of burns
1345 - 1415	Management of burns
1345 - 1415 1415 - 1500	Management of burns Tumours of colon, prostate, thyroid and breast
1345 - 1415 1415 - 1500 1500 - 1530	Management of burns Tumours of colon, prostate, thyroid and breast Skin cancers including melanoma
1345 - 1415 1415 - 1500 1500 - 1530 1530 - 1550	Management of burns Tumours of colon, prostate, thyroid and breast Skin cancers including melanoma Break for refreshments
1345 - 1415 1415 - 1500 1500 - 1530 1530 - 1550 1550 - 1640	Management of burns Tumours of colon, prostate, thyroid and breast Skin cancers including melanoma Break for refreshments Ulcers, vascular pathology, thrombus and embolus
1345 - 1415 1415 - 1500 1500 - 1530 1530 - 1550 1550 - 1640 1640 - 1720	Management of burns Tumours of colon, prostate, thyroid and breast Skin cancers including melanoma Break for refreshments Ulcers, vascular pathology, thrombus and embolus Management of Head Injury

Course Programme

Day 2 SURGICAL AND APPLIED ANATOMY (AND RELEVANT PATHOLOGY), AND MICROBIOLOGY

0845	Registration and Introduction to Day 2
0900 - 0930	Assessment and mock exam
0930 - 1030	Brachial plexus, arm, shoulder, scapula, back and rotator cuff (includes upper limb nerve injuries, palsies and shoulder pathologies)
1030 - 1100	Cubital fossa, forearm, flexor retinaculum and hand (includes carpal tunnel syndrome, ulnar nerve palsies, hand pathologies)
1100 - 1120	Break for refreshments
1120 - 1145	Neck
1145 - 1215	Scalp and face
1215 - 1300	Mediastinum, Heart, Lungs and Diaphragm
1300 - 1340	Lunch
1340 - 1410	Microbiology essentials for MRCS A
1410 - 1440	Thoracic wall; Vascular anatomy of thorax, head and neck and thorax (includes vascular access and chest drain insertion)
1440 - 1530	Transpyloric plane, anterior abdominal wall and inguinal region (includes hernia)
1530 - 1550	Break for refreshments
1550 - 1630	Abdominal and pelvic anatomy (includes bowel pathologies and segmental bowel resections)
1630 - 1700	Lumbar and lumbosacral plexus
1700 - 1745	Femoral triangle, thigh, popliteal fossa; Lower leg, ankle and foot (includes lower limb nerve injuries, palsies, compartment syndrome and ankle injuries)
1745 - 1815	Questions and Clarifications
1815 - 1830	Exam preparation timetable and Tips
1830	End of Course

Faculty

Dr Alan Watson, BSc, PhD

Reader in Anatomy and Neuroanatomist

University of Cardiff

Ms Clare Carpenter, BSc (Anat), MB BCh, MRCS (Eng), MD, FRCS (T&O) Consultant Paediatric Orthopaedic Surgeon

University Hospital of Wales, Cardiff

Mr Edmund Leung, DMedSci, MRCS, FRCS

Consultant General Surgeon

Hereford County Hospital

Mr Kevin Conway, MB BCh, MD, FRCS (Gen Surg)

Consultant Vascular Surgeon

Royal Glamorgan Hospital

Dr Paul Morgan, FRCA

Consultant Intensivist

University Hospital of Wales, Cardiff

Professor Stuart Enoch, MBBS, MRCSEd, MRCS (Eng), PGCert (Med Sci), PhD

Professor, Higher Surgical Education

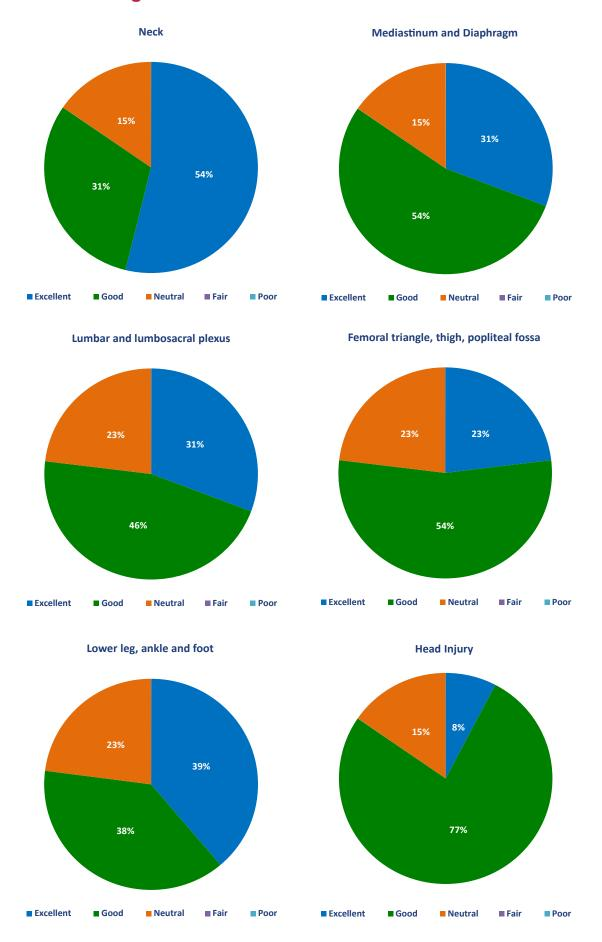
Doctors Academy

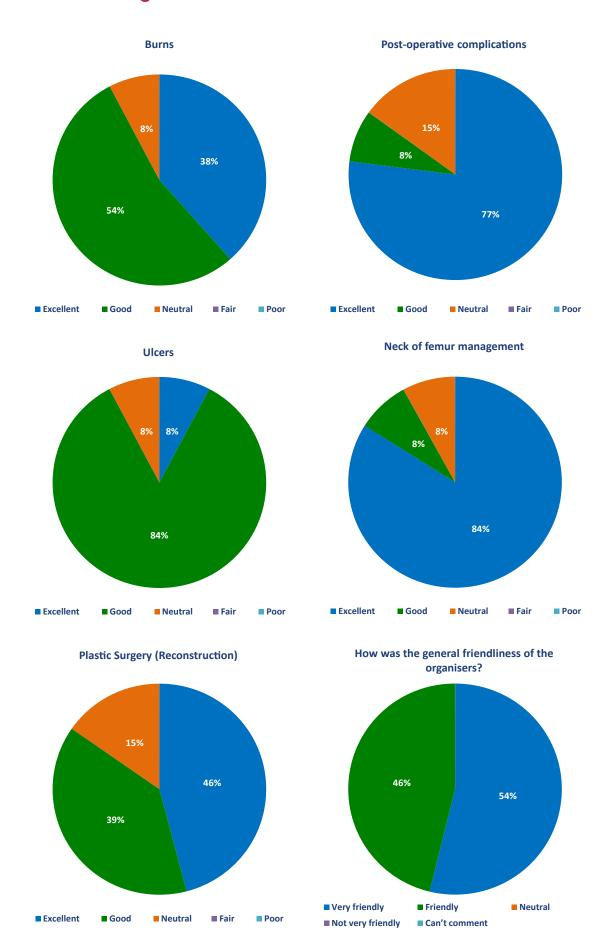
Miss Yan Mei Goh, MBChB, MRCS, PGDip Clin Ed.

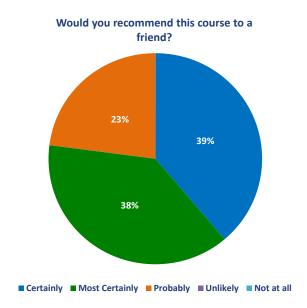
PhD Research Fellow - Imperial College London

Specialist Registrar in General Surgery - Oxford Deanery









Individual Comments

Good! MW Luton & Dunstable Hospital, Luton Very thorough- it highlighted and then explained the important aspects of topics for the exam. NB Southern General Hospital, Glasgow Really good course, excellent presenter. NA Royal Gwent Hospital, Newport First of all, Thank you for your course. Other services and facilities was excellent. Thank you very much again. FA King Abdullah Medical Complex, Saudi Arabia Overall, I liked the course as it gave me an opportunity to revise a lot of anatomy. JR Nuffield Orthopaedic Centre, Oxford Very good. DM Mater Dei Hospital, Malta Good course for MRCS A. TH Castlebar Ireland Overall the course was good and enlightening and covered most of the topics. SA

Galway University Hospital, Ireland

Individual Comments

The course was really good and has	definitely boost up the prepa	ration. Hope the result comes in favou	ır.
Thanks a lot!			

AG

Glan Clwyd District General Hospital, Rhyl

Excellent.

ΑE

Royal Blackburn Hospital, Blackburn



Doctors Academy is a UK-based International Non-Profit Organisation comprising of doctors, dentists and scientists that undertakes a diverse range of educational activities globally. The aim of the Academy is to disseminate information and exchange medical knowledge between professionals from diverse backgrounds working in a variety of healthcare settings. This is achieved by the provision of a number of attendance courses, publishing house, online resources and international events/ competitions.

Courses (a selection):

Undergraduate:

- Final Year Medicine and Surgical Revision Courses
- Training the Clinical Anatomy Trainer
- Clinical Anatomy as Applied to Trauma and Emergency Medicine
- Surgical Anatomy of Important Operative Procedures
- Future Surgeons: Key Skills (RCSEd delivered)
- Structured Introduction to Surgical Skills

Postgraduate:

- MRCS Part A
- MRCEM Part A
- MRCS Part B OSCE
- DOHNS: Intensive Revision & OSCE
- Intercollegiate Basic Surgical Skills (RCSEd delivered)
- MRCP PACES Part 2
- FRCS (General Surgery) Exit Exam
- Cadaveric Ultrasound-Guided Musculoskeletal Intervention Course
- Ultrasound-Assisted Botulinum Toxin Injection for Neuromuscular Disorders
- Live Advanced Laparoscopic Colorectal Course



Forthcoming key events:

- International Medical Summer School Manchester, 31st July to 4th August 2017
- International Academic and Research Conference Manchester, 5th August 2017
- World University Anatomy Challenge Manchester, 4th August 2017

Publications



publications.doctorsacademy.org

World Journal of Medical Education & Research

Peer-reviewed academic journal with ISSN.

No fee to view, read and download articles No subscription charges No submission fees No manuscript processing fee No publishing fee No cost to read, write or publish!

wjmer.co.uk

Online Revision Resources

DoctorExams consists of 1000s of questions with detailed explanations in MCQ, EMQ, SBA and SAQ formats. Questions are written by the Doctors Academy group of experienced clinicians and clinical academics, with mock exams and feedback on performance included to aid a candidate's focused revision of topics. Based on past exams, these questions are carefully crafted to suit the requirements of undergraduate students & postgraduate trainees undertaking relevant speciality exams.

Resources for:

- Medical Students

- General Surgery Exams

- Dental Students

- Plastic Surgery Exams

- International Entrance Exams

- DOHNS Exams

- MRCS Exams

www.doctorexams.co.uk

www.doctorsacademy.org