





Intercollegiate Basic Surgical Skills

The Basic Surgical Skills course has been running since 1994, with the involvement of all four UK and Ireland Colleges of Surgeons, and is designed to teach the essential basic technical skills required of a surgeon, instilling good practice at the early stages of training.

Junior Trainees pursuing a career in surgery are expected to be able to perform a range of basic surgical skills prior to commencing specialty surgical training. These skills are not specifically covered during their foundation or core training placements.

The ethos of this Intercollegiate Basic Surgical Skills Course (BSSC) was to instil core surgical skills at the very start of a surgeon's training by teaching the correct basic technique.

Participants were introduced to the principles underpinning the various techniques with individual tuition and under the expert supervision of consultant surgeons. The participants were then assessed throughout the course and are issued with a certificate upon successful completion of the course.

The course was held over two days with a series of demonstrations and extensive hands on sessions. Techniques were practiced using a combination of prepared animal tissue, synthetic models and simulation.



Course Information

Course date: 28th - 29th January 2017

Venue: Education Centre,

Christie Hospital Manchester, UK

Attendance: 20 Delegates

Aimed at: FY1 (perquisite - 6 months in

a surgical training post), FY2,

ST1/CT1 & ST2/CT2.

Course fee: £585.00 Full Course Fee

£550.00 RCSEd Affiliate Member

Learning Outcomes

On completion of this course, participants will be able to:

- Demonstrate an appropriate procedure for 'gowning' and 'gloving' in accordance with recommended standards of practice.
- Tie a variety of reliable knots, including, surgical reef knots and the Aberdeen knot and tying at depth.
- Describe correct handling and use of surgical instruments.
- Suture a variety of tissues, including skin, bowel, vascular tissue and tendons effectively.
- Perform abscess drainage and contaminated wound debridement in accordance with the basic principles of wound management.
- Demonstrate safe fine tissue handling utilising small bowel, vascular and tendon models for basic anastomoses technique.
- Demonstrate an understanding of basic diathermic technique.
- Demonstrate effective management of ergonomic issues commonly encountered in endoscopic surgery.

Course Programme

0830	Registration			
0850	Introduction	Mr Tandon		
0910	Gowning and Gloving	Mr Tandon		
0940	Handling Instruments	Mr Hooper		
1015	Knots (1) - Reef Knot, Instrument Tie Assessment	Mr Tandon		
1100	Coffee Break			
1115	Knots (2) - Surgeons Knots, Tie at Depth Assessment	Mr Tandon		
1200	Suturing - Needle Manipulation and Driving, Interrupted, Sub-Cuticular, Vertical Mattress Assessment	Mr Sedgwick		
1300	Lunch Break			
1300 1345	Lunch Break LA Techniques Skin Lesions and Sebaceous Cyst	Mr Fisher		
	LA Techniques	Mr Fisher Mr Hooper		
1345	LA Techniques Skin Lesions and Sebaceous Cyst			
1345 1430	LA Techniques Skin Lesions and Sebaceous Cyst Fine Tissue Handling (1) - Tendon Repair, Assisted			
1345 1430 1515	LA Techniques Skin Lesions and Sebaceous Cyst Fine Tissue Handling (1) - Tendon Repair, Assisted Coffee Break Wound Management - Abscess Drainage, Debriding	Mr Hooper		

Course Programme

0830	Registration	
0900	Skills Consolidation/ OSAT	All Faculty
1000	Abdominal Incision and Closure	Mr Fisher
1100	Haemostasis, Ligation in Continuity, Pedicle Ligation, Transfixion	Mr Selvasekar

1145	Coffee Break	
1200	End to End Bowel Anastomosis - Interrupted,	Mr Sedgwick
	Instrument Tied Knots	

1315	Lunch Break	
1400	Fine Tissue Handling (2) - Vein Patch Exercise, Assisted	Mr Hooper
1515	Introduction to Endoscopic Surgery	Mr Selvasekar
1530	Endoscopic Exercises - Visualisation Tasks, Various Scope Angles, Use of Coaxial Instruments, Manipulation of Non-Coaxial Instruments	Mr Selvasekar
1645	Question and Answer Session, Certification	All Faculty

RCSEd Faculty:
Mr R Tandon (Convenor)
Mr G Hooper
Mr D Sedgwick
Mr P Fisher

Faculty List

Mr Roop Tandon, MBBS, FRCS

Surgical Skills Tutor – Royal College of Surgeons of Edinburgh Formerly, Consultant Orthopaedic Surgeon, Wolverhampton Hospital

Mr Geoffrey Hooper, MB ChB, MMSc, MD, FRCS, FRCSEd (Orth)

Retired Consultant Orthopaedic Surgeon, St. John's Hospital, Livingston Surgical Tutor - RCS Edinburgh

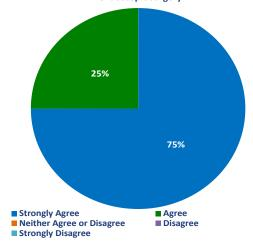
Mr Chelliah Selvasekar, MBBS, MD, FRCS (Ed, Glas), FRCS Ed (Gen. Surg)

Consultant General, Laproscopic & Colorectal Surgeon Christie Hospital, Manchester

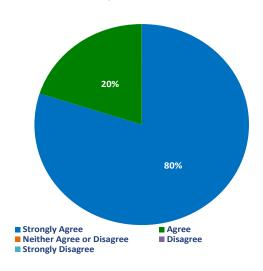
Mr Fisher

Mr Sedgwick

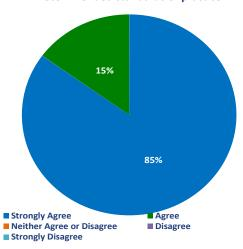
Explain the principles of good practice in theatre etiquette, knot tying, suturing, haemostasis, anastomosis, surgical diathermy and ergonomics or endoscopic surgery



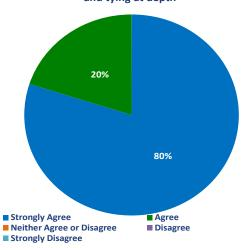
Describe correct handling and use of surgical instruments



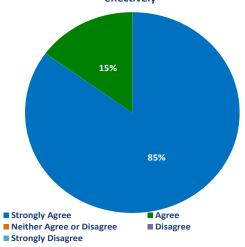
Demonstrate an appropriate procedure for gowning' and 'gloving' in accordance with recommended standards of practice



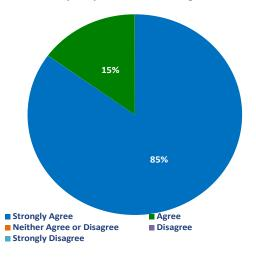
Tie a variety of reliable knots, including surgical reef knots and the Aberdeen knot and tying at depth



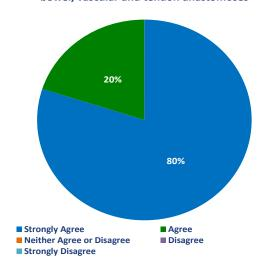
Suture a variety of tissues, including skin, bowel, vascular tissue and tendons effectively



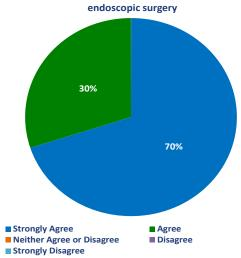
Perform abscess drainage and contaminated wound debridement in accordance with the basic principles of wound management



Demonstrate basic techniques for small bowel, vascular and tendon anastomoses



Demonstrate effective management of ergonomic tissue commonly encountered with

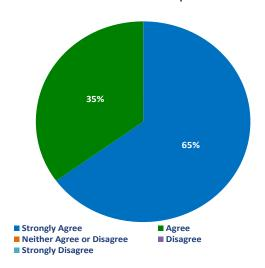


Gowning and Gloving

1 is Very Poor, 2 is Poor, 3 is Neutral, 4 is Good, 5 is Excellent

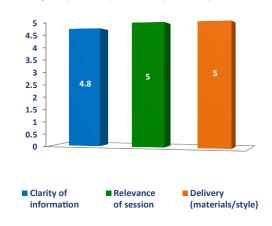


Demonstrate an understanding of basic diathermic technique



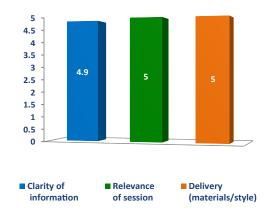
Introduction

1 is Very Poor, 2 is Poor, 3 is Neutral, 4 is Good, 5 is Excellent



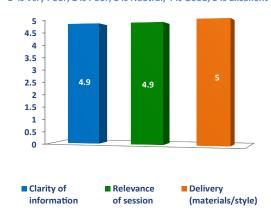
Handling Instruments

1 is Very Poor, 2 is Poor, 3 is Neutral, 4 is Good, 5 is Excellent



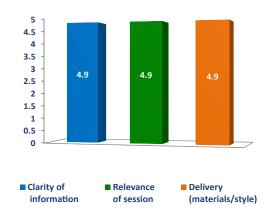
Knots (1) Reef knot, Instrument Tie

1 is Very Poor, 2 is Poor, 3 is Neutral, 4 is Good, 5 is Excellent



Suturing Needle Manipulation & Driving, Interrupted, Sub-Cuticular, Vertical Mattress

1 is Very Poor, 2 is Poor, 3 is Neutral, 4 is Good, 5 is Excellent



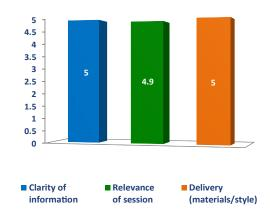
Fine Tissue Handling (1) Tendon Repair, (Assisted)

1 is Very Poor, 2 is Poor, 3 is Neutral, 4 is Good, 5 is Excellent



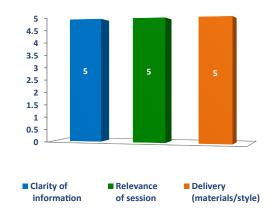
Knots (2) Surgeons Knot, tie at Depth

1 is Very Poor, 2 is Poor, 3 is Neutral, 4 is Good, 5 is Excellent



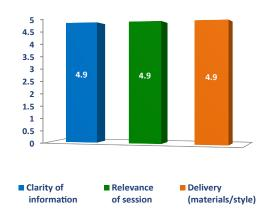
Skin Lesions & LA Techniques - Skin Lesions, Subcutaneous Cysts

1 is Very Poor, 2 is Poor, 3 is Neutral, 4 is Good, 5 is Excellent

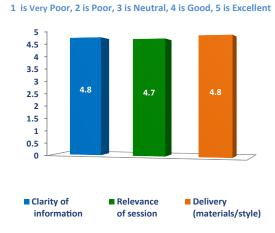


Wound Management - Abscess Drainage, Debriding Traumatic Wound

1 is Very Poor, 2 is Poor, 3 is Neutral, 4 is Good, 5 is Excellent

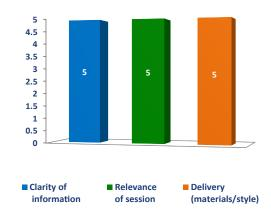


Diathermy (Practical or Seminar)



Abdominal Incision & Closure

1 is Very Poor, 2 is Poor, 3 is Neutral, 4 is Good, 5 is Excellent



End to End Bowel Anastomosis - Interrupted, Instrument Tied Knots

1 is Very Poor, 2 is Poor, 3 is Neutral, 4 is Good, 5 is Excellent



Skills Consolidation/OSAT

1 is Very Poor, 2 is Poor, 3 is Neutral, 4 is Good, 5 is Excellent



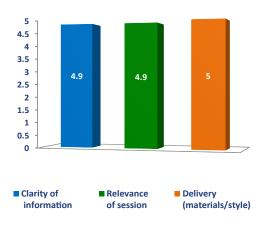
Haemostasis - Ligation in Continuity, Pedicle Ligation, Transfixion

1 is Very Poor, 2 is Poor, 3 is Neutral, 4 is Good, 5 is Excellent



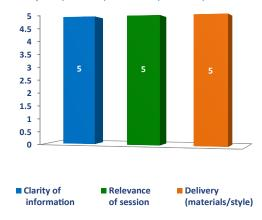
Fine Tissue Handling (2) Vein Patch Exercise, (Assisted)

1 is Very Poor, 2 is Poor, 3 is Neutral, 4 is Good, 5 is Excellent



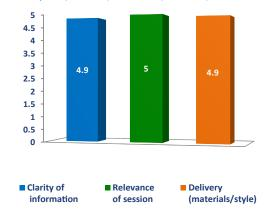
Introduction to Endoscopic Surgery

1 is Very Poor, 2 is Poor, 3 is Neutral, 4 is Good, 5 is Excellent

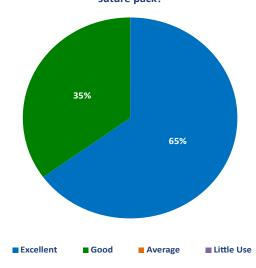


Endoscopic Exercises - Visualisation Tasks, various Scope Angles, use of Coaxial Instruments, Manipulation of non-Coaxial Instruments

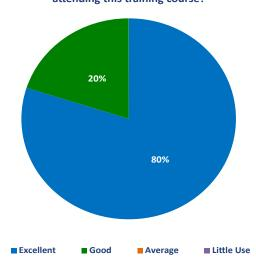
1 is Very Poor, 2 is Poor, 3 is Neutral, 4 is Good, 5 is Excellent



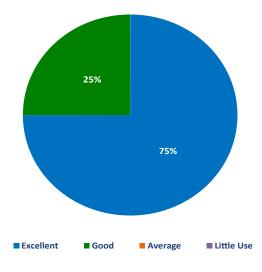
How would you rate the content of the suture pack?



How would you rate the benefit of attending this training course?



How would you rate the Overall Impression of the Suture Pack?



Comments

1.	Well-prepared and good how from one session to the next	. I would h	ave liked to	have a l	oit more t	ime to
pr	actice in certain areas, which were more difficult.					

- 2. Thank you.
- 3. Staff members all very approachable and friendly. Thank you very much for your time and effort.
- 4. Very helpful tutors, well done.
- 5. Thank you.
- 6. Very good for basic skills and to recap on basic skills in 2nd year to correct and do better what might have been unsatisfactory.
- 7. Excellent teaching and practical's.
- 8. Tutors were every enthusiastic, engaging, and explained step very well.
- 9. Very useful in basic skills which are essential.



