

Feedback - January 2023

Sponsorships:



www.doctorsacademy.org

The Christie Cadaveric Courses: HANDS-ON PELVIC EXENTERATION COURSE

This highly focused and specialised hands-on cadaveric course covered the key steps and principles involved in pelvic exenteration procedures in colorectal surgery, gynecology, gynae-oncology and urology.

Taught and delivered by world experts in the field the course covered establishing the TME plane, identification and preservation of ureters, anterior and lateral mobilisation of the urinary bladder, incision through endopelvic fascia, management of dorsal vein complex, identification of side wall vasculature and sloping vessels, identification of obturator canal, extended lymphadenectomy, sacrectomy, ELAPE, omentoplasty, mesh reconstruction and flap reconstruction. In addition, the hands-on session included liver mobilisation and ablation, diaphragm peritoneal stripping, omentectomy (greater and lesser), cholecystectomy, splenectomy, salpingo-opherectomy, bowel resections and pelvic peritonectomy.

Course Information

Venue: Manchester Surgical Skills and

Simulation Centre, Stopford Building, University of Manchester

Date: 27th January 2023

Attendance: 14 Delegates

Aimed at: Consultant Colorectal Surgeons;

Consultant Oncological Surgeons; Consultant Urological Surgeons; Consultant Gynaecological

Surgeons;

Clinical Fellows in Colorectal, Gynaecological, Urological and

Oncological Surgery;

Senior Surgical Trainees with interest in Peritoneal Surface Malignancy and Cytoreductive

Surgery

Course Fee: £600.00



Programme

Time	Session	Location	Facilitators
08:45	Coffee and Registration	Seminar Room	All Faculty
09:00	Introduction and Objective Setting	Seminar Room	Mr Selvasekar/Mr
			Sutton
09:15-9.45	Pelvic anatomy	Seminar Room	Professor Ingrid
			Gouldsborough
9.45-10.05	Pelvic Exenteration: Colorectal Principles	Seminar Room	Professor Sarah
			O'Dwyer
10.05-10.25	Pelvic Exenteration: Gynae Principles	Seminar Room	Mr Brett Winter Roach
10:25-10.45	Pelvic Exenteration: Urology Principles	Seminar Room	Professor Noel Clarke
10:45-11:15	Cross-sectional imaging and pre-op planning	Seminar Room	Dr Rohit Kochhar
11:15	Coffee	Seminar Room	All Faculty
11.30	Supported dissection: Soft tissue exenteration	Skills Lab	All faculty
	Establishing TME plane		
	Ureterolysis		
	 Anterior and lateral mobilisation of bladder 		
	 Incision through endopelvic fascia 		
	Management of dorsal vein complex		
	Demonstration: Hysterectomy		Mr Winter Roach
12:30	Lunch	Kro Bar	All Faculty
13:15	Demonstration: Pelvic side wall dissection	Skills Lab	Professor Noel
			Clarke/Mr Sutton
	Supported dissection: Pelvic side wall		
	Identification of side wall vasculature and isolating		All faculty
	vessels		
	Identification of obturator canal and sciatic nerve		
	Exposure of ischial spine		
444	• Lymphadenectomy	0 1 5	A 11 = 15
14:15	Afternoon Tea	Seminar Room	All Faculty
14.30	Demonstration: Prone sacrectomy	Skills Lab	Professor O'Dwyer/Mr
	Supported dissection: Abdomino-lithotomy sacrectomy		Jonathan Wild
	Demonstration: Perineal reconstruction		
	Supported dissection: Perineal closure		Mr Deemesh Oudit
15:45	Perineal reconstruction Perineal reconstruction	Seminar Room	Mr Deemesh Oudit
16:00-16.45	Pelvic MDT	Seminar Room	Amanda Coop, Mr
			Sutton and Amar
			Eltweri
16:45	Round up and Questions	Seminar Room	Mr Selvasekar
17:00	Close	Seminar Room	All faculty

Faculty List

Mr Paul Sutton

Consultant Colorectal Surgeon
CPOC, The Christie NHS Foundation Trust, Manchester

Mr CR Selvasekar

Consultant Colorectal Surgeon
CPOC, The Christie NHS Foundation Trust, Manchester

Professor Sarah O'Dwyer

Consultant Colorectal Surgeon CPOC, The Christie NHS Foundation Trust, Manchester

Professor Noel Clarke

Consultant Urologist
The Christie NHS Foundation Trust, Manchester

Mr Jonathan Wild

Consultant Colorectal Surgeon CPOC, The Christie NHS Foundation Trust, Manchester

Mr Brett Winter Roach

Consultant Gynaeoncologist
The Christie NHS Foundation Trust, Manchester

Professor Ingrid Gouldsborough

Department of Anatomy, UoM

Mr Deemesh Oudit

Consultant Plastic Surgeon
The Christie NHS Foundation Trust, Manchester

Dr Rohit Kochhar

Consultant Radiologist
The Christie NHS Foundation Trust, Manchester

Ms Amanda Coop

CNS, CPOC, The Christie NHS Foundation Trust

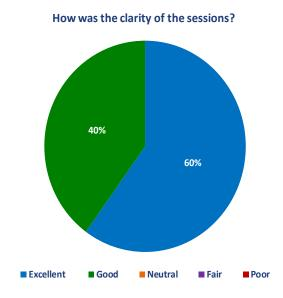
Ms Susan O'Neil

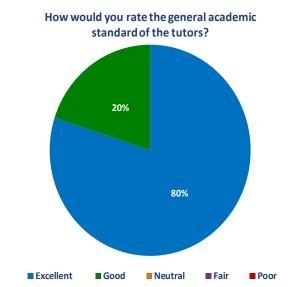
SFA, The Christie NHS Foundation Trust

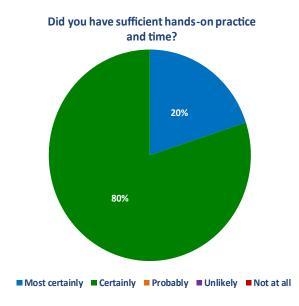
Mr Amar Eltweri

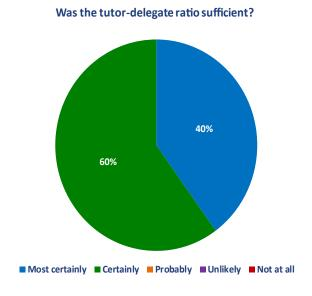
Colorectal Fellow

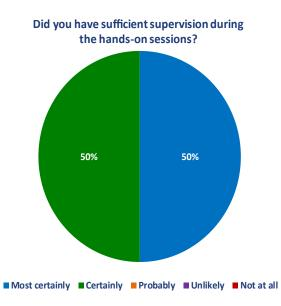
CPOC, The Christie NHS Foundation Trust, Manchester

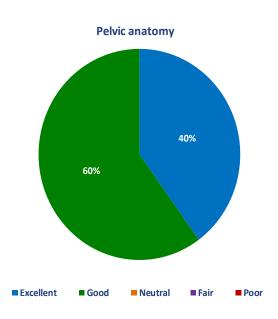




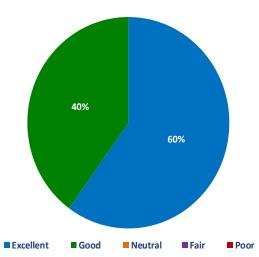




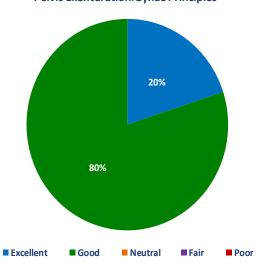




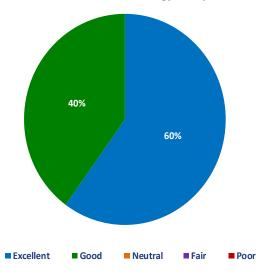




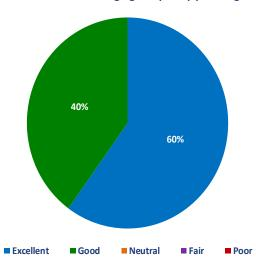
Pelvic Exenteration: Gynae Principles



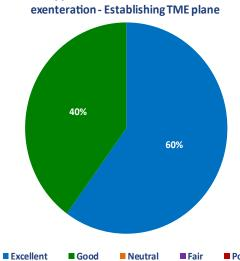
Pelvic Exenteration: Urology Principles



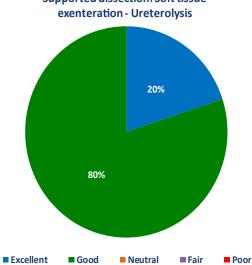
Cross-sectional imaging and pre-op planning

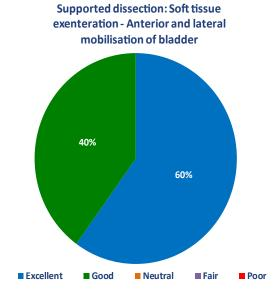


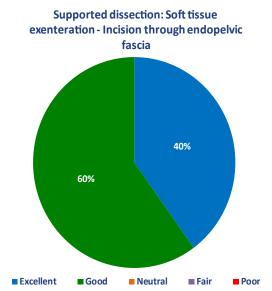
Supported dissection: Soft tissue

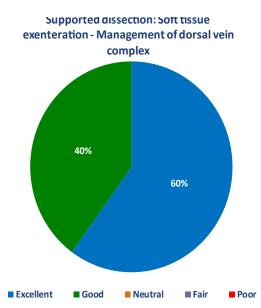


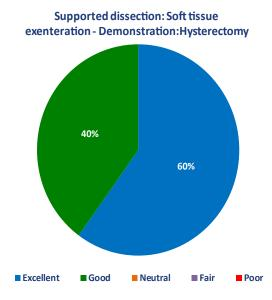
Supported dissection: Soft tissue

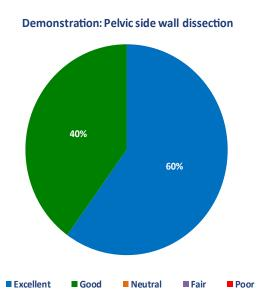


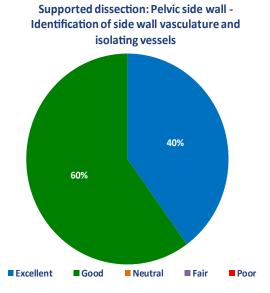


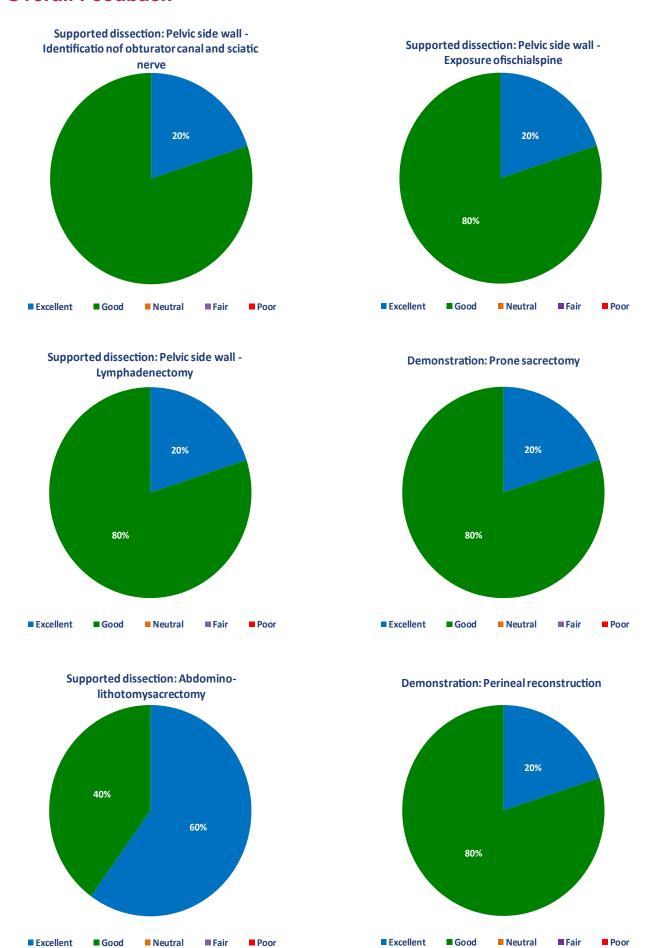


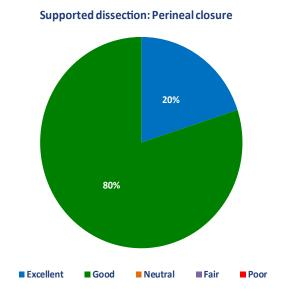


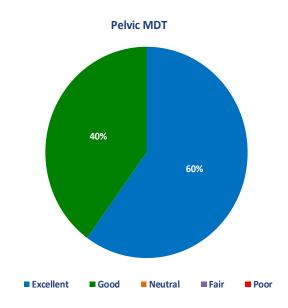


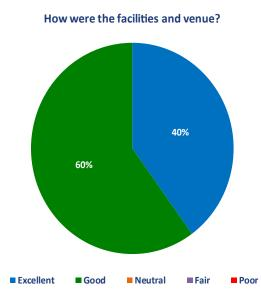


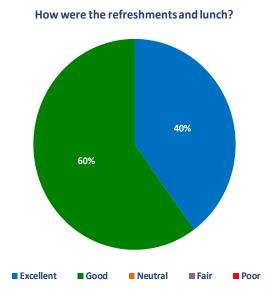


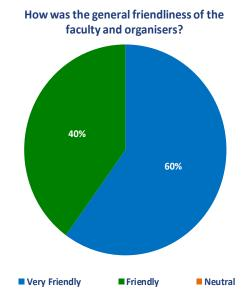




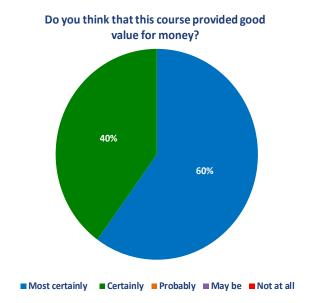














Doctors Academy is a UK-based International Non-Profit Organisation comprising of doctors, dentists and scientists that undertakes a diverse range of educational activities globally. The aim of the Academy is to disseminate information and exchange medical knowledge between professionals from diverse backgrounds working in a variety of healthcare settings. This is achieved by the provision of a number of attendance courses, publishing house, online resources and international events / competitions.

Courses (a selection):

Undergraduate:

- Final Year Medicine and Surgical Revision Courses
- Training the Clinical Anatomy Trainer
- Clinical Anatomy as Applied to Trauma and Emergency Medicine
- Surgical Anatomy of Important Operative Procedures
- Future Surgeons: Key Skills (RCSEd delivered)
- Structured Introduction to Surgical Skills

Postgraduate:

- MRCS Part A
- MRCEM Part A
- MRCS Part B OSCE
- DOHNS: Intensive Revision & OSCE
- Intercollegiate Basic Surgical Skills (RCSEd delivered)
- MRCP PACES Part 2
- FRCS (General Surgery) Exit Exam
- Cadaveric Ultrasound-Guided Musculoskeletal Intervention Course
- Ultrasound-Assisted Botulinum Toxin Injection for Neuromuscular Disorders
- Live Advanced Laparoscopic Colorectal Course



Forthcoming key events:

- International Medical Summer School
- International Academic and Research Conference
- World University Anatomy Challenge

Publications



publications.doctorsacademy.org

World Journal of Medical Education & Research

Peer-reviewed academic journal with ISSN.

No fee to view, read and download articles No subscription charges No submission fees No manuscript processing fee No publishing fee No cost to read, write or publish!

wjmer.co.uk

Online Revision Resources

DoctorExams consists of 1000s of questions with detailed explanations in MCQ, EMQ, SBA and SAQ formats. Questions are written by the Doctors Academy group of experienced clinicians and clinical academics, with mock exams and feedback on performance included to aid a candidate's focused revision of topics. Based on past exams, these questions are carefully crafted to suit the requirements of undergraduate students & postgraduate trainees undertaking relevant speciality exams.

Resources for:

- Medical Students

- General Surgery Exams

- Dental Students

- Plastic Surgery Exams

- International Entrance Exams

- DOHNS Exams

- MRCS Exams

www.doctorexams.co.uk

www.doctorsacademy.org