

Feedback - January 2024

The Christie Cadaveric Pelvic Exenteration Course

This highly focused and specialised hands-on cadaveric course covered the key steps and principles involved in pelvic exenteration procedures in colorectal surgery, gynecology, gynae-oncology and urology.

Taught and delivered by world experts in the field the course covered establishing the TME plane, identification and preservation of ureters, anterior and lateral mobilisation of the urinary bladder, incision through endopelvic fascia, management of dorsal vein complex, identification of side wall vasculature and sloping vessels, identification of obturator canal, extended lymphadenectomy, sacrectomy, ELAPE, omentoplasty, mesh reconstruction and flap reconstruction. In addition, the hands-on session will include liver mobilisation and ablation, diaphragm peritoneal stripping, omentectomy (greater and lesser), cholecystectomy, splenectomy, salpingo opherectomy, bowel resections and pelvic peritonectomy.

Course Information

Venue: Manchester Surgical Skills and

Simulation Centre, Stopford Building, University of Manchester

Date: 26th January 2024

Attendance: 9 Delegates

Aimed at: Consultant Colorectal Surgeons;

Consultant Oncological Surgeons; Consultant Urological Surgeons; Consultant Gynaecological

Surgeons;

Clinical Fellows in Colorectal, Gynaecological, Urological and

Oncological Surgery;

Senior Surgical Trainees with interest in Peritoneal Surface Malignancy and Cytoreductive

Surgery

Course Fee: £600.00



Programme

| 0830-0845 | Registration |
|------------|---|
| 0845-0900 | Introduction, Aims and Objectives |
| 0900-1000 | Peritoneal MDT with Focused Case Discussions Ms Vicky Fretwell Ms Amanda Coop Dr Rohit Kochar |
| 1000- 1100 | Axial and Anterior Compartments (including Hysterectomy) Mr Jonathan Wild Mr Winter-Roach Mr Jeremy Oates |

| 1100-1115 | Break |
|-----------|---|
| 1115-1300 | Lateral Compartment (including Lymphadenectomy) Mr Jeremy Oates Mr Selvasekar |

| 1300-1400 | Lunch |
|-----------|---|
| 1400-1500 | Inferior Compartment (including Perineal Urethrectomy, Interlabial Dissection, Pubic Bone) Prof. Sarah O'Dwyer Mr Paul Sutton |
| | |

| 1500-1515 | Break |
|-----------|--|
| 1515-1615 | Posterior Compartment (including Sacrectomy) Mr Paul Sutton Mr Hamish Clouston |
| 1615-1645 | Perineal Reconstruction Mr Deemesh Oudit Mr Aseem Jindal |
| 1645-1700 | Debriefing |

Faculty List

Professor Omer Aziz

Consultant Colorectal Surgeon, CPOC, The Christie NHS Foundation Trust, Manchester

Mr Hamish Clouston

Consultant Colorectal Surgeon, CPOC, The Christie NHS Foundation Trust

Mr Rahul Deshpande

Consultant Hepatobiliary Surgeon, CPOC, The Christie NHS Foundation Trust, Manchester

Ms Rebecca Fish

Consultant Colorectal Surgeon, CPOC, The Christie NHS Foundation Trust, Manchester

Professor Ingrid Gouldsborough

Department of Anatomy, University of Manchester

Ms Rebecca Halstead

Colorectal Nurse Specialist, CPOC, The Christie NHS Foundation Trust, Manchester

Mr Aseem Jindal

Colorectal Fellow, CPOC, The Christie NHS Foundation Trust, Manchester

Ms Pamela Kennedy

HIPEC Practitioner, CPOC, The Christie NHS Foundation Trust, Manchester

Ms Sarah Madden

HIPEC Practitioner, CPOC, The Christie NHS Foundation Trust, Manchester

Ms Lorena Martin-Roman

Colorectal Fellow, CPOC, The Christie NHS Foundation Trust, Manchester

Professor Sarah T. O'Dwyer

Consultant Colorectal Surgeon, CPOC, The Christie NHS Foundation Trust, Manchester

Mr Chelliah Selvasekar

Consultant Colorectal Surgeon, CPOC, The Christie NHS Foundation Trust, Manchester

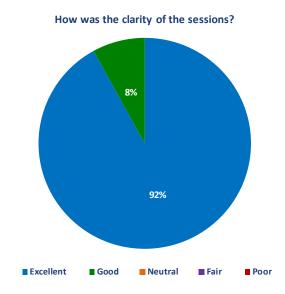
Mr Jonathan Wild

Consultant Colorectal Surgeon, CPOC, The Christie NHS Foundation Trust, Manchester

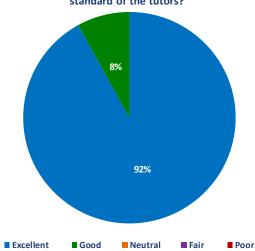
Mr Malcolm Wilson

Consultant Colorectal Surgeon, CPOC, The Christie NHS Foundation Trust, Manchester

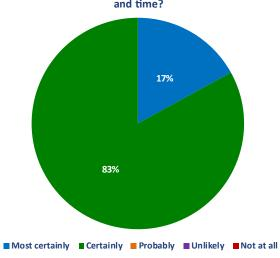
Overall Feedback



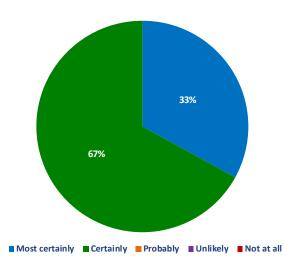




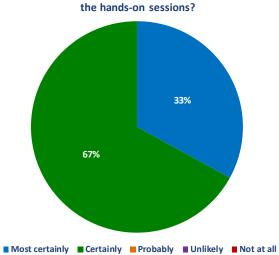
Did you have sufficient hands-on practice and time?



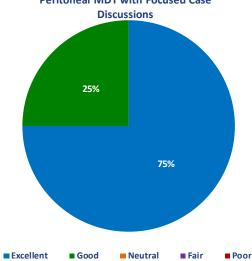
Was the tutor-delegate ratio sufficient?



Did you have sufficient supervision during



Peritoneal MDT with Focused Case



Overall Feedback

■ Excellent

■ Good

Neutral

■ Fair

■ Poor



■ Excellent

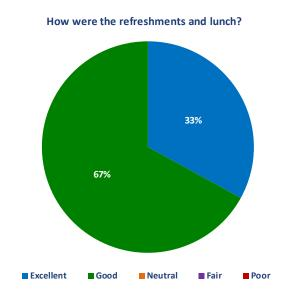
■ Good

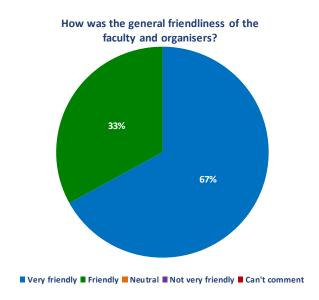
Neutral

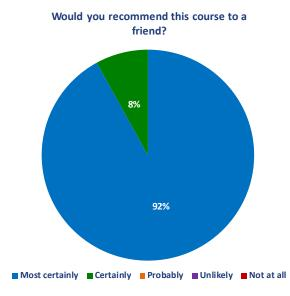
■ Poor

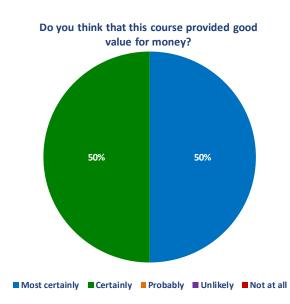
■ Fair

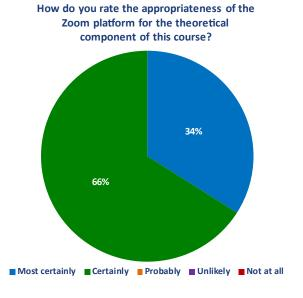
Overall Feedback











Individual Comments

It was fantastic.

Great course. MF Fondazione IRCCS Istituto Nazionale dei Tumori Excellent course. Will recommend to a friend. AB North Bristol NHS Trust, Bristol, UK Excellent course that provides enough time for hands on exposure and sufficient knowledge for decision making and patient selection. MB East Kent Hospitals University NHS Trust, UK Provides an excellent introduction to TPE surgery. ΥN Royal Marsden Hospital, London, UK It was very good, looking forward to attend peritonectomy course next year. NA Lister Hospital, UK Great and good course a must. LK Sandwell And West Birmingham Hospital Swbh NHS, UK Very interesting and useful as my exposure to pelvic exenteration has been limited. ML Southend Hospital, Southend-on-Sea, UK I found this course very useful. Specially this will help me to counsel and consider referrals. SG Highbridge Medical Centre, UK

MF



Doctors Academy is a UK-based International Non-Profit Organisation comprising of doctors, dentists and scientists that undertakes a diverse range of educational activities globally. The aim of the Academy is to disseminate information and exchange medical knowledge between professionals from diverse backgrounds working in a variety of healthcare settings. This is achieved by the provision of a number of attendance courses, publishing house, online resources and international events / competitions.

Courses (a selection):

Undergraduate:

- Final Year Medicine and Surgical Revision Courses
- Training the Clinical Anatomy Trainer
- Clinical Anatomy as Applied to Trauma and Emergency Medicine
- Surgical Anatomy of Important Operative Procedures
- Future Surgeons: Key Skills (RCSEd delivered)
- Structured Introduction to Surgical Skills

Postgraduate:

- MRCS Part A
- MRCEM Part A
- MRCS Part B OSCE
- DOHNS: Intensive Revision & OSCE
- Intercollegiate Basic Surgical Skills (RCSEd delivered)
- MRCP PACES Part 2
- FRCS (General Surgery) Exit Exam
- Cadaveric Ultrasound-Guided Musculoskeletal Intervention Course
- Ultrasound-Assisted Botulinum Toxin Injection for Neuromuscular Disorders
- Live Advanced Laparoscopic Colorectal Course



Forthcoming key events:

- International Medical Summer School
- International Academic and Research Conference
- World University Anatomy Challenge

Publications



publications.doctorsacademy.org

World Journal of Medical Education & Research



Peer-reviewed academic journal with ISSN.

No fee to view, read and download articles No subscription charges No submission fees No manuscript processing fee No publishing fee No cost to read, write or publish!

wjmer.co.uk

Online Revision Resources

DoctorExams consists of 1000s of questions with detailed explanations in MCQ, EMQ, SBA and SAQ formats. Questions are written by the Doctors Academy group of experienced clinicians and clinical academics, with mock exams and feedback on performance included to aid a candidate's focused revision of topics. Based on past exams, these questions are carefully crafted to suit the requirements of undergraduate students & postgraduate trainees undertaking relevant speciality exams.

Resources for:

- Medical Students

- General Surgery Exams

- Dental Students

- Plastic Surgery Exams

- International Entrance Exams

- DOHNS Exams

- MRCS Exams

www.doctorexams.co.uk

www.doctorsacademy.org