




## The Christie - Doctors Academy FRCS (Gen Surg) Section 2 Course: Theory, Vivas and Clinical Examination



### The Christie - Doctors Academy FRCS (Gen Surg) Section 2 Course: Theory, Vivas and Clinical Examination

The highly popular Christie-Doctors Academy FRCS (Gen Surg) Section 2 Course was conducted in December 2022 for the first time since the COVID pandemic. This restructured, hybrid course was divided into two components, as outlined below.

The face-to-face component of the course was held on Saturday 10<sup>th</sup> December and Sunday 11<sup>th</sup> December at The Christie Hospital in Manchester. On Saturday 10<sup>th</sup> December, there were focused vivas in General Surgery, in the delegate's selected subspeciality, academic surgery (reading a paper/basic science/ statistics), and trauma and critical care. On Sunday 11<sup>th</sup> December, there were patient-focused clinical examination on real patients, as well as discussion on radiology and pathology. There were no lectures during the face-to-face component of the course, and the entire weekend was dedicated to vivas, discussions, and clinical examination of patients.

Prior to this, there were five evenings of interactive discussions held via Zoom from Thursday 1<sup>st</sup> December to Wednesday 7th December 2022. These sessions covered the core topics in the FRCS syllabus (JCIE). The following areas and topics were covered on these days: Breast Surgery, Endocrine Surgery, Transplant Surgery, Benign and Malignant Upper GI Surgery, Benign and Malignant Lower GI Surgery, HPB Surgery, Trauma, Critical Care, Statistics, and Vascular Surgery. These sessions were complimentary and intended to complement the viva sessions at the weekend and to provide additional knowledge for the exam. These sessions were recorded and those who were unable to attend the sessions could watch the recording at a later time at his/her own convenience. The online sessions did not have to be attended on the day of delivery.

The highlights of this course included a high tutor-to-delegate ratio, coverage of all essential and high-yield theory, updates on current advances in all sub-specialities, vivas in all areas as in the exam, and clinical examination of patients.

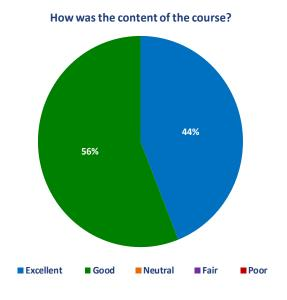
Course Information		
Venue:	Christie Hospital, Manchester	
Date:	10 <sup>th</sup> and 11 <sup>th</sup> December 2022	
Attendance:	12 Delegates	
Aimed at:	ST5 or above/SpR Year 3 or above in General Surgery	
Course Fee:	£585.00	



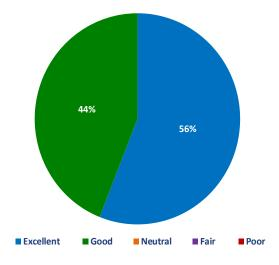
## Programme

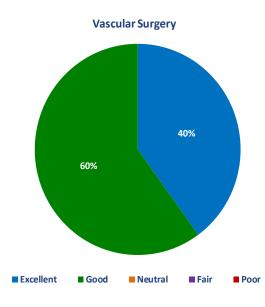
#### 10<sup>th</sup> December 2022

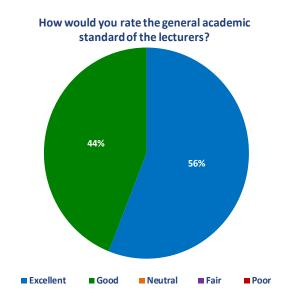
0840 - 0850	Arrival and Registration		
0850 - 0900	Introduction to the Day and Housekeeping		
0900 - 0920	Format for the Weekend and Allocation of Delegates to Stations		
0920 - 1050	General Viva [60 minute viva + 30 minute feedback]		
1050 - 1110	Break		
1115 - 1245	Trauma and Critical Care Viva [60 minute viva + 30 minute feedback]		
1245 - 1330	Lunch		
1340 - 1520	Subspeciality Viva [60 minutes viva + 30 minute feedback]		
1520 - 1540	Break		
1545 - 1715	Academic Viva (30 minutes to read paper; 30 minutes viva; 30 minutes discussion)		
1715 - 1730	Summary and Close		
1830 - 2030	Course Dinner		
11 <sup>th</sup> December 2022			
0840 - 0850	Registration		
0850 - 0900	Allocation of Delegates to Stations		
0900 - 1030	Clinical Dathalagy with Imagon & Dath Danarta (60 minutos viva + 20 minutos foodback)		
	Clinical Pathology with Images & Path Reports (60 minutes viva + 30 minutes feedback)		
1030 - 1050	Break		
<b>1030 - 1050</b> 1055 - 1225			
	Break		
1055 - 1225	Break Clinical Radiology with Images (60 minutes viva + 30 minutes feedback)		
1055 - 1225 <b>1225 - 1300</b>	Break Clinical Radiology with Images (60 minutes viva + 30 minutes feedback) Lunch		
1055 - 1225 <b>1225 - 1300</b> 1310 - 1440	Break Clinical Radiology with Images (60 minutes viva + 30 minutes feedback) Lunch Clinicals (with Patients and Images)		
1055 - 1225 <b>1225 - 1300</b> 1310 - 1440 <b>1440 - 1500</b>	Break Clinical Radiology with Images (60 minutes viva + 30 minutes feedback) Lunch Clinicals (with Patients and Images) Break		



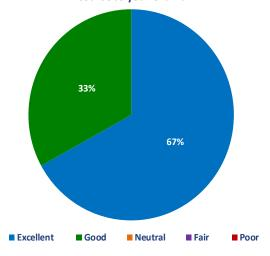
How was the clarity of the presentations?



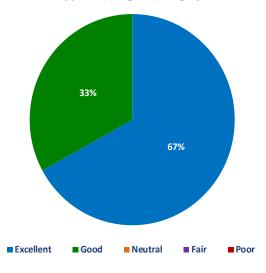


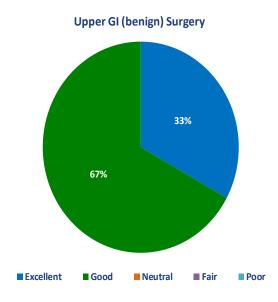


How would you rate the relevance of the course to your exam?

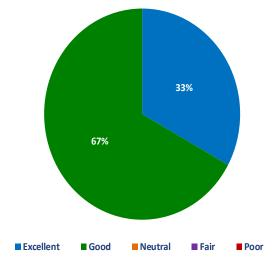


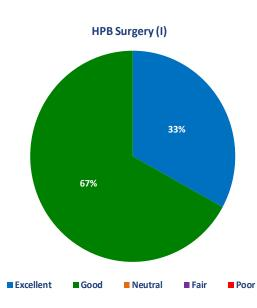
Upper GI(malignant) Surgery

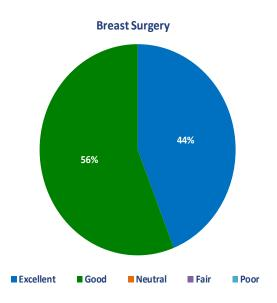




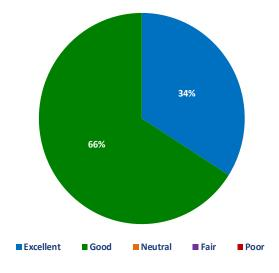


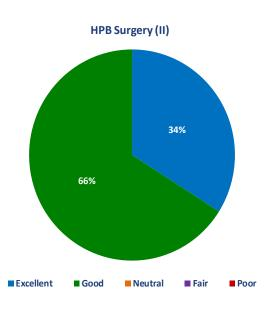




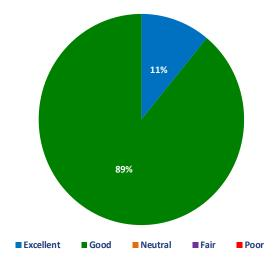


Endocrine Surgery

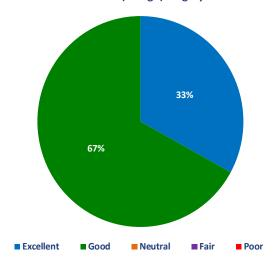




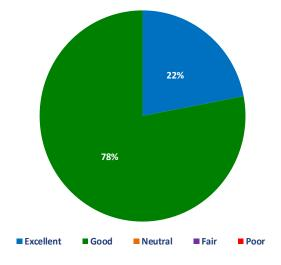


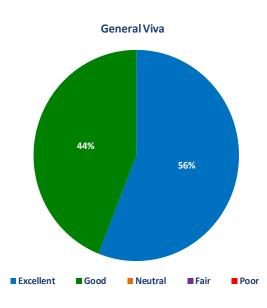


Colorectal(benign) Surgery

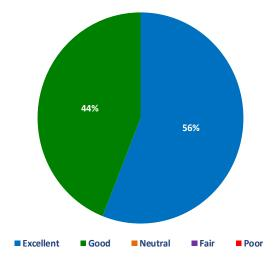


**Transplant Surgery** 

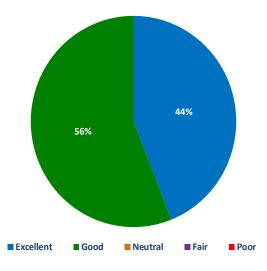


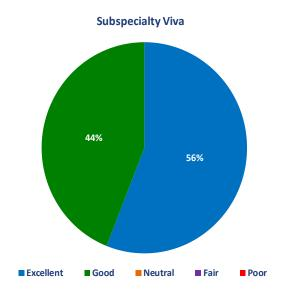


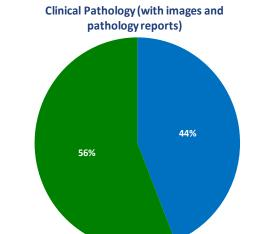
Colorectal (malignant) Surgery



Trauma and Critical Care Viva







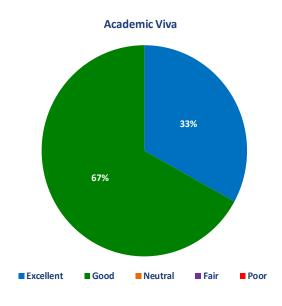
Neutral

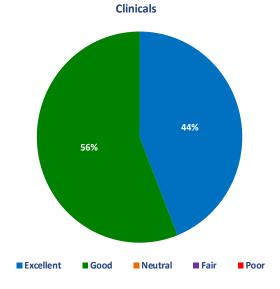
Fair

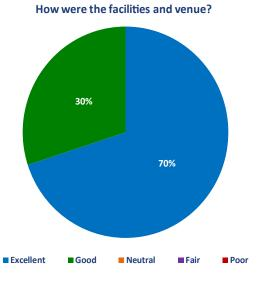
Poor

Excellent

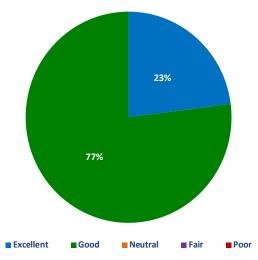
Good

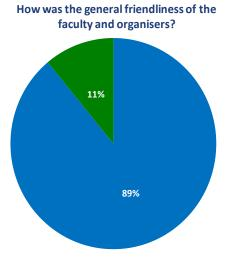




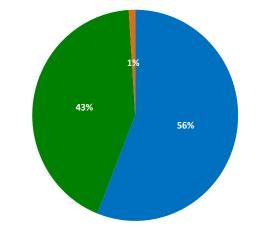


How were the refreshments and lunch?



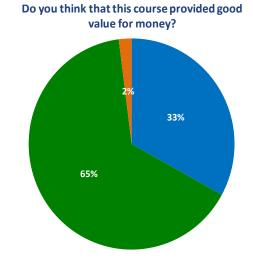






Very friendly Friendly Neutral Not very friendly Can't comment

■ Most certainly ■ Certainly ■ Probably ■ Unlikely ■ Not at all



■ Most certainly ■ Certainly ■ Probably ■ Unlikely ■ Not at all

## **Individual Comments**

Excellent.

KA Warwick Hospital, Warwick, UK

Very useful course to kick start my preparation and practice for exam.

	KS Warrington and Halton NHS trust, UK
Great.	
	AI
Good course.	
	NN Royal Stoke University Hospital, Stoke-on-Trent, UK

Excellent course!

QA Royal Marsden hospital, Sutton, UK



Doctors Academy is a UK-based International Non-Profit Organisation comprising of doctors, dentists and scientists that undertakes a diverse range of educational activities globally. The aim of the Academy is to disseminate information and exchange medical knowledge between professionals from diverse backgrounds working in a variety of healthcare settings. This is achieved by the provision of a number of attendance courses, publishing house, online resources and international events / competitions.

#### **Courses (a selection):**

#### **Undergraduate:**

- Final Year Medicine and Surgical Revision Courses
- Training the Clinical Anatomy Trainer
- Clinical Anatomy as Applied to Trauma and Emergency Medicine
- Surgical Anatomy of Important Operative Procedures
- Future Surgeons: Key Skills (RCSEd delivered)
- Structured Introduction to Surgical Skills

#### Postgraduate:

- MRCS Part A
- MRCEM Part A
- MRCS Part B OSCE
- DOHNS: Intensive Revision & OSCE
- Intercollegiate Basic Surgical Skills (RCSEd delivered)
- MRCP PACES Part 2
- FRCS (General Surgery) Exit Exam
- Cadaveric Ultrasound-Guided Musculoskeletal Intervention Course
- Ultrasound-Assisted Botulinum Toxin Injection for Neuromuscular Disorders
- Live Advanced Laparoscopic Colorectal Course



#### Forthcoming key events:

- International Medical Summer School
- International Academic and Research Conference
- World University Anatomy Challenge

#### **Publications**





#### publications.doctorsacademy.org

#### World Journal of Medical Education & Research



Peer-reviewed academic journal with ISSN.

No fee to view, read and download articles No subscription charges No submission fees No manuscript processing fee No publishing fee No cost to read, write or publish!

wjmer.co.uk

#### **Online Revision Resources**

DoctorExams consists of 1000s of questions with detailed explanations in MCQ, EMQ, SBA and SAQ formats. Questions are written by the Doctors Academy group of experienced clinicians and clinical academics, with mock exams and feedback on performance included to aid a candidate's focused revision of topics. Based on past exams, these questions are carefully crafted to suit the requirements of undergraduate students & postgraduate trainees undertaking relevant speciality exams.

#### **Resources for:**

- General Surgery Exams
- Dental Students

- Medical Students

- Plastic Surgery Exams

- DOHNS Exams

- International Entrance Exams
- MRCS Exams

#### www.doctorexams.co.uk