

## Cardiff MRCS OSCE Course: Five-Day Preparatory Course for MRCS OSCE

Feedback - April 2022

## Cardiff MRCS OSCE Course: Five-Day Preparatory Course for MRCS OSCE

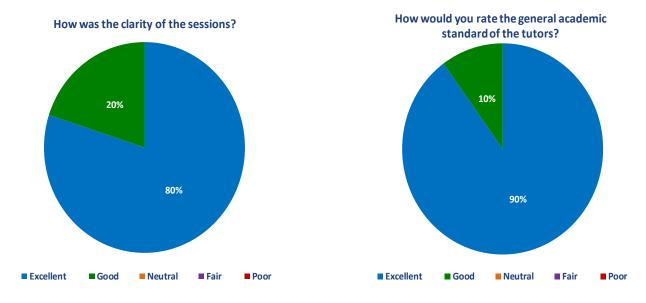
This five-day preparatory course provided the attendee with a thorough understanding of the topics on which to focus and the areas to prepare for the MRCS OSCE. The course was delivered through a robust method of small group teaching, individual OSCEs and interactive discussions, all of which aimed to guide the attendee to prepare for each component of the exam (all stations were covered during the five days). This course was suitable for those who had recently started their revision but were not fully prepared for the exam. It was structured for those sitting the exam four to six weeks later or those who wished to gain an understanding of the revision topics and techniques for the MRCS OSCE that they intend to sit in 3 to 4 months' time.

Day 1 and Day 2 focussed on the knowledge component of the exam, with emphasis placed on anatomy and pathology but also consideration of related microbiology and applied surgical sciences (physiology). Day 3 was divided into a morning session that covered clinical and procedural skills and an afternoon session that covered additional applied surgical sciences and critical care stations. Day 4 consisted of small group teaching using anatomical prosections, relevant pathological specimens, and osteology. A mock OSCE took place during the afternoon. Day 5 consisted of clinical examination stations in the morning and communication skills stations in the afternoon.

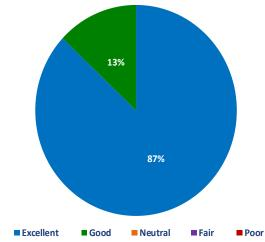
The programme and the teaching sessions reflected any changes introduced to the exam due to the COVID-19 pandemic.

	$\langle \rangle$
Course Information	
Venue:	College of Physicians and Surgeons of Cardiff, Cardiff Bay, Cardiff; School of Biosciences, Cardiff University
Dates:	20 <sup>th</sup> - 24 <sup>th</sup> April 2022
Attendance:	36 Delegates
Aimed at:	Candidates Preparing for the MRCS OSCE Examination
Course Fee:	£875.00

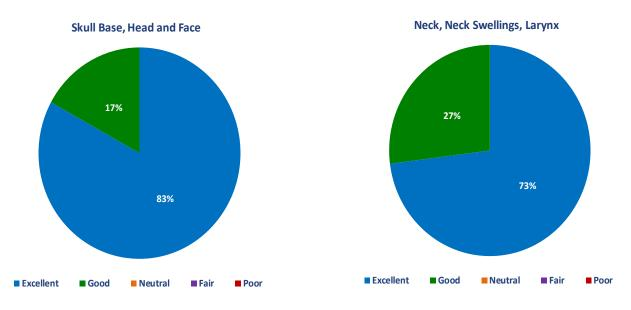




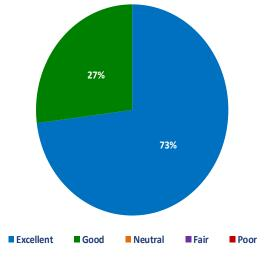




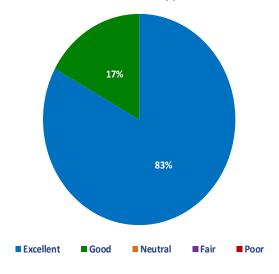


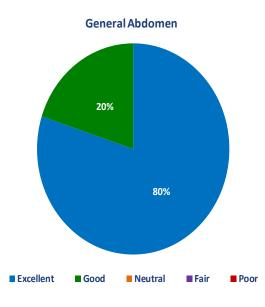


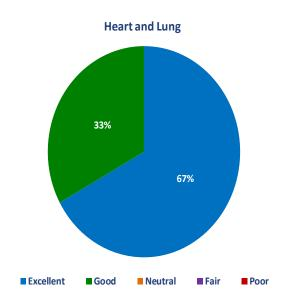




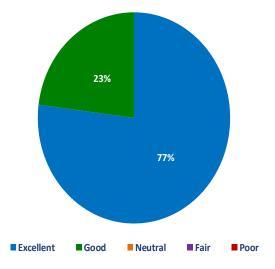
**Brachial Plexus and Upper Limb** 



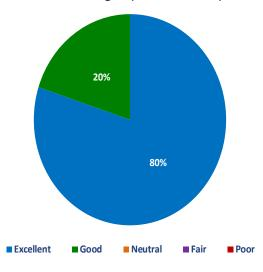


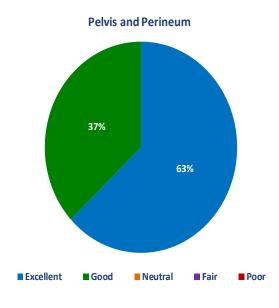


**Upper Limb Nerve Injuries** 

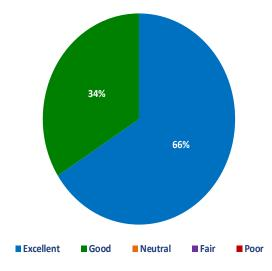


Abdominal Organs (Solid and Hollow)

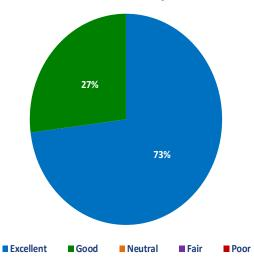




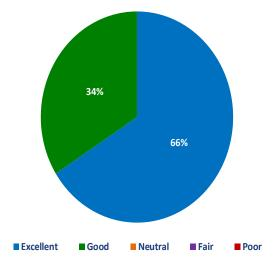
**Lumbosacral Plexus** 



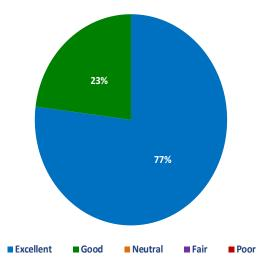




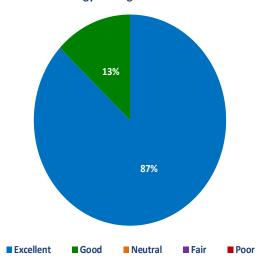


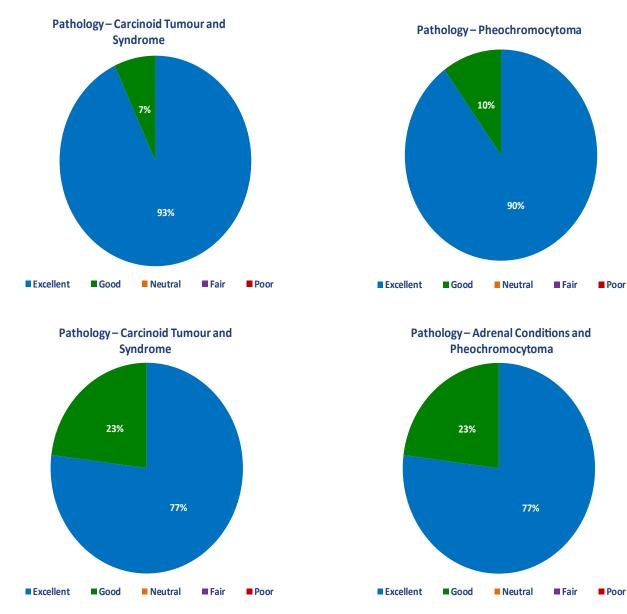


Lower Limb

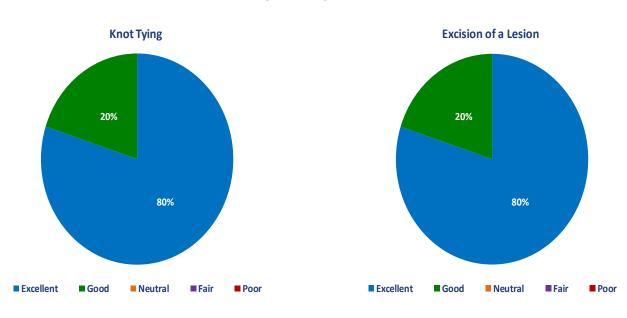


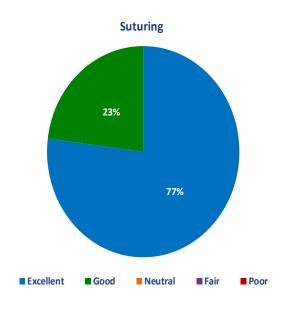
Pathology – Malignant Melanoma



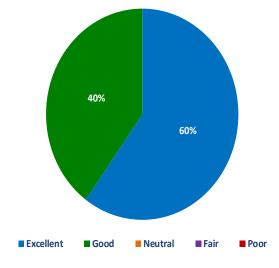


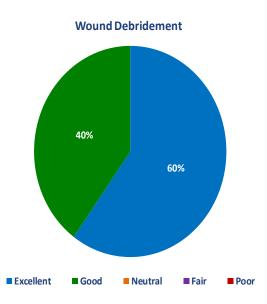


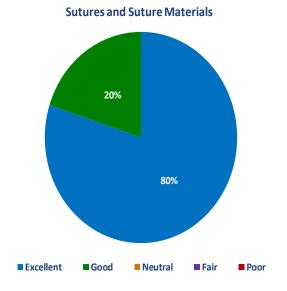


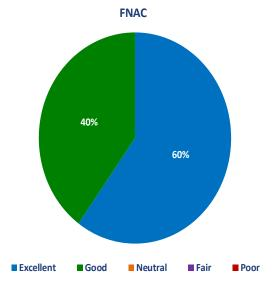




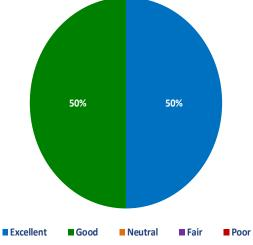


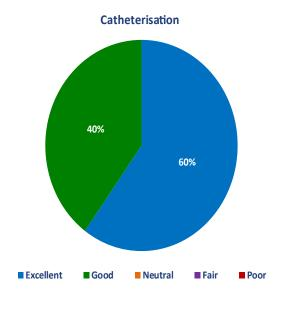




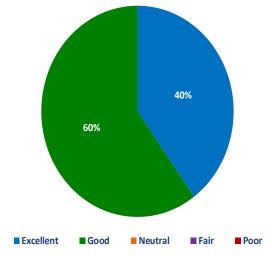


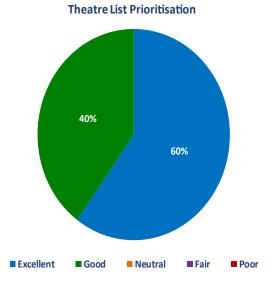




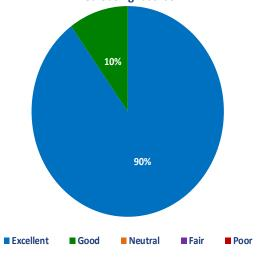




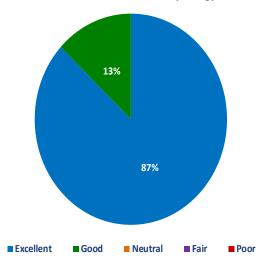




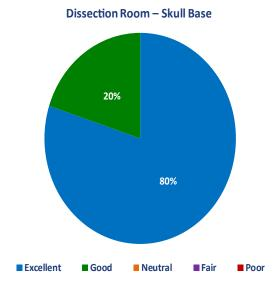
Burns, Trauma Physiology, Inotropes and Necrotising Fasciitis



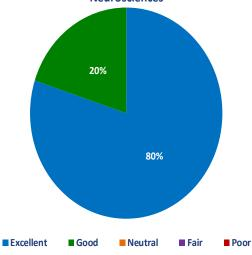




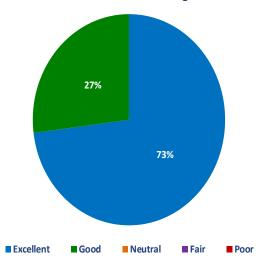


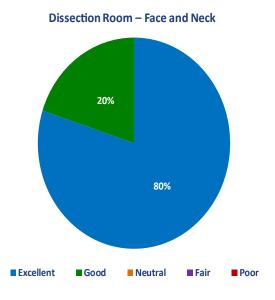


Dissection Room - Spine, Vertebrae and Neurosciences

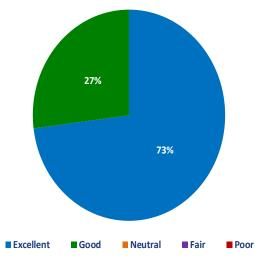


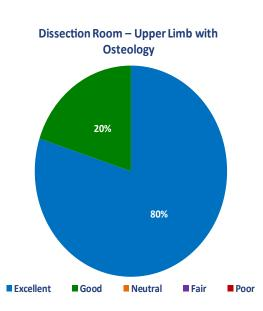
**Dissection Room - Solid Organs** 

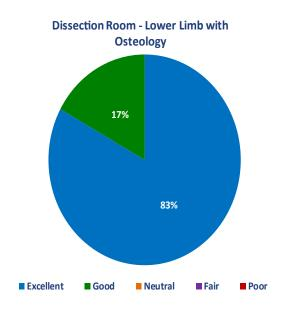




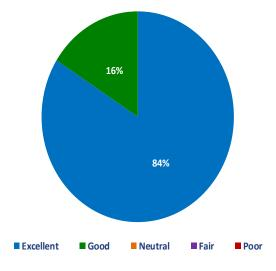
**Dissection Room - Abdomen and Pelvis** 

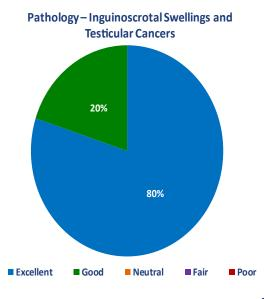


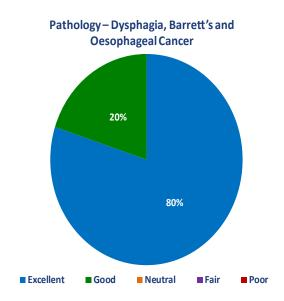




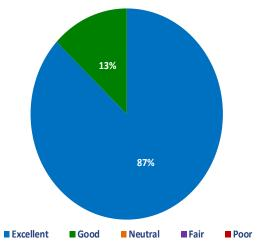




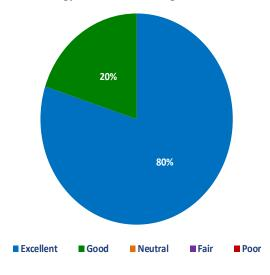


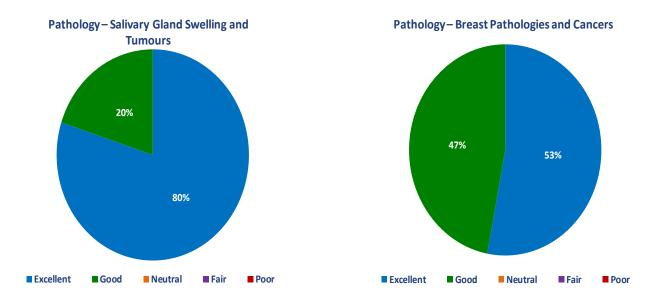


Pathology – Polyps, Colorectal Cancers and Colectomies

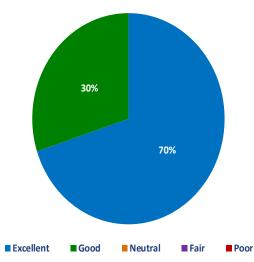


Pathology - Prostate Pathologies and Cancer

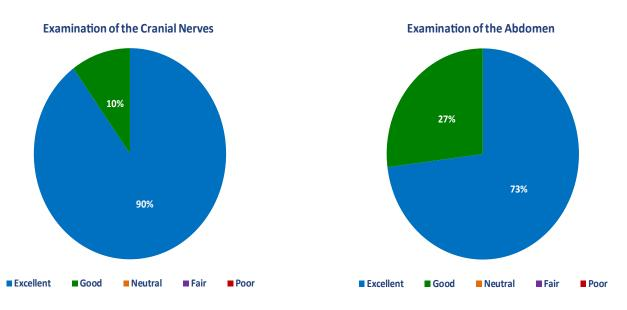




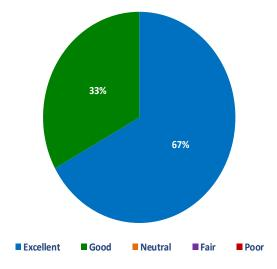
Pathology – Lung Cancer



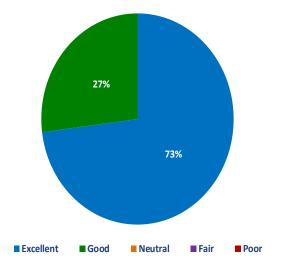




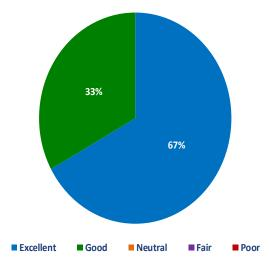


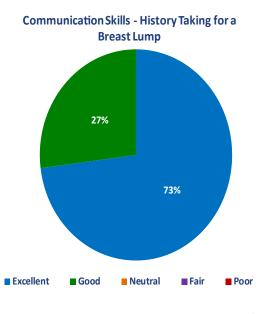


**Examination of the Shoulder and Back** 

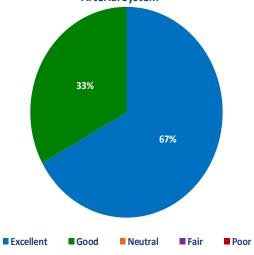


**Examination of the Cardiovascular System** 

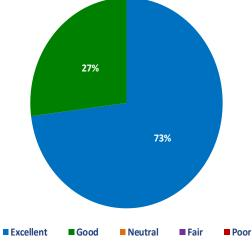


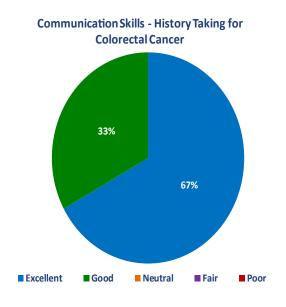


Examination of the Varicose Veins and Arterial System

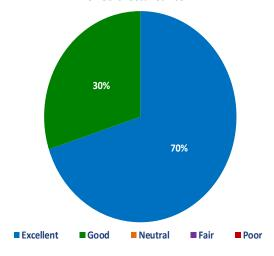


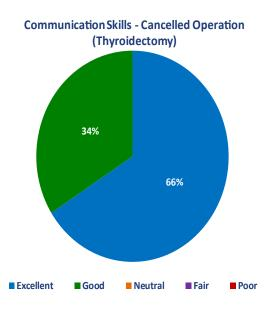
Communication Skills - Information Giving for Breast Cancer

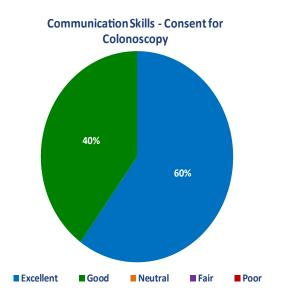




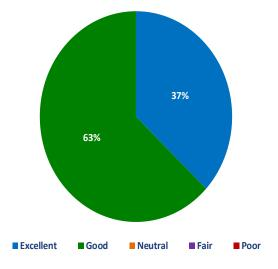


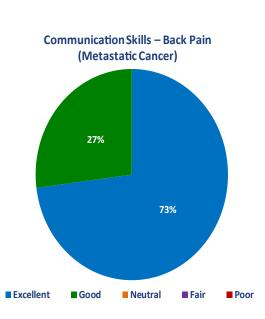




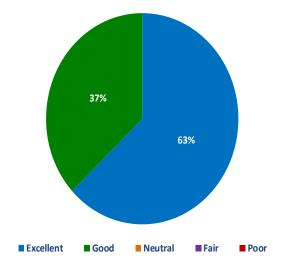


**Communication Skills - Self Discharge** 



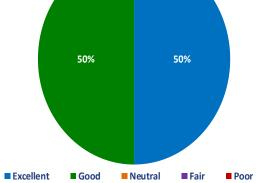




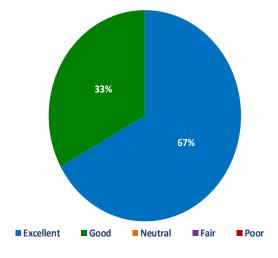


for Diagnostic Lumbar Puncture

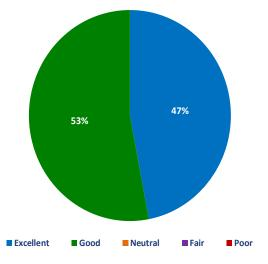
**Communication Skills - Information Giving** 



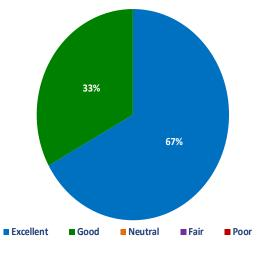
Communication Skills - Telephone Conversation with Consultant



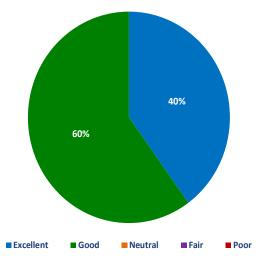
How were the facilities and venue?

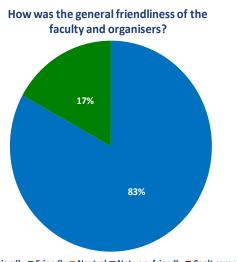


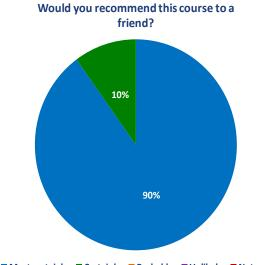
Communication Skills - Assessment of Patient's Capacity



How were the refreshments and lunch?

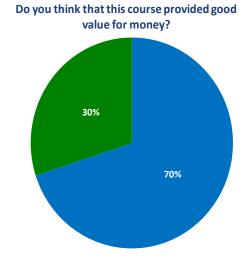






■ Very friendly ■ Friendly ■ Neutral ■ Not very friendly ■ Can't comment





■ Most certainly ■ Certainly ■ Probably ■ Unlikely ■ Not at all

## **Individual Comments**

Excellent and most helpful.

MG Kasturba Medical College, Manipal, India

Excellent course.

NJ Arrowe Park Hospital, Birkenhead, UK

Excellent.

#### FM James Cook University Hospital, Middlesbrough, UK

Although appears expensive, this was a very useful course with good coverage of topics and knowledge required for the exam, as well as opportunity to apply anatomy to cadaveric prosections, and practice examination and communication. It has reassured me on the level of knowledge needed for the exam and highlighted what I need to focus on.

#### KW North Bristol NHS Trust, UK

It was a very good course, although intense, was a wonderful learning experience. It has increased my knowledge and understanding of various aspects of surgery, has fine tuned my knowledge in many areas and has given a boost to my confidence. I now sincerely hope to pass the exam.

#### KN

Tameside and Glossop Integrated Care NHS Foundation Trust, UK

Very good.

#### AN Countess of Chester Hospital NHS Foundation Trust, UK

Very good!

AU Glangwili Hospital, Wales, UK

Perfect and gave me the boost I needed for the exam prep.

#### YA

Glasgow Royal Infirmary, Glasgow, UK

Overall excellent course before the exams. Doubled my confidence before the exams.

#### SS

Northampton General Hospital, Northampton, UK

## **Individual Comments**

Brilliant. Extremely knowledgeable tutor. Comprehensive coverage. Represents great value for money. Highly recommend it for anyone sitting part B. Would ideally have been timed a couple weeks prior.

#### TF Royal Manchester Infirmary, Manchester, UK

Incredible course. I would recommend this course above any resource in order to pass MRCS part B.

#### SS

Manchester Royal Infirmary, Manchester, UK

Excellent and relevant.

#### EP The Royal London Hospital, London, UK

Excellent! really relevant and improved my confidence.

#### AB Royal Surrey County Hospital, Guildford, UK

Fantastic course. Prof Enoch is a genius. Well worth the time, money and effort. Not normally a fan of courses but this exceeded expectations.

AA

#### Royal Liverpool University Hospital, Liverpool, UK

Prof Enoch very knowledgeable. Dr Rebecca is a perfect woman and the rest of tutors were very nice and supportive.

#### MA

Nottingham University Hospitals NHS Trust, UK

Very focused and intense preparation course.

CW

Wythenshawe Hospital, Wythenshawe, UK

Very well run and good team work. Prof Enoch's teaching was fantastic, and the other tutors who helped knew their specialities thoroughly.

### KK

Salford Royal Hospital, Salford, UK

Very well organised, relevant and covers all knowledge required.

#### OA

Royal Berkshire Hospital, Reading, UK



Doctors Academy is a UK-based International Non-Profit Organisation comprising of doctors, dentists and scientists that undertakes a diverse range of educational activities globally. The aim of the Academy is to disseminate information and exchange medical knowledge between professionals from diverse backgrounds working in a variety of healthcare settings. This is achieved by the provision of a number of attendance courses, publishing house, online resources and international events / competitions.

#### **Courses (a selection):**

#### **Undergraduate:**

- Final Year Medicine and Surgical Revision Courses
- Training the Clinical Anatomy Trainer
- Clinical Anatomy as Applied to Trauma and Emergency Medicine
- Surgical Anatomy of Important Operative Procedures
- Future Surgeons: Key Skills (RCSEd delivered)
- Structured Introduction to Surgical Skills

#### **Postgraduate:**

- MRCS Part A
- MRCEM Part A
- MRCS Part B OSCE
- DOHNS: Intensive Revision & OSCE
- Intercollegiate Basic Surgical Skills (RCSEd delivered)
- MRCP PACES Part 2
- FRCS (General Surgery) Exit Exam
- Cadaveric Ultrasound-Guided Musculoskeletal Intervention Course
- Ultrasound-Assisted Botulinum Toxin Injection for Neuromuscular Disorders
- Live Advanced Laparoscopic Colorectal Course



#### Forthcoming key events:

- International Medical Summer School
- International Academic and Research Conference
- World University Anatomy Challenge

#### **Publications**





#### publications.doctorsacademy.org

#### World Journal of Medical Education & Research



Peer-reviewed academic journal with ISSN.

No fee to view, read and download articles No subscription charges No submission fees No manuscript processing fee No publishing fee No cost to read, write or publish!

wjmer.co.uk

#### **Online Revision Resources**

DoctorExams consists of 1000s of questions with detailed explanations in MCQ, EMQ, SBA and SAQ formats. Questions are written by the Doctors Academy group of experienced clinicians and clinical academics, with mock exams and feedback on performance included to aid a candidate's focused revision of topics. Based on past exams, these questions are carefully crafted to suit the requirements of undergraduate students & postgraduate trainees undertaking relevant speciality exams.

#### **Resources for:**

- General Surgery Exams
- Dental Students

- Medical Students

- Plastic Surgery Exams

- DOHNS Exams

- International Entrance Exams
- MRCS Exams

#### www.doctorexams.co.uk