

Cardiff MRCS OSCE Course: Five-Day Preparatory Course for MRCS OSCE

Feedback - April 2023

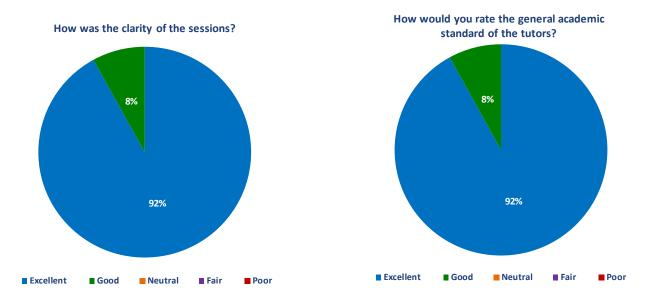
Cardiff MRCS OSCE Course: Five-Day Preparatory Course for MRCS OSCE

This five-day preparatory course provided the attendee with a thorough understanding of the topics on which to focus and the areas to prepare for the MRCS OSCE. The course was delivered through a robust method of small group teaching, individual OSCEs and interactive discussions, all of which aimed to guide the attendee to prepare for each component of the exam (all stations were covered during the five days).

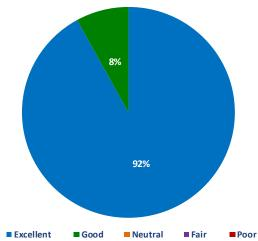
Day 1 and Day 2 focussed on the knowledge component of the exam, with emphasis placed on anatomy and pathology but also consideration of related microbiology and applied surgical sciences (physiology). Day 3 was divided into a morning session that covered clinical and procedural skills and an afternoon session that covered additional applied surgical sciences and critical care stations. Day 4 consisted of small group teaching using anatomical prosections, relevant pathological specimens, and osteology. A mock OSCE took place during the afternoon. Day 5 consisted of clinical examination stations in the morning and communication skills stations in the afternoon.

Course Information	
Venue:	College of Physicians and Surgeons of Cardiff, Cardiff Bay, Cardiff; School of Biosciences, Cardiff University
Dates:	26 th - 30 th April 2023
Attendance:	35 Delegates
Aimed at:	Candidates Preparing for the MRCS OSCE Examination
Course Fee:	£875.00

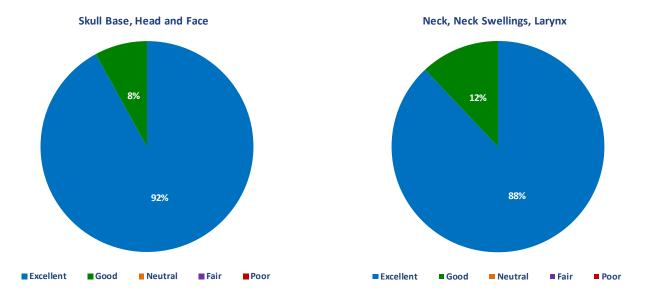




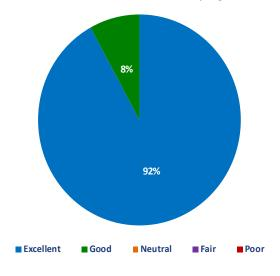
How do you rate the relevance of the course to your studies?



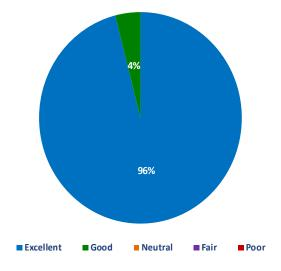
Wednesday 26th and Thursday 27th April 2023



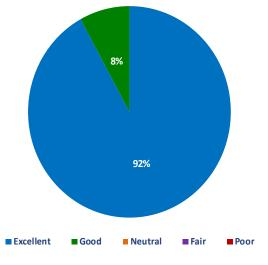


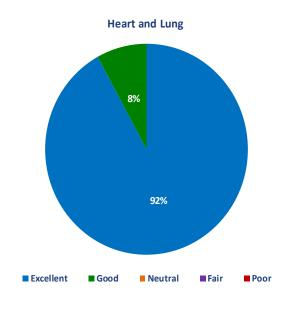




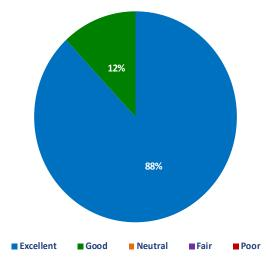


General Abdomen

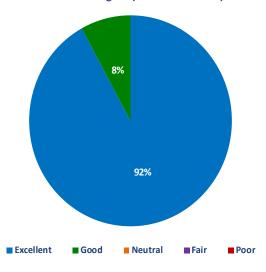


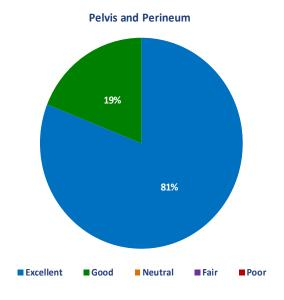


Upper Limb Nerve Injuries

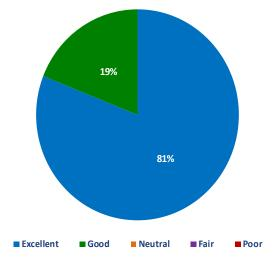


Abdominal Organs (Solid and Hollow)

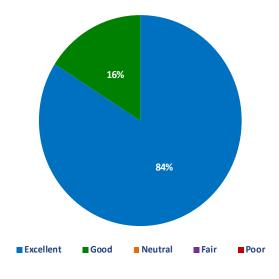




Spinal Cord and Spinal Cord Syndromes

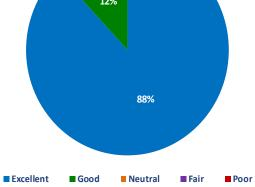


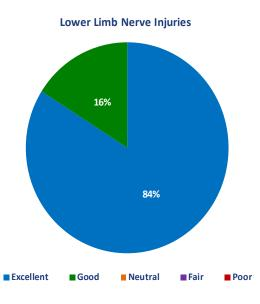
Lumbosacral Plexus





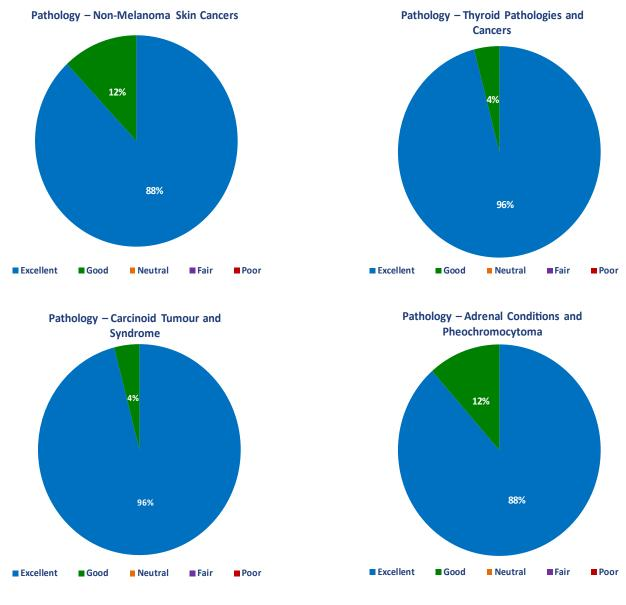
Lower Limb



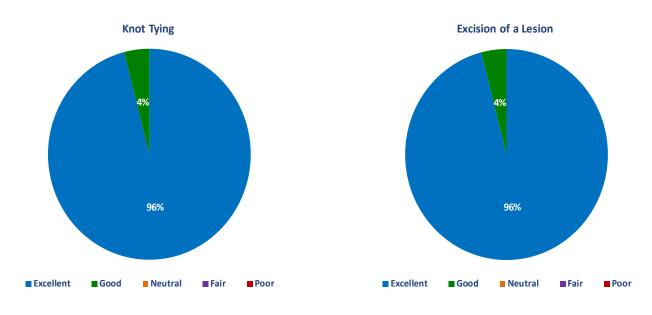


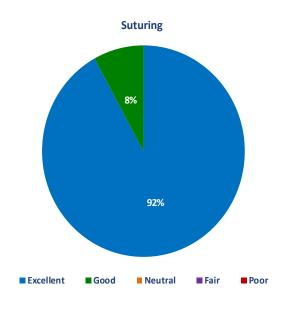




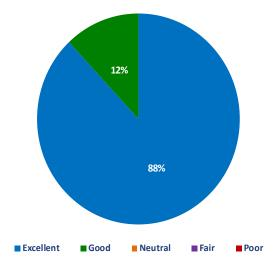


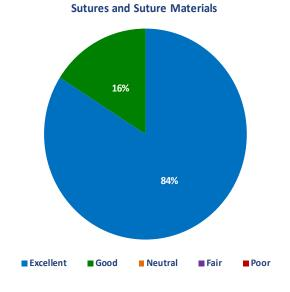




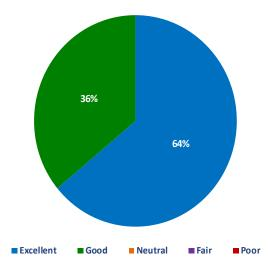


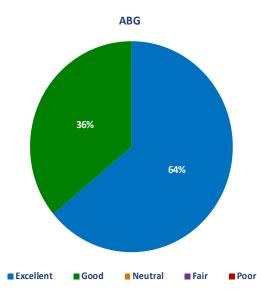
Chest Drain Insertion



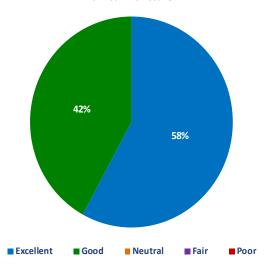


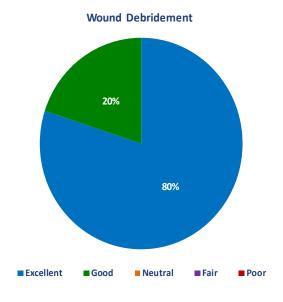
Cannulation



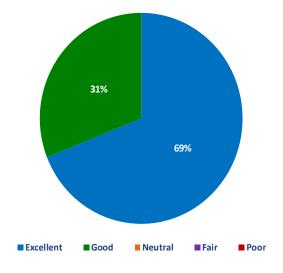


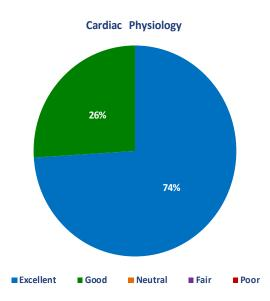
Lumbar Puncture





Aneurysm, Thermoregulation and Sepsis





Renal Physiology and Acid-Base Balance

Neutral

Poor

Fair

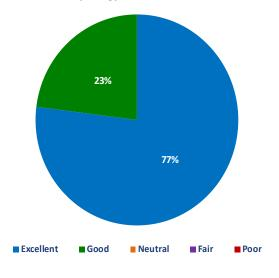
Drainage of an Abscess

80%

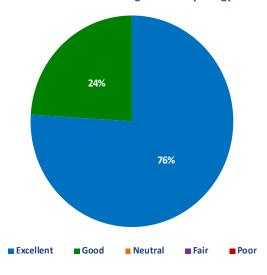
20%

Good

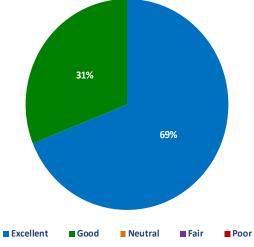
Excellent



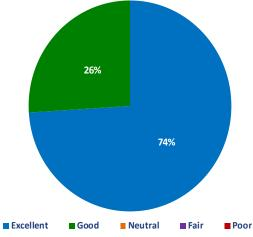
Haemostasis and Coagulation Physiology

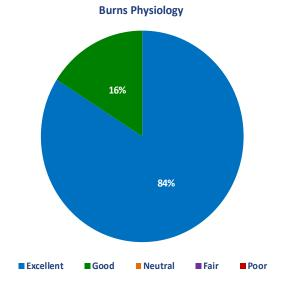




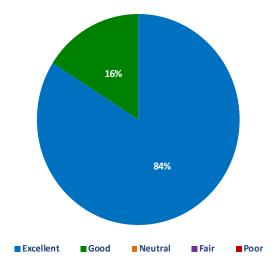




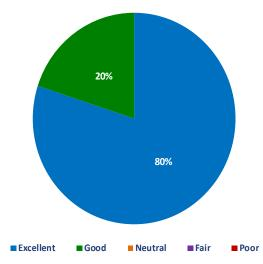


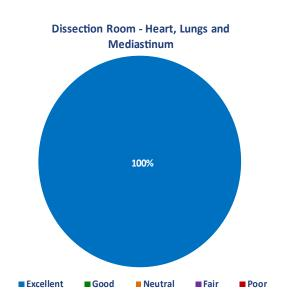


Pathology - Necrotising Fasciitis



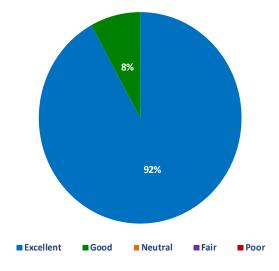




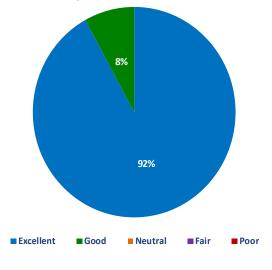


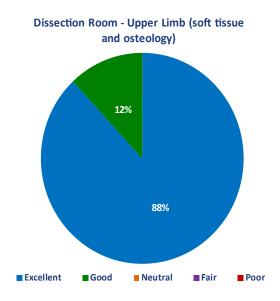
Saturday 29th April 2023



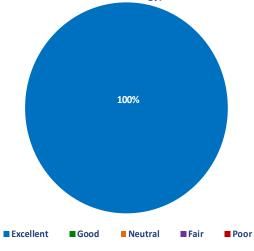




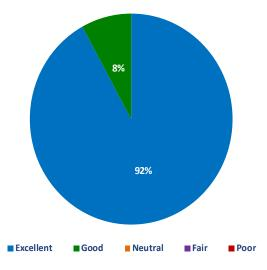


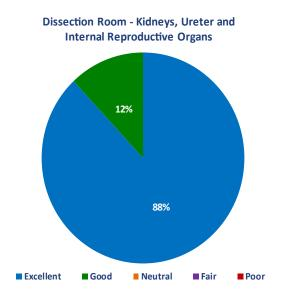


Dissection Room - Lower Limb (soft tissue and osteology)

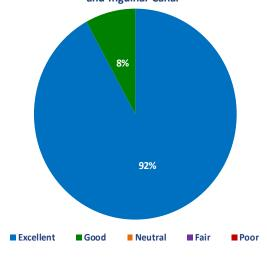


Dissection Room - Skull Base and Foramina

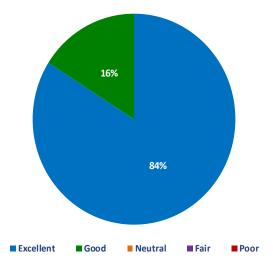


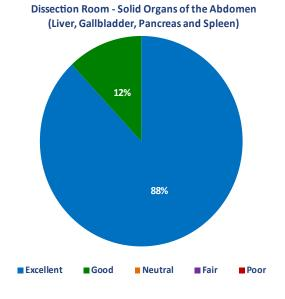




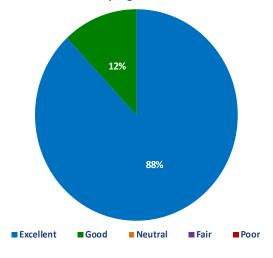


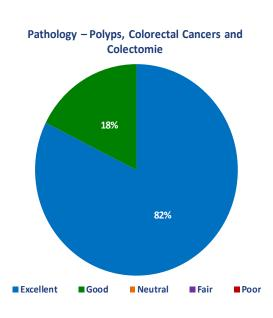


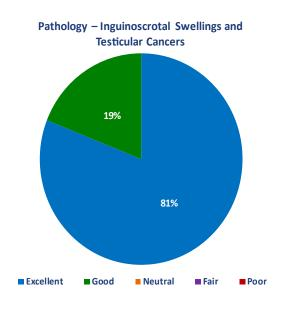


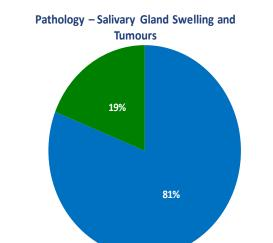


Pathology – Dysphagia, Barrett's and Oesophageal Cancer









Pathology – Lung Cancer

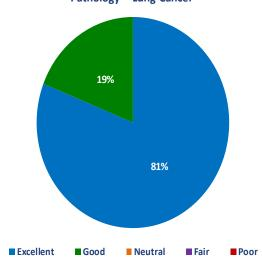
Neutral

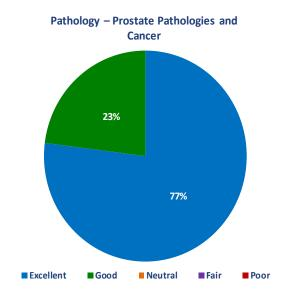
Fair

Poor

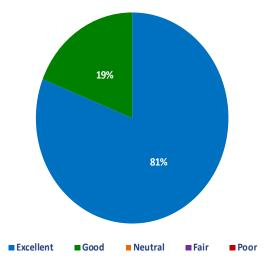
Good

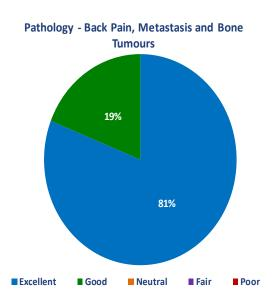
Excellent

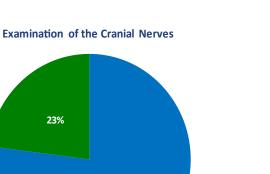




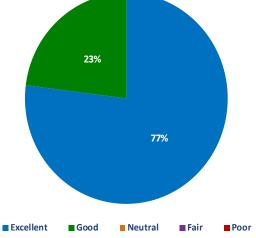
Pathology – Breast Pathologies and Cancers



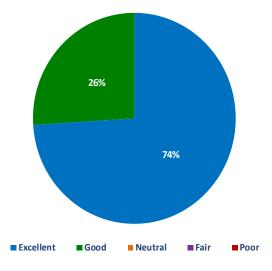




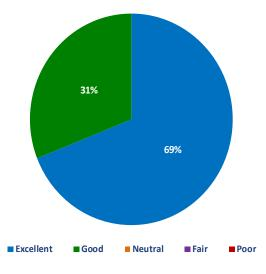


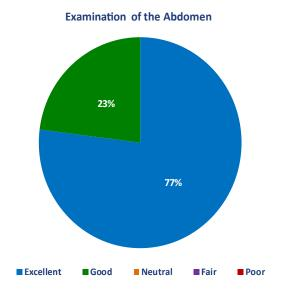


Examination of the Hip and Knee

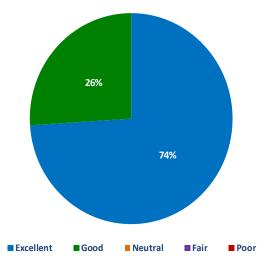


Examination of the Neck and Thyroid

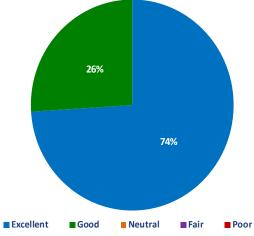


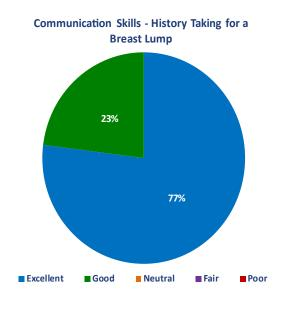


Examination of the Shoulder and Back

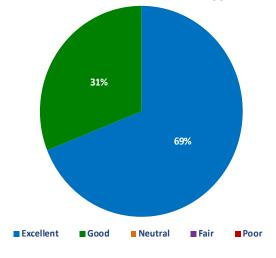


Examination of the Varicose Veins and **Arterial System**

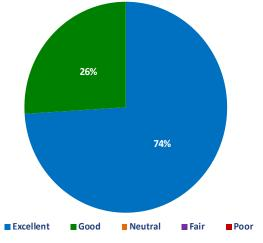


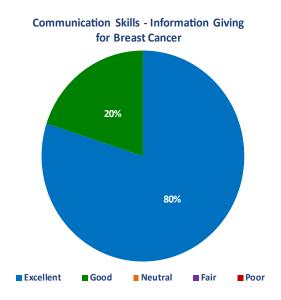




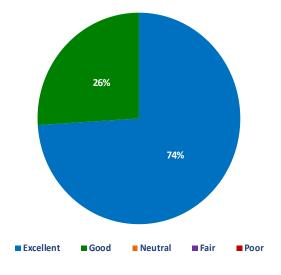




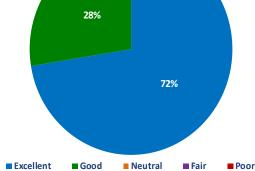


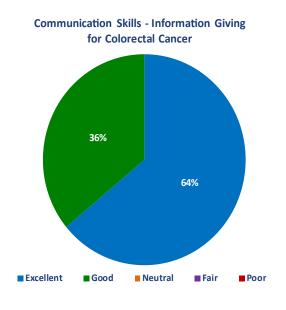


Communication Skills - Self Discharge

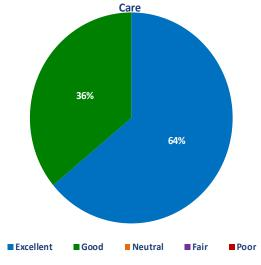


Communication Skills - History Taking for Peripheral Vascular Disease

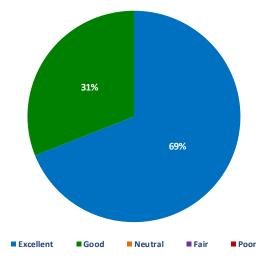


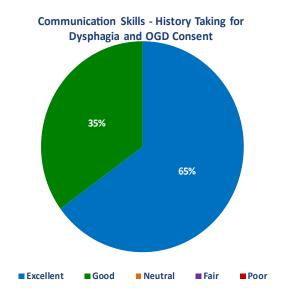




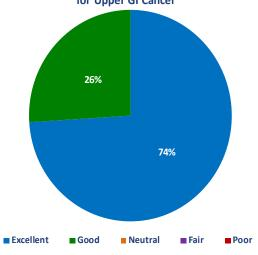


How were the facilities and venue?

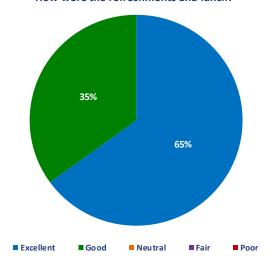


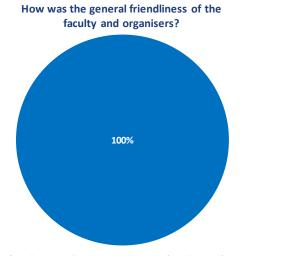


Communication Skills - Information Giving for Upper GI Cancer

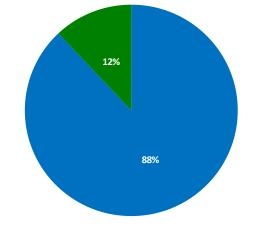


How were the refreshments and lunch?



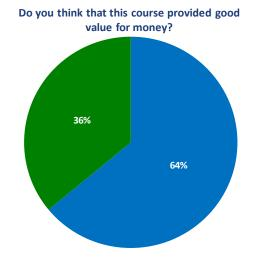






Very friendly Friendly Neutral Not very friendly Can't comment Most certainly





Most certainly Certainly Probably Unlikely Not at all

Individual Comments

Well organised, well run course.

DT Morriston Hospital, Swansea, UK

Amazing course. Very well organised and very professional team.

HI

University Hospitals Birmingham NHS Foundation Trust, UK

It was excellent.

GB Wrightington Hospital, Wrightington, UK

Exceptional course with clear delivery of course content pitched at an appropriate level.

FG

Manchester Royal Infirmary, Manchester, UK

The course is well structured and the organisers ensure it runs to time. There are a good amount of breaks with refreshments to help to maintain focus throughout the course. The teaching is relevant to the syllabus and in a style the will reflect the exam, which means that the study aids are really helpful for post-course revision. I feel much better prepared to sit the exam having completed this course.

ES

Royal Glamorgan Hospital, Llantrisant, UK

Excellent course, would recommend to all my colleagues.

SM

Royal Stoke University Hospital NHS Trust, UK

I was extremely impressed with the professionalism of the team and the delivery of the course. Would thoroughly recommend to others preparing for MRCS Part B.

ΤE

Royal Berkshire NHS Foundation Trust, UK

Excellent course, helped me in identifying my weak spots, would highly recommend.

UA

Medway Maritime Hospital, Kent, UK

Great course organised by fantastic team at Doctors Academy.

OR

East Kent Hospitals University NHS Trust, UK

Fantastic. We'll organised and delivered to an exceptional standard..

PC

Southampton General Hospital, Southampton, UK

Individual Comments

Was intense but very helpful course!

CK Hull Royal Infirmary, Hull, UK

The course was amazing...well organised and managed in a way that we don't get tired with regular breaks....very good attempt at not only teaching but also prepping for possible scenario in exams like actor/patient going off script ... consultant not responding and questions which we are not prepared for I would surely recommend to my friend...and I am happy that I attended the course.

NV

Furness General Hospital, Barrow in Furness, UK

Intensive but comprehensive course with extremely knowledgeable faculty for the exam.

RS University Hospital of Wales, Cardiff, UK

Very thorough.

NJ Wythenshawe Hospital, Manchester, UK

Excellent course, thank you.

GC Musgrove Park Hospital, Taunton, UK

Very useful intensive course. Use of regular breaks meant the content was manageable. Some subjects perhaps given too much detail but very engaging and interesting teaching still. Very well organised and efficient, especially for day in dissection rooms. Most helpful element was mock OSCE so any way this could be expanded would be useful, eg. pathology stations, more anatomy stations. Thanks very much!

CR Manchester Royal Infirmary, Manchester, UK

A very well organised and well run course.

MH University Hospital, Birmingham, UK



Doctors Academy is a UK-based International Non-Profit Organisation comprising of doctors, dentists and scientists that undertakes a diverse range of educational activities globally. The aim of the Academy is to disseminate information and exchange medical knowledge between professionals from diverse backgrounds working in a variety of healthcare settings. This is achieved by the provision of a number of attendance courses, publishing house, online resources and international events / competitions.

Courses (a selection):

Undergraduate:

- Final Year Medicine and Surgical Revision Courses
- Training the Clinical Anatomy Trainer
- Clinical Anatomy as Applied to Trauma and Emergency Medicine
- Surgical Anatomy of Important Operative Procedures
- Future Surgeons: Key Skills (RCSEd delivered)
- Structured Introduction to Surgical Skills

Postgraduate:

- MRCS Part A
- MRCEM Part A
- MRCS Part B OSCE
- DOHNS: Intensive Revision & OSCE
- Intercollegiate Basic Surgical Skills (RCSEd delivered)
- MRCP PACES Part 2
- FRCS (General Surgery) Exit Exam
- Cadaveric Ultrasound-Guided Musculoskeletal Intervention Course
- Ultrasound-Assisted Botulinum Toxin Injection for Neuromuscular Disorders
- Live Advanced Laparoscopic Colorectal Course



Forthcoming key events:

- International Medical Summer School
- International Academic and Research Conference
- World University Anatomy Challenge

Publications





publications.doctorsacademy.org

World Journal of Medical Education & Research



Peer-reviewed academic journal with ISSN.

No fee to view, read and download articles No subscription charges No submission fees No manuscript processing fee No publishing fee No cost to read, write or publish!

wjmer.co.uk

Online Revision Resources

DoctorExams consists of 1000s of questions with detailed explanations in MCQ, EMQ, SBA and SAQ formats. Questions are written by the Doctors Academy group of experienced clinicians and clinical academics, with mock exams and feedback on performance included to aid a candidate's focused revision of topics. Based on past exams, these questions are carefully crafted to suit the requirements of undergraduate students & postgraduate trainees undertaking relevant speciality exams.

Resources for:

- General Surgery Exams
- Dental Students

- Medical Students

- Plastic Surgery Exams

- DOHNS Exams

- International Entrance Exams
- MRCS Exams

www.doctorexams.co.uk