



Cardiff MRCS OSCE Course: Five-Day Preparatory Course for MRCS OSCE

Feedback - September 2022

Cardiff MRCS OSCE Course: Five-Day Preparatory Course for MRCS OSCE

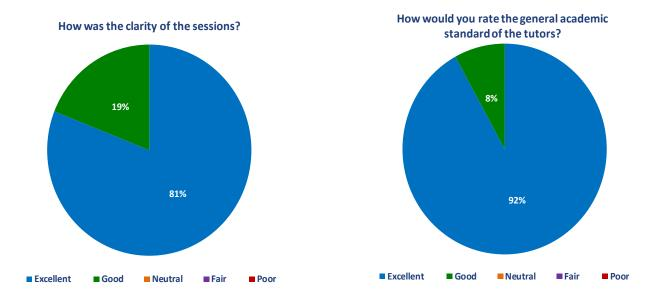
This five-day preparatory course provided the attendee with a thorough understanding of the topics on which to focus and the areas to prepare for the MRCS OSCE. The course was delivered through a robust method of small group teaching, individual OSCEs and interactive discussions, all of which aimed to guide the attendee to prepare for each component of the exam (all stations were covered during the five days). This course was suitable for those who had recently started their revision but were not fully prepared for the exam. It was structured for those sitting the exam four to six weeks later or those who wished to gain an understanding of the revision topics and techniques for the MRCS OSCE that they intend to sit in 3 to 4 months' time.

Day 1 and Day 2 focussed on the knowledge component of the exam, with emphasis placed on anatomy and pathology but also consideration of related microbiology and applied surgical sciences (physiology). Day 3 was divided into a morning session that covered clinical and procedural skills and an afternoon session that covered additional applied surgical sciences and critical care stations. Day 4 consisted of small group teaching using anatomical prosections, relevant pathological specimens, and osteology. A mock OSCE took place during the afternoon. Day 5 consisted of clinical examination stations in the morning and communication skills stations in the afternoon.

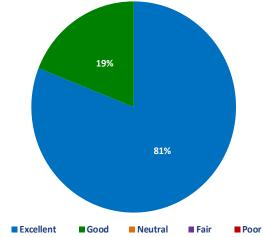
The programme and the teaching sessions reflected any changes introduced to the exam due to the COVID-19 pandemic.

Cοι	urse Information
Venue:	College of Physicians and Surgeons of Cardiff, Cardiff Bay, Cardiff; School of Biosciences, Cardiff University
Dates:	7 th - 11 th September 2022
Attendance:	36 Delegates
Aimed at:	Candidates Preparing for the MRCS OSCE Examination
Course Fee:	£875.00

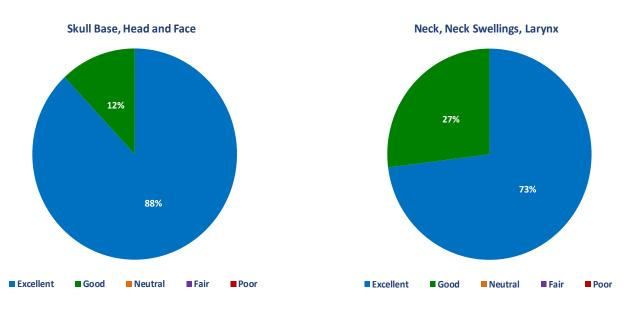




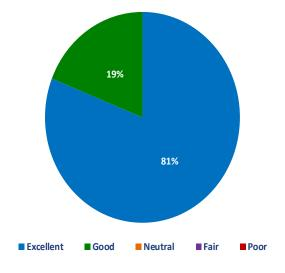




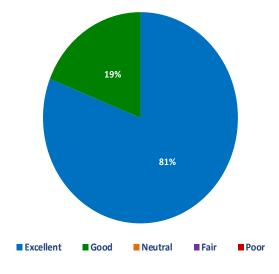


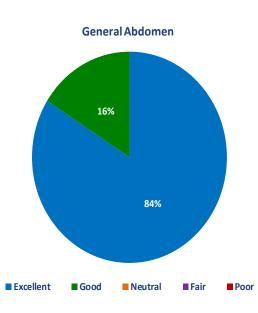


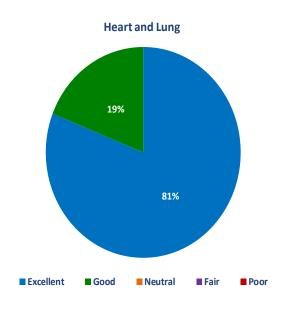




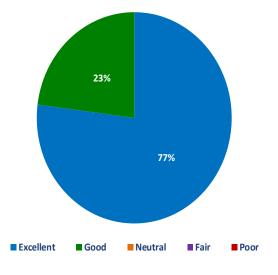
Brachial Plexus and Upper Limb



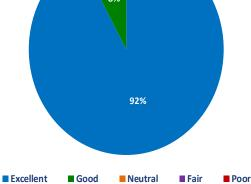


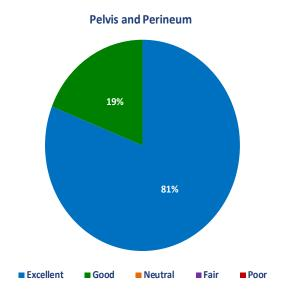


Upper Limb Nerve Injuries

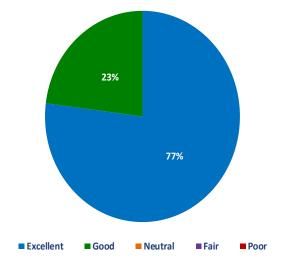


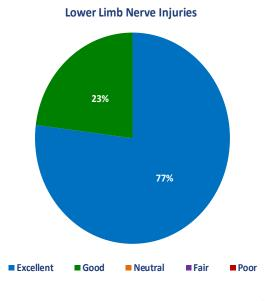
Abdominal Organs (Solid and Hollow)



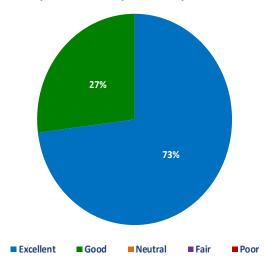




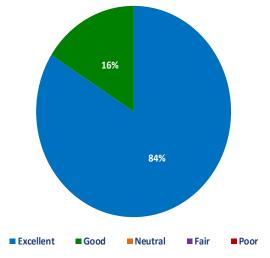




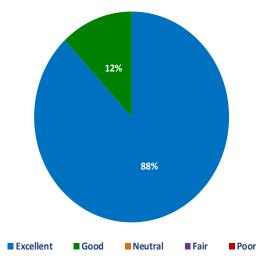
Spinal Cord and Spinal Cord Syndromes

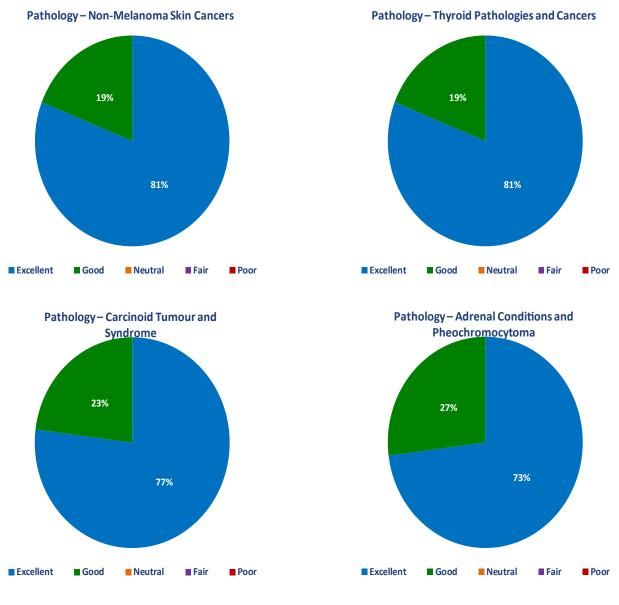




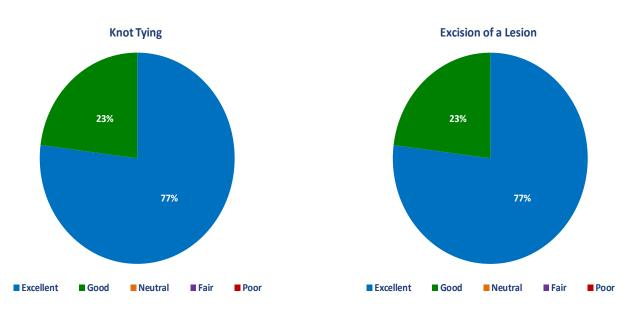


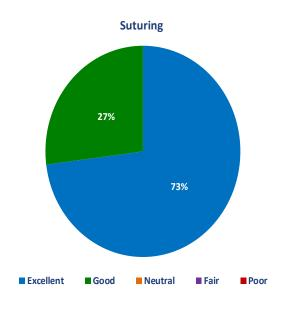
Pathology – Malignant Melanoma



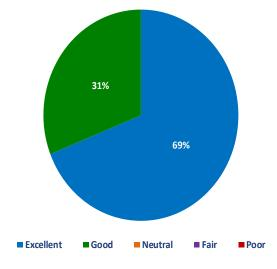


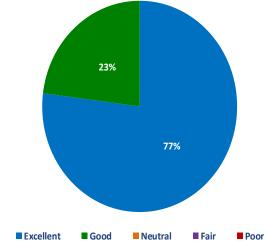




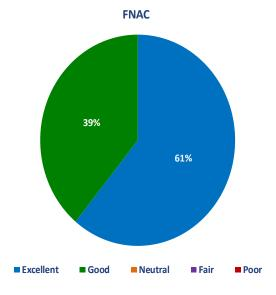


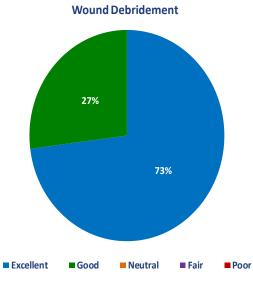




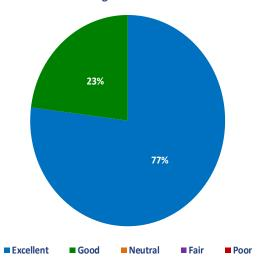


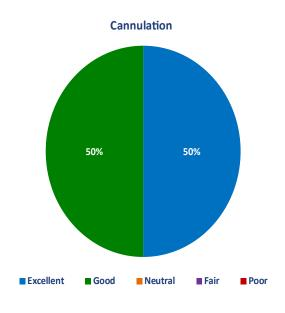
Sutures and Suture Materials



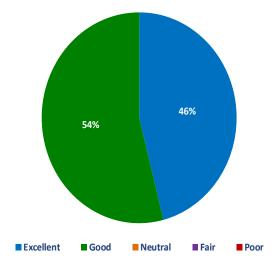


Drainage of an Abscess

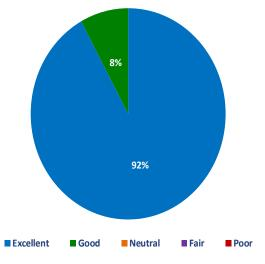


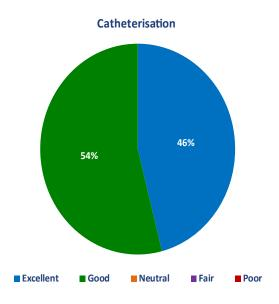




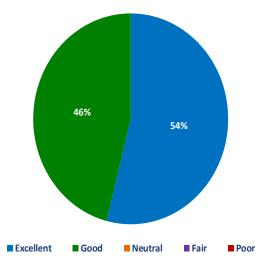


Cardiac Physiology

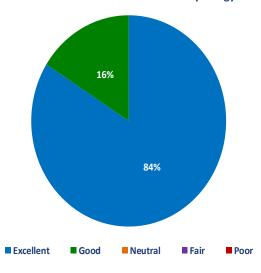


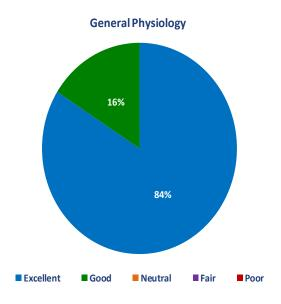


Respiratory Physiology and Sepsis

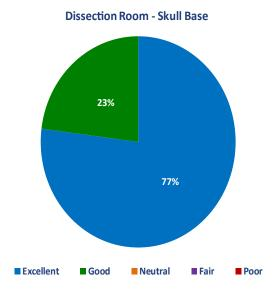


Gastrointestinal and Nutritional Physiology

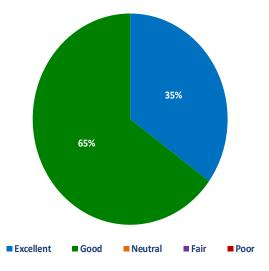




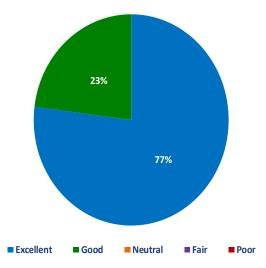
Saturday 10th September 2022



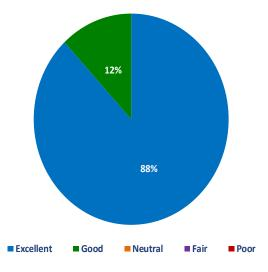
Dissection Room - Spine and Vertebrae

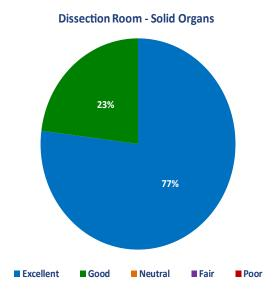


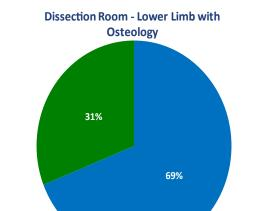
Dissection Room - Face and Neck



Dissection Room - Abdomen and Pelvis

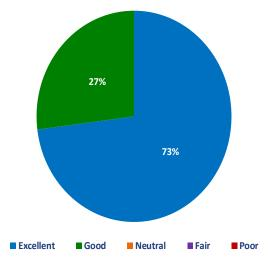


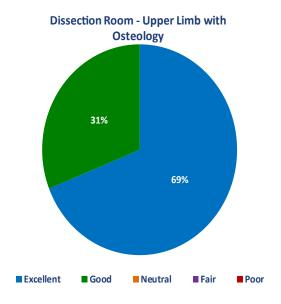




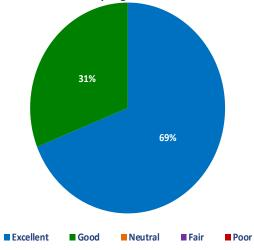
Excellent Good Neutral Fair Poor

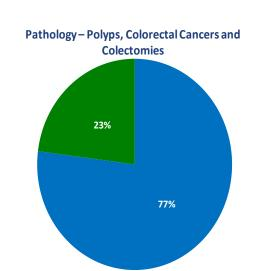












Neutral

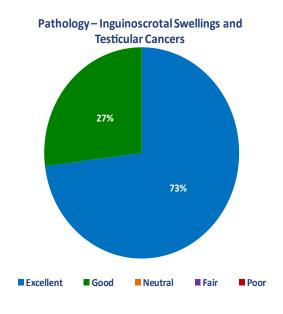
Fair

www.doctorsacademy.org

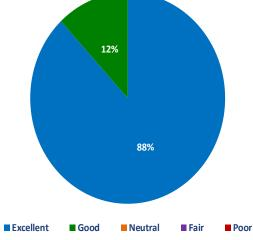
Excellent

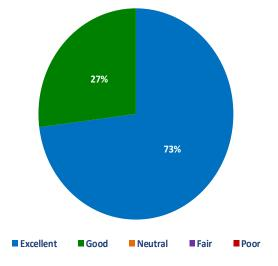
Good

Poor



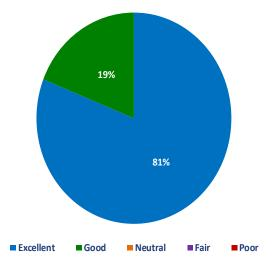




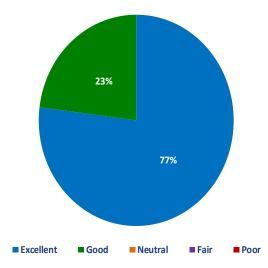


Pathology - Prostate Pathologies and Cancer

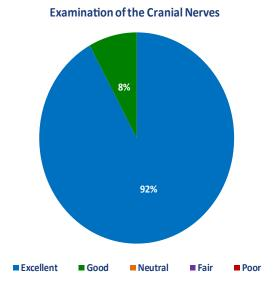
Pathology – Breast Pathologies and Cancers



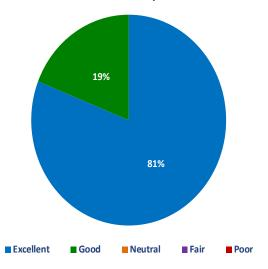


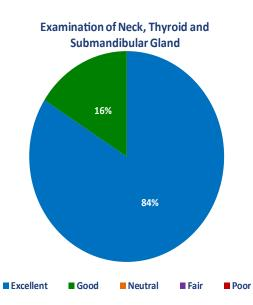


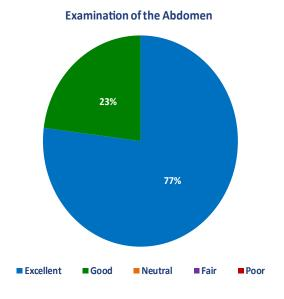




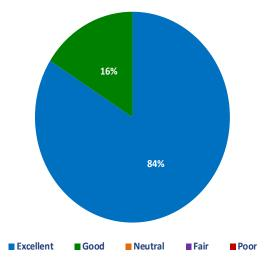
Examination of the Hip and Knee



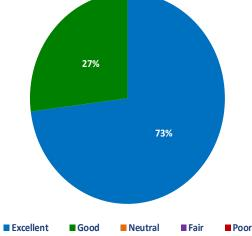


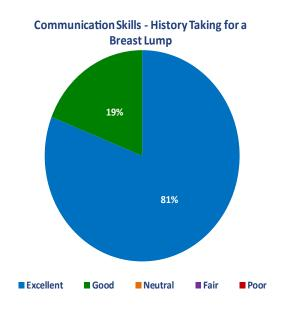


Examination of the Shoulder and Back

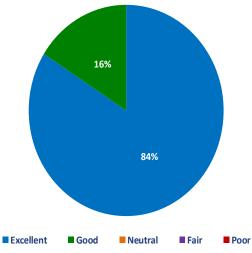


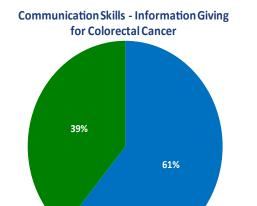
Examination of the Varicose Veins and Arterial System











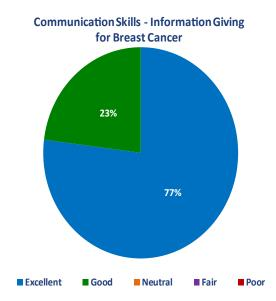
Neutral

Fair

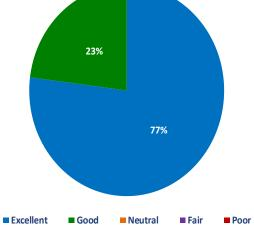
Poor

Excellent

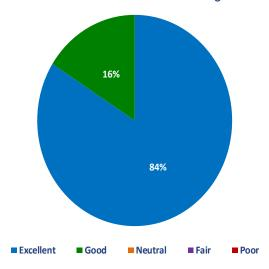
Good

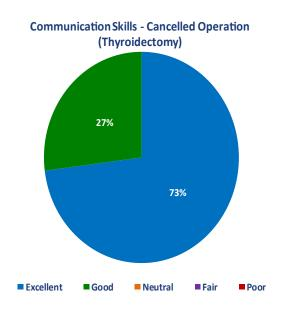




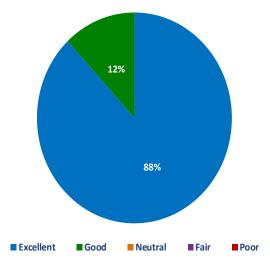


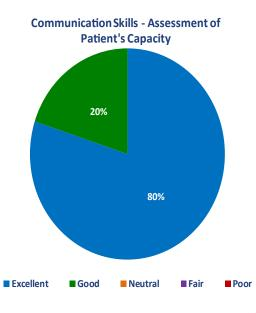
Communication Skills - Self Discharge

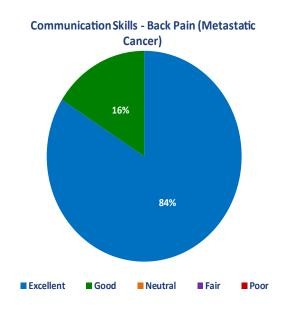




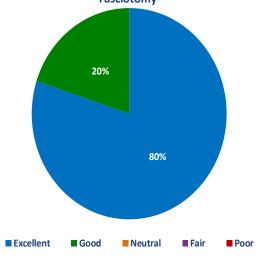
Communication Skills - Acoustic Neuroma



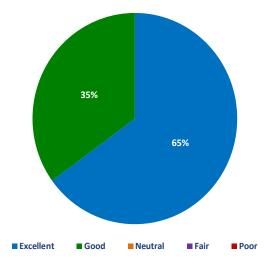


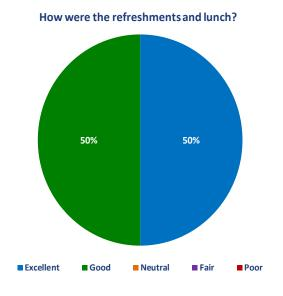


Communication Skills - Consent for Fasciotomy

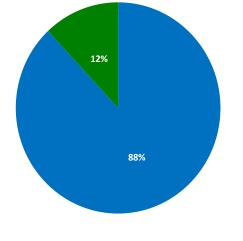


How were the facilities and venue?

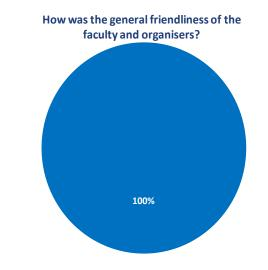




Would you recommend this course to a friend?

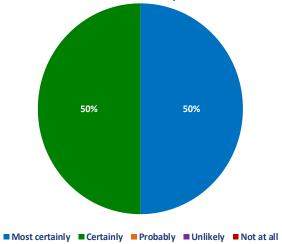


Most certainly Certainly Probably Unlikely Not at all



■ Very friendly ■ Friendly ■ Neutral ■ Not very friendly ■ Can't comment

Do you think that this course provided good value for money?



Individual Comments

Amazing course, excellent organisation. Prof. Enoch is an amazing teacher.		
SB Wrightington Wigan and Leigh NHS Teaching Hospitals, UK		
Amazing.		
MK University Hospitals Coventry and Warwickshire NHS Trust, UK Excellent.		
NA Weston General Hospital, Weston-super-Mare, UK		
Good.		
RB Castle Hill Hospital, Cottingham, UK		
Excellent course.		
DS North Bristol NHS Trust, UK		
Very good.		
AT John Radcliffe Hospital, Headington, UK		
The course was very intense, but filled with high-yield topics and information.		
KR Point Fortin Hospital, Trinidad and Tobago, UK		
All relevant! Dr Enoch is amazing and his fabulous team!		
SS Nottingham University Hospitals, Nottingham, UK		
Excellent.		
SV Kingston Hospital, Surrey, UK		
Excellent and very thorough course covering several important topics. Greatly enjoyed the course.		
WB North Bristol NHS Trust, UK		

Individual Comments

This course is very good! Having never done an OSCE in the UK, I feel that without this course I wouldn't stand a chance to pass this exam, but having done it, I now understand what things I need to focus on in the next few weeks leading up to the exam, and lots of tips and tricks for the day itself.

IP

James Cook Hospital, Middlesbrough, UK

Excellent course. Very well organised. I particularly enjoyed the anatomy dissection room amd clinical examination teaching.

KQ Russells Hall Hospital, Dudley, UK

Very good and relevant. Provided lots of very useful information for the exam.

AY Raigmore Hospital, Scotland, UK

Incredible and very valuable, small teaching sessions were spot on.

AK Sandwell and West Birmingham Hospitals NHS Trust, UK

Excellent course.

ZA

Alder Hey Children's Hospital, Liverpool, UK

Excellent course. Precise and compact. Relevant for the purpose of the exam.

AN The Walton Centre, Liverpool, UK

It was a very concise overview of all the relevant topics and the best anatomy demonstration I have even been to!

MT

John Radcliffe Hospital, OUH NHS Trust, UK



Doctors Academy is a UK-based International Non-Profit Organisation comprising of doctors, dentists and scientists that undertakes a diverse range of educational activities globally. The aim of the Academy is to disseminate information and exchange medical knowledge between professionals from diverse backgrounds working in a variety of healthcare settings. This is achieved by the provision of a number of attendance courses, publishing house, online resources and international events / competitions.

Courses (a selection):

Undergraduate:

- Final Year Medicine and Surgical Revision Courses
- Training the Clinical Anatomy Trainer
- Clinical Anatomy as Applied to Trauma and Emergency Medicine
- Surgical Anatomy of Important Operative Procedures
- Future Surgeons: Key Skills (RCSEd delivered)
- Structured Introduction to Surgical Skills

Postgraduate:

- MRCS Part A
- MRCEM Part A
- MRCS Part B OSCE
- DOHNS: Intensive Revision & OSCE
- Intercollegiate Basic Surgical Skills (RCSEd delivered)
- MRCP PACES Part 2
- FRCS (General Surgery) Exit Exam
- Cadaveric Ultrasound-Guided Musculoskeletal Intervention Course
- Ultrasound-Assisted Botulinum Toxin Injection for Neuromuscular Disorders
- Live Advanced Laparoscopic Colorectal Course



Forthcoming key events:

- International Medical Summer School
- International Academic and Research Conference
- World University Anatomy Challenge

Publications





publications.doctorsacademy.org

World Journal of Medical Education & Research



Peer-reviewed academic journal with ISSN.

No fee to view, read and download articles No subscription charges No submission fees No manuscript processing fee No publishing fee No cost to read, write or publish!

wjmer.co.uk

Online Revision Resources

DoctorExams consists of 1000s of questions with detailed explanations in MCQ, EMQ, SBA and SAQ formats. Questions are written by the Doctors Academy group of experienced clinicians and clinical academics, with mock exams and feedback on performance included to aid a candidate's focused revision of topics. Based on past exams, these questions are carefully crafted to suit the requirements of undergraduate students & postgraduate trainees undertaking relevant speciality exams.

Resources for:

- General Surgery Exams
- Dental Students

- Medical Students

- Plastic Surgery Exams

- DOHNS Exams

- International Entrance Exams
- MRCS Exams

www.doctorexams.co.uk