

Cardiff MRCS OSCE Course: Five-Day Preparatory Course for MRCS OSCE

Feedback - September 2022

Cardiff MRCS OSCE Course: Five-Day Preparatory Course for MRCS OSCE

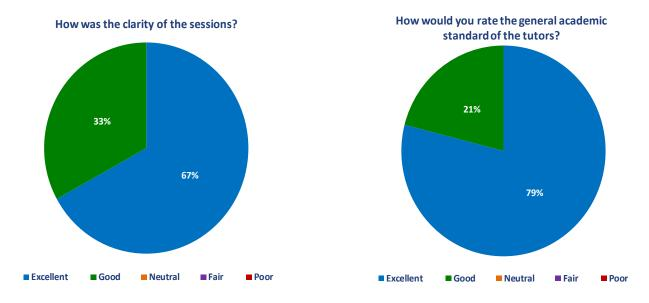
This five-day preparatory course provided the attendee with a thorough understanding of the topics on which to focus and the areas to prepare for the MRCS OSCE. The course was delivered through a robust method of small group teaching, individual OSCEs and interactive discussions, all of which aimed to guide the attendee to prepare for each component of the exam (all stations were covered during the five days). This course was suitable for those who had recently started their revision but were not fully prepared for the exam. It was structured for those sitting the exam four to six weeks later or those who wished to gain an understanding of the revision topics and techniques for the MRCS OSCE that they intend to sit in 3 to 4 months' time.

Day 1 and Day 2 focussed on the knowledge component of the exam, with emphasis placed on anatomy and pathology but also consideration of related microbiology and applied surgical sciences (physiology). Day 3 was divided into a morning session that covered clinical and procedural skills and an afternoon session that covered additional applied surgical sciences and critical care stations. Day 4 consisted of small group teaching using anatomical prosections, relevant pathological specimens, and osteology. A mock OSCE took place during the afternoon. Day 5 consisted of clinical examination stations in the morning and communication skills stations in the afternoon.

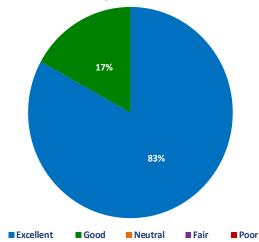
The programme and the teaching sessions reflected any changes introduced to the exam due to the COVID-19 pandemic.

	$\langle \rangle$					
Course Information						
Venue:	College of Physicians and Surgeons of Cardiff, Cardiff Bay, Cardiff; School of Biosciences, Cardiff University					
Dates:	21 st - 25 th September 2022					
Attendance:	36 Delegates					
Aimed at:	Candidates Preparing for the MRCS OSCE Examination					
Course Fee:	£875.00					

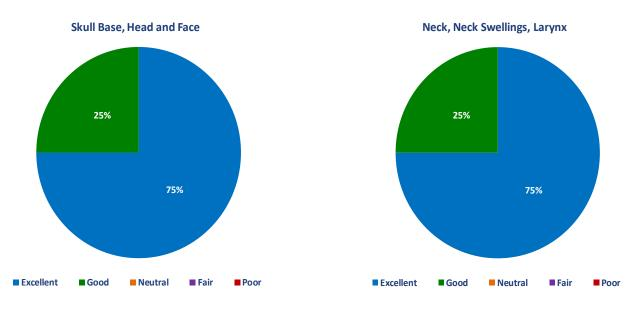




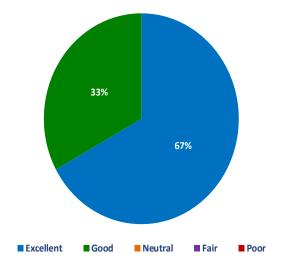
How do you rate the relevance of the course to your studies?

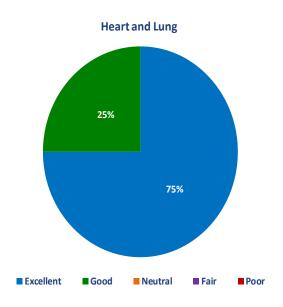




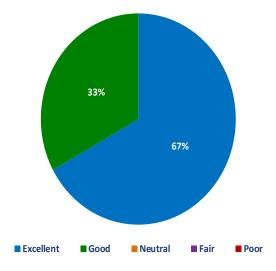




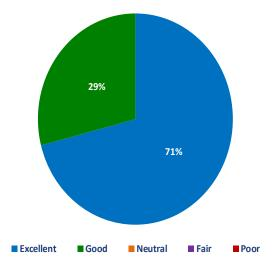


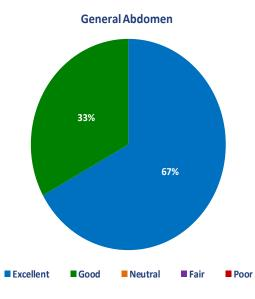


Brachial Plexus and Upper Limb

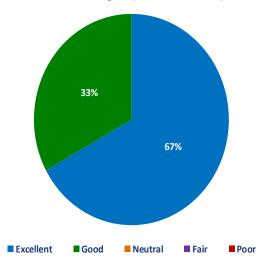


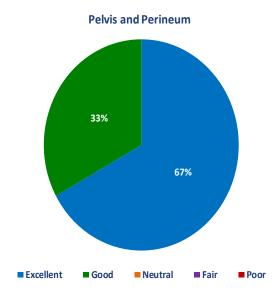
Upper Limb Nerve Injuries



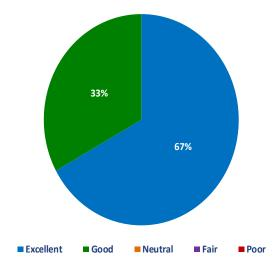


Abdominal Organs (Solid and Hollow)

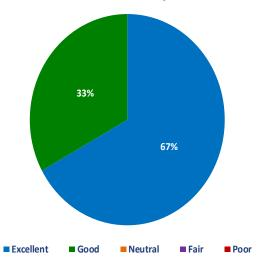




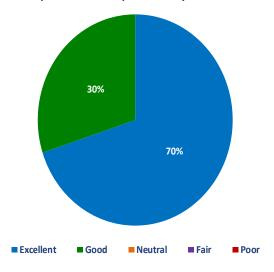


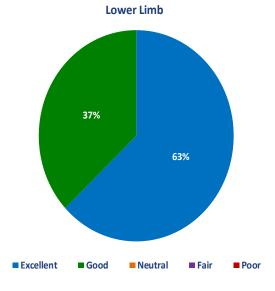




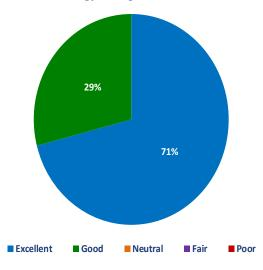


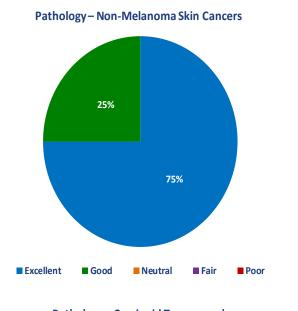
Spinal Cord and Spinal Cord Syndromes

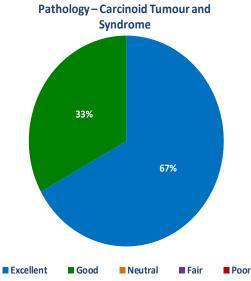


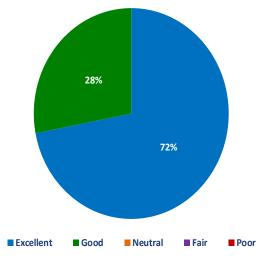


Pathology – Malignant Melanoma

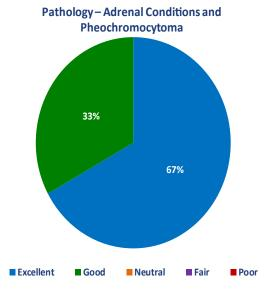




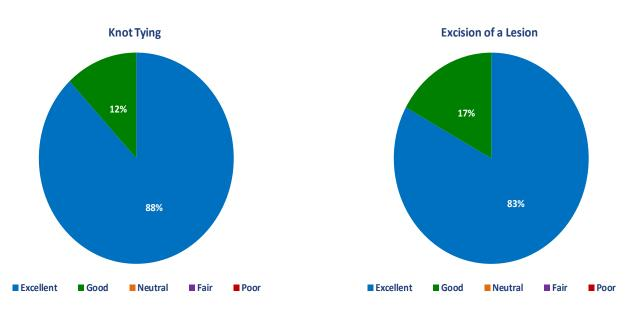


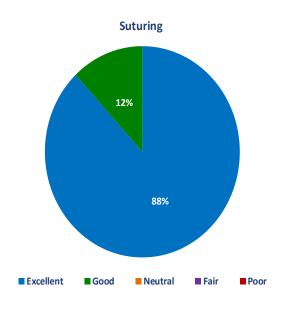


Pathology – Thyroid Pathologies and Cancers

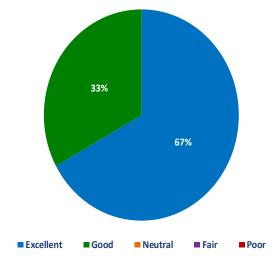


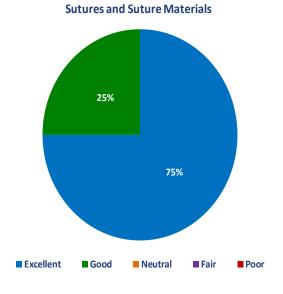




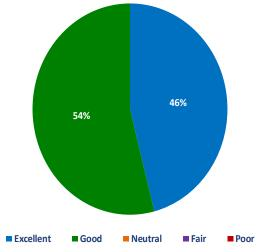


Chest Drain Insertion



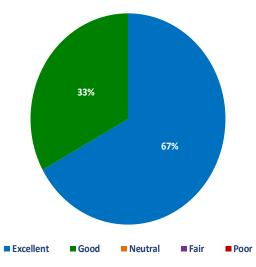


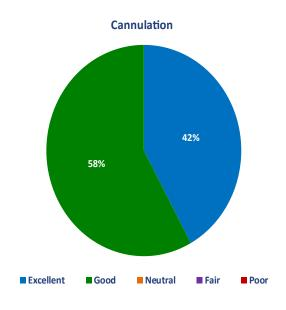
FNAC



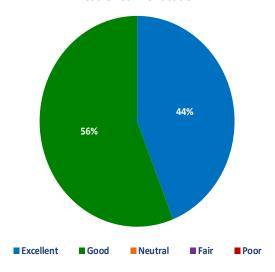
Wound Debridement

Drainage of an Abscess





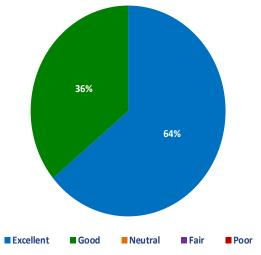
Theatre List Prioritisation



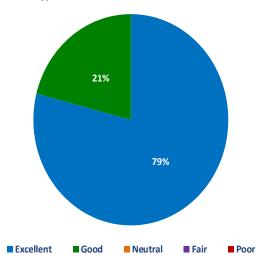
Sepsis Physiology



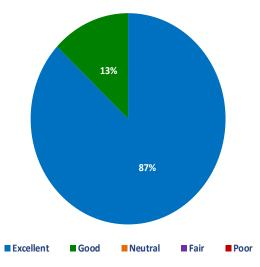
Nutrition and Cardiology



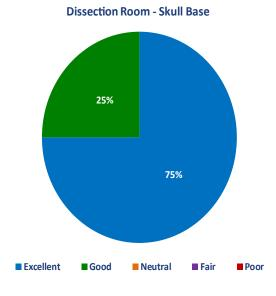
Hypothermia and Calcium Metabolism



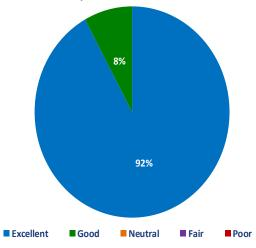
Respiratory Physiology



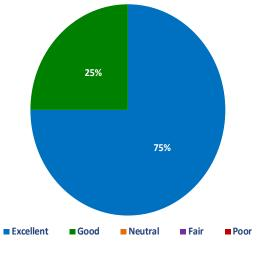


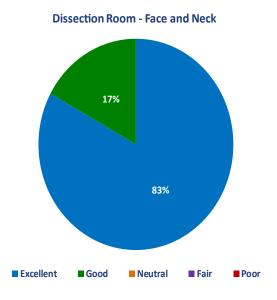




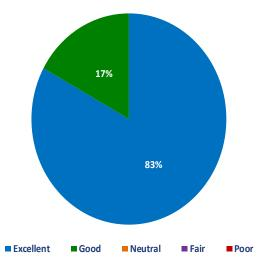




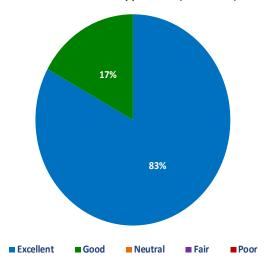




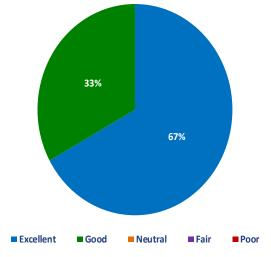
Dissection Room - Abdomen and Pelvis

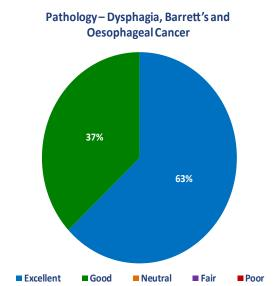


Dissection Room - Upper Limb (soft tissue)

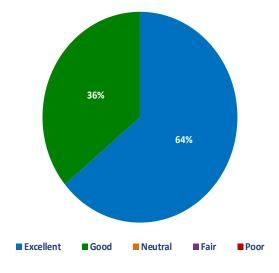


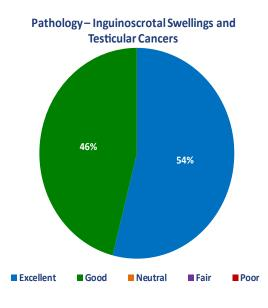




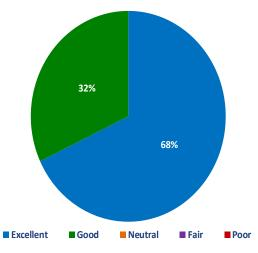


Pathology-Inflammatory Bowel Diseases

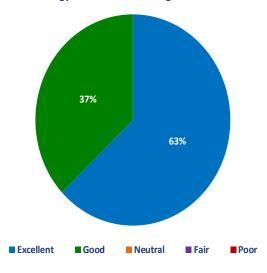


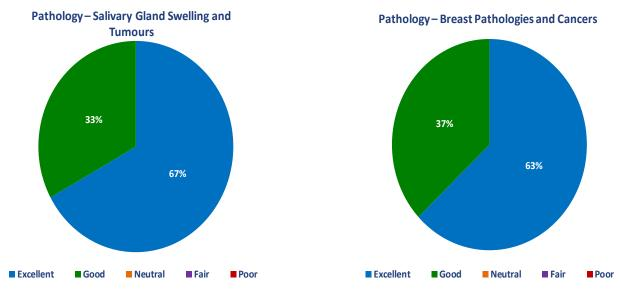


Pathology – Polyps, Colorectal Cancers and Colectomies

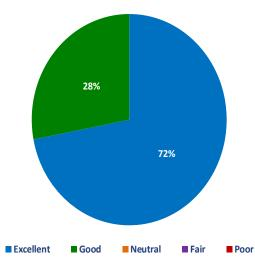


Pathology - Prostate Pathologies and Cancer

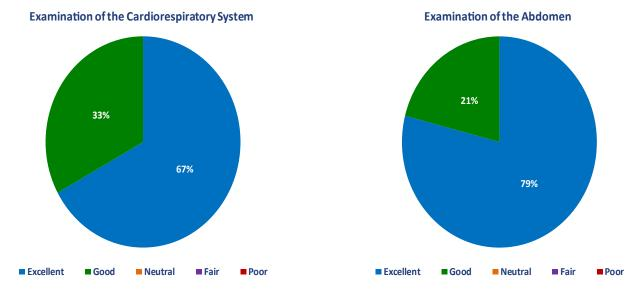


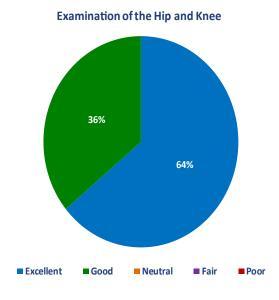


Pathology – Lung Cancer



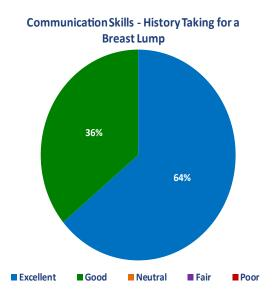
Sunday 25th September 2022

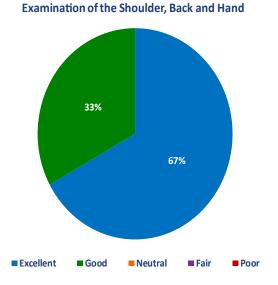




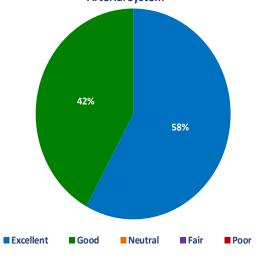


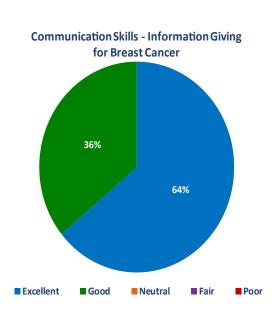


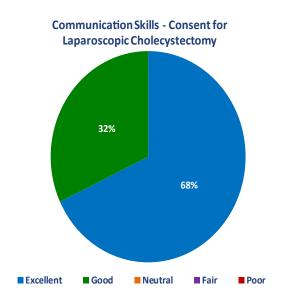




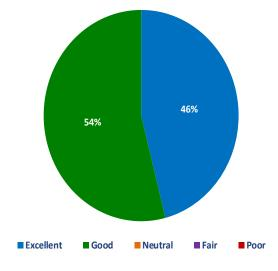
Examination of the Varicose Veins and Arterial System

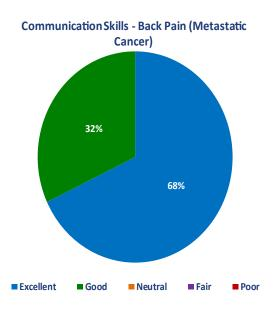




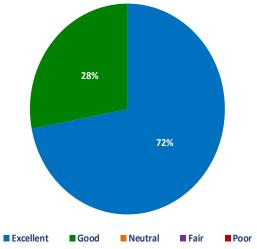


Communication Skills - Self Discharge

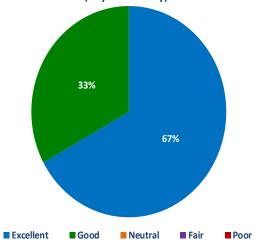


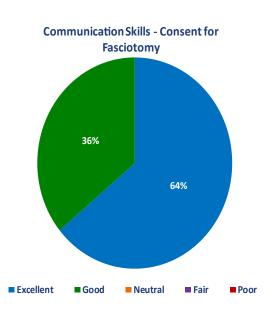


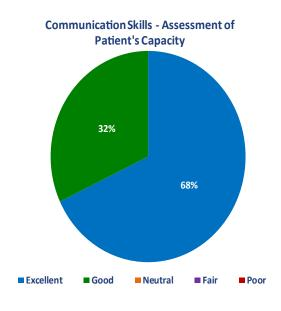
Communication Skills - Colorectal Cancer (History, Investigations and Breaking Bad News)



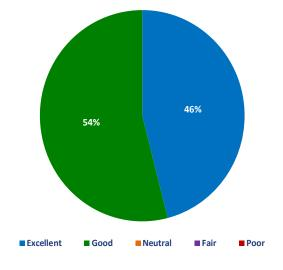
Communication Skills - Cancelled Operation (Thyroidectomy)

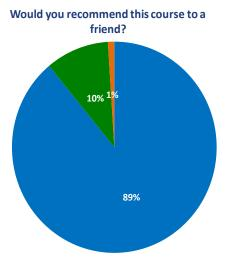






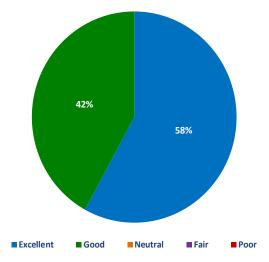
How were the refreshments and lunch?



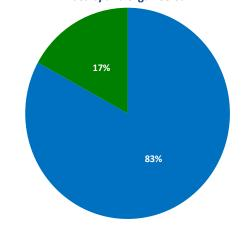


Most certainly Certainly Probably Unlikely Not at all

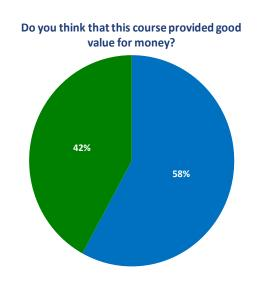
How were the facilities and venue?



How was the general friendliness of the faculty and organisers?



■ Very friendly ■ Friendly ■ Neutral ■ Not very friendly ■ Can't comment



Most certainly Certainly Probably Unlikely Not at all

Individual Comments

Excellent.

CH Countess of Chester, Cheshire, UK

All the material was well organised and structured to meet the demands for the exam and the faulty was so committed. keep up the excellent work.

JJ PNVM Hospital

OR

Excellent.

CO Royal Lancaster Infirmary, London, UK

Fantastic.

HL Scarborough General Hospital, Scarborough, Canada

Very good. Prof was incredible!

Overall it was a fantastic crash course including the pre and post course material.

		SD
		GDDI

Course covers all essentials aspects of the exam- heavy on knowledge and anatomy sections which is brilliant and what is needed to score easy points. Comms and critical care and procedures are covered but will need additional self study. Overall I highly recommend this course to anyone sitting the MRCS part B.

KK James Paget University Hospital, Norfolk

Chelsea and Westminster Hospital, London, UK

Very good.

NK Broomfield Hospital, Essex, UK

Very good.

SA

Individual Comments

Extremely useful course.

MH Queen Elizabeth Hospital, Birmingham, UK

Can't thank Prof Enoch enough, one of the best teachers I've ever had. I also wanted to thank Florentina, the 2 orthopaedic surgeons (one did back anatomy, other did lower limb in dissection room) for fantastic teaching and good advice. Thank you also to Rebecca for fantastic teaching and making things run smoothly. Wonderful course overall.

HA Beaumont Hospital, Dubin, Ireland

Amazingly put together course, full of appropriate material, particularly grateful for the dissection sessions and practicals.

FJ University College London Hospital, London

Brilliant course. Making complex knowledge simple.

CC Royal Cornwall Hospital, Cornwall, UK

Very well organised and well scheduled. No delays.

NC Queens Medical Centre, Nottingham, UK



Doctors Academy is a UK-based International Non-Profit Organisation comprising of doctors, dentists and scientists that undertakes a diverse range of educational activities globally. The aim of the Academy is to disseminate information and exchange medical knowledge between professionals from diverse backgrounds working in a variety of healthcare settings. This is achieved by the provision of a number of attendance courses, publishing house, online resources and international events / competitions.

Courses (a selection):

Undergraduate:

- Final Year Medicine and Surgical Revision Courses
- Training the Clinical Anatomy Trainer
- Clinical Anatomy as Applied to Trauma and Emergency Medicine
- Surgical Anatomy of Important Operative Procedures
- Future Surgeons: Key Skills (RCSEd delivered)
- Structured Introduction to Surgical Skills

Postgraduate:

- MRCS Part A
- MRCEM Part A
- MRCS Part B OSCE
- DOHNS: Intensive Revision & OSCE
- Intercollegiate Basic Surgical Skills (RCSEd delivered)
- MRCP PACES Part 2
- FRCS (General Surgery) Exit Exam
- Cadaveric Ultrasound-Guided Musculoskeletal Intervention Course
- Ultrasound-Assisted Botulinum Toxin Injection for Neuromuscular Disorders
- Live Advanced Laparoscopic Colorectal Course



Forthcoming key events:

- International Medical Summer School
- International Academic and Research Conference
- World University Anatomy Challenge

Publications





publications.doctorsacademy.org

World Journal of Medical Education & Research



Peer-reviewed academic journal with ISSN.

No fee to view, read and download articles No subscription charges No submission fees No manuscript processing fee No publishing fee No cost to read, write or publish!

wjmer.co.uk

Online Revision Resources

DoctorExams consists of 1000s of questions with detailed explanations in MCQ, EMQ, SBA and SAQ formats. Questions are written by the Doctors Academy group of experienced clinicians and clinical academics, with mock exams and feedback on performance included to aid a candidate's focused revision of topics. Based on past exams, these questions are carefully crafted to suit the requirements of undergraduate students & postgraduate trainees undertaking relevant speciality exams.

Resources for:

- General Surgery Exams
- Dental Students

- Medical Students

- Plastic Surgery Exams

- DOHNS Exams

- International Entrance Exams
- MRCS Exams

www.doctorexams.co.uk