



Cardiff MRCS OSCE Course: Five-Day Preparatory Course for MRCS OSCE

Feedback - September 2024

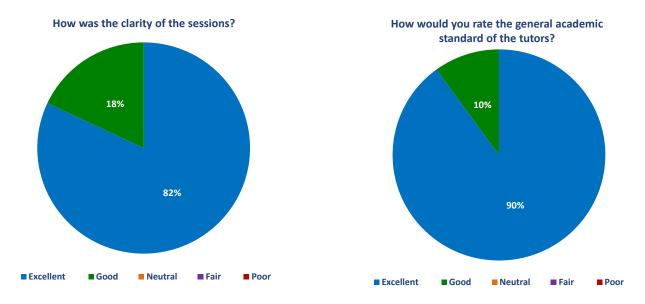
Cardiff MRCS OSCE Course: Five-Day Preparatory Course for MRCS OSCE

This five-day preparatory course provided the attendee with a thorough understanding of the topics on which to focus and the areas to prepare for the MRCS OSCE. The course was delivered through a robust method of small group teaching, individual OSCEs and interactive discussions, all of which aimed to guide the attendee to prepare for each component of the exam (all stations were covered during the five days).

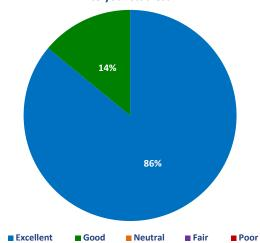
Day 1 and Day 2 focussed on the knowledge component of the exam, with emphasis placed on anatomy and pathology but also consideration of related microbiology and applied surgical sciences (physiology). Day 3 was divided into a morning session that covered clinical and procedural skills and an afternoon session that covered additional applied surgical sciences and critical care stations. Day 4 consisted of small group teaching using anatomical prosections, relevant pathological specimens, and osteology. A mock OSCE took place during the afternoon. Day 5 consisted of clinical examination stations in the morning and communication skills stations in the afternoon.

Course Information	
Venue:	College of Physicians and Surgeons of Cardiff, Cardiff Bay, Cardiff; School of Biosciences, Cardiff University
Dates:	25 th - 29 th September 2024
Attendance:	39 Delegates
Aimed at:	Candidates Preparing for the MRCS OSCE Examination
Course Fee:	£875.00

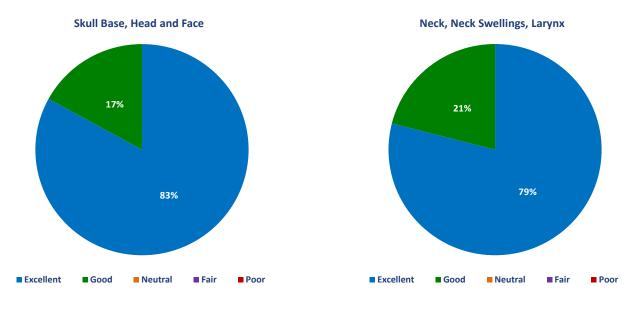


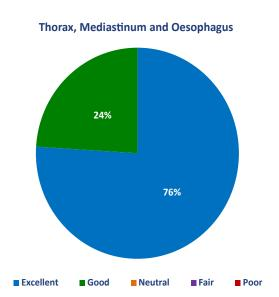


How do you rate the relevance of the course to your studies?

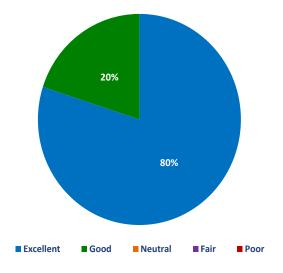


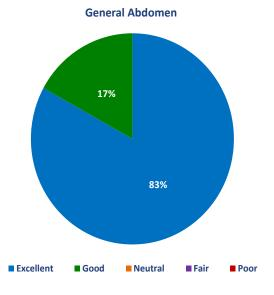


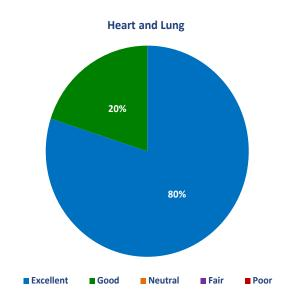




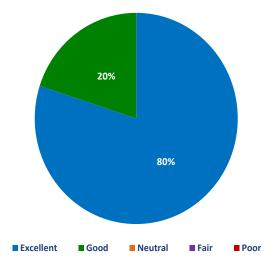




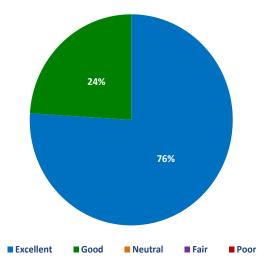


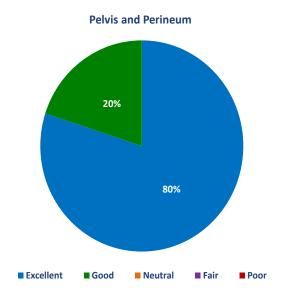


Upper Limb Nerve Injuries

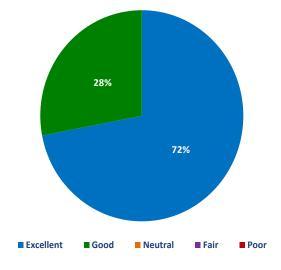


Abdominal Organs (Solid and Hollow)

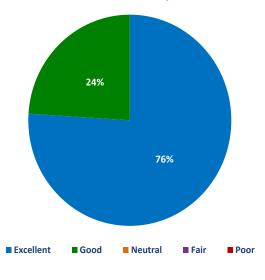




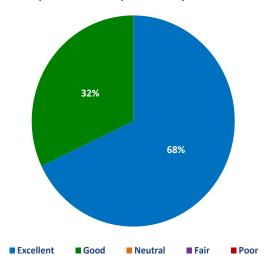


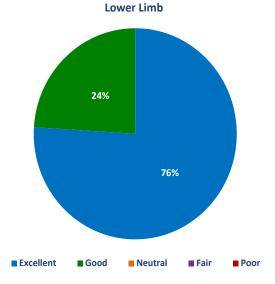




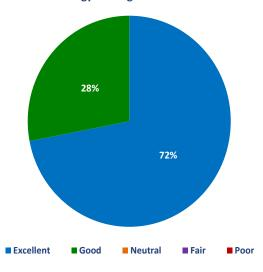


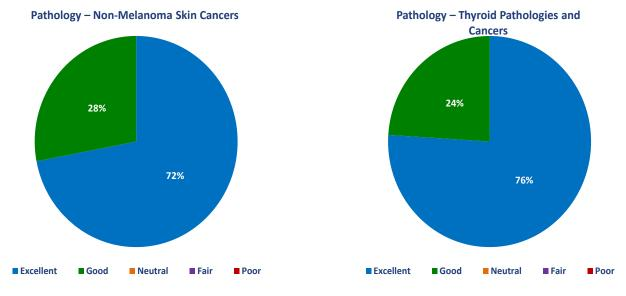
Spinal Cord and Spinal Cord Syndromes





Pathology – Malignant Melanoma





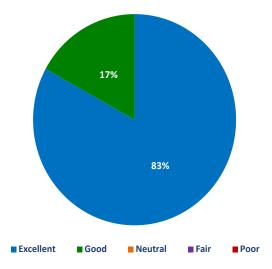




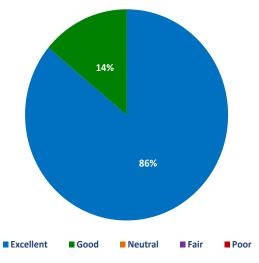


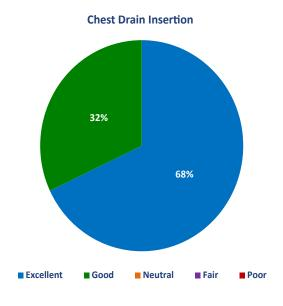


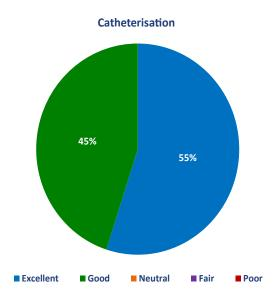
Excision of a Lesion



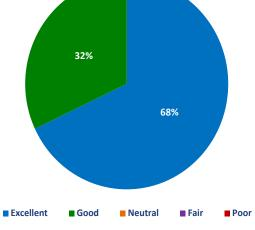


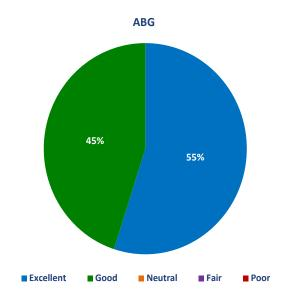




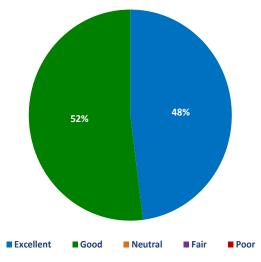




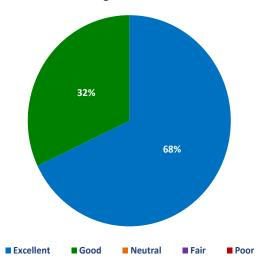


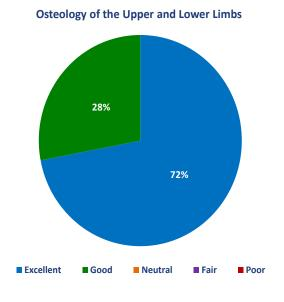






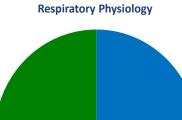
Drainage of an Abscess

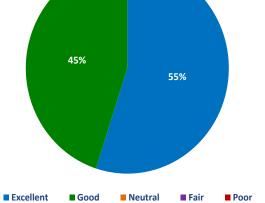


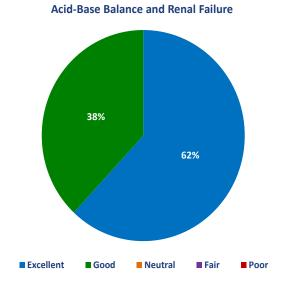


Cardiac-Related Physiology and ECGs

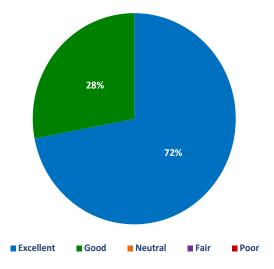




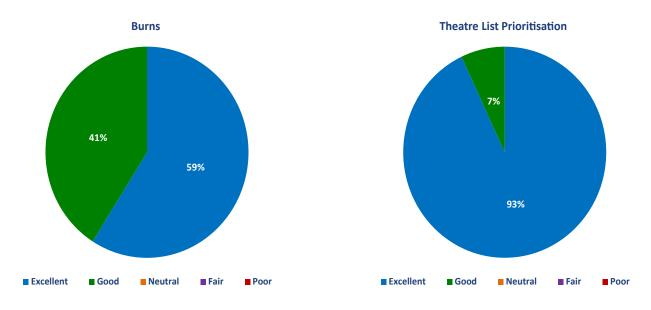




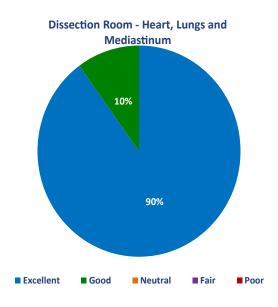
Gastrointestinal Physiology



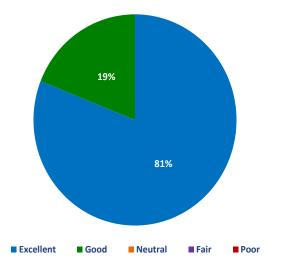


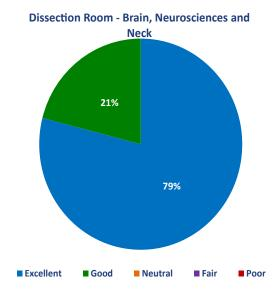


Saturday 28th September 2024





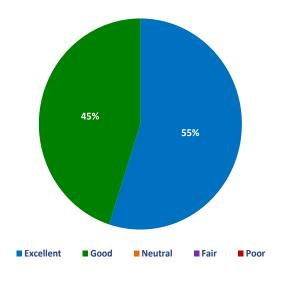




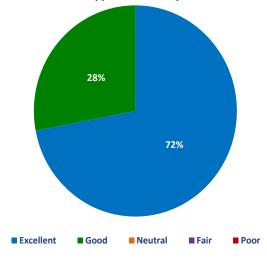
Dissection Room - Upper Limb (Soft Tissue)

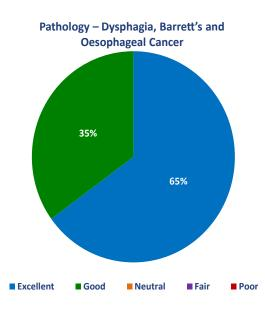


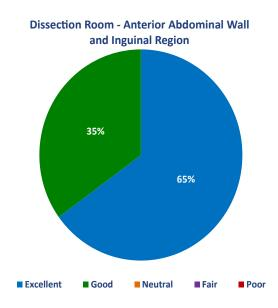




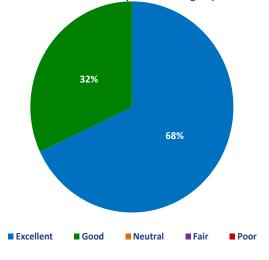
Dissection Room - Oesophagus, Colon and Upper GI Anatomy



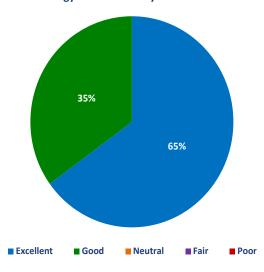


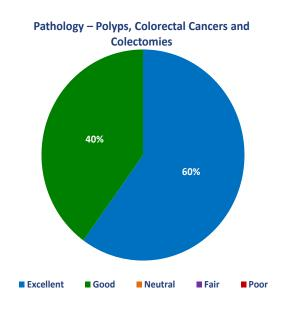


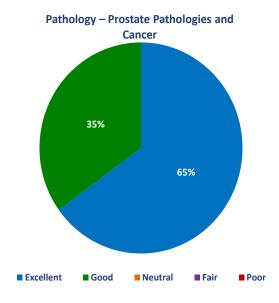
Dissection Room - Solid Organs of the Abdomen (Liver, Gallbladder, Pancreas, Spleen, Kidneys, and Internal Reproductive Organs)



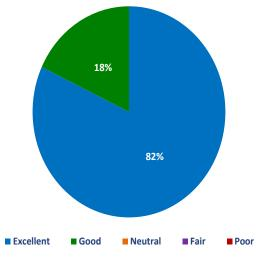
Pathology – Inflammatory Bowel Diseases

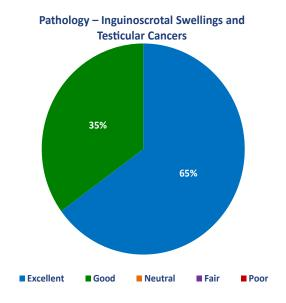




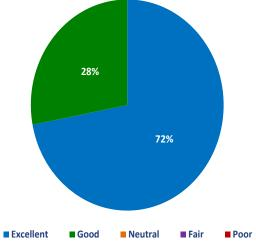


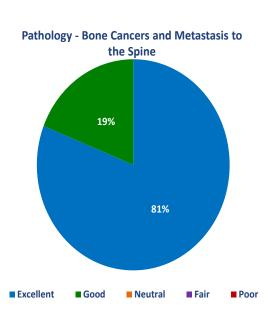




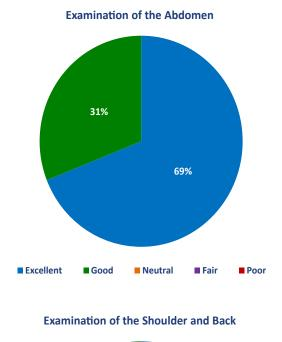


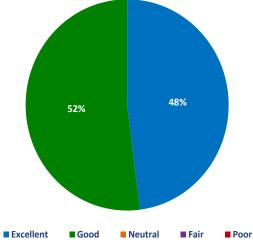
Pathology – Salivary Gland Swelling and Tumours



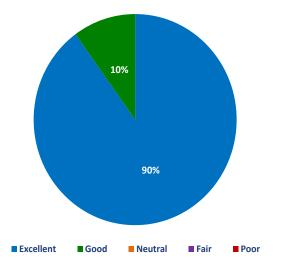


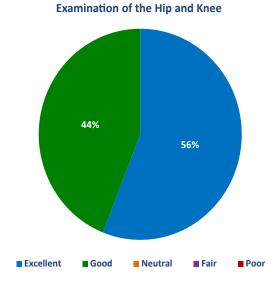






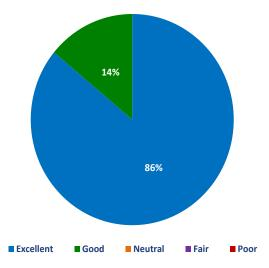
Examination of the Varicose Veins



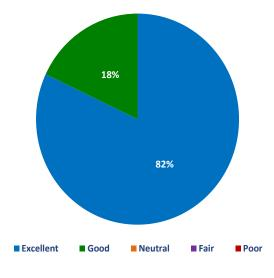


Excellent Good Neutral Fair Poor

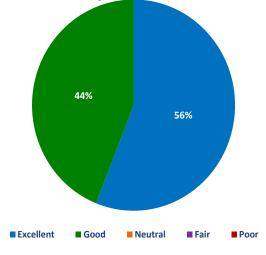
Examination of the Arterial System



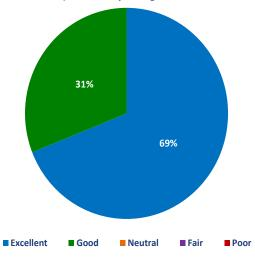


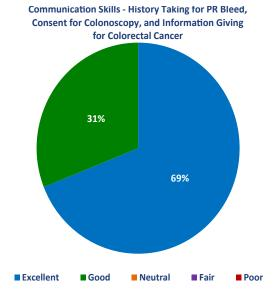




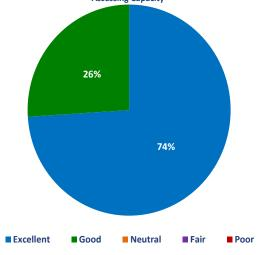


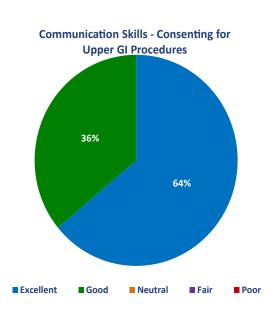


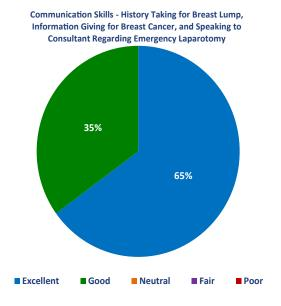




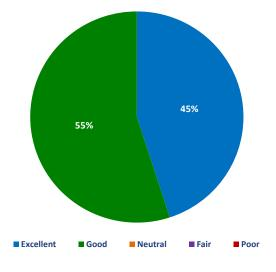
Communication Skills - Speaking to Consultant Regarding Lower Limb Fracture, Consent for Knee Arthroscopy, and Assessing Capacity



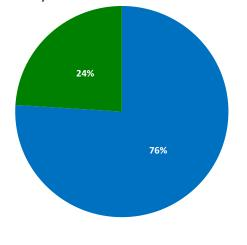




How were the refreshments and lunch?



Would you recommend this course to a friend?

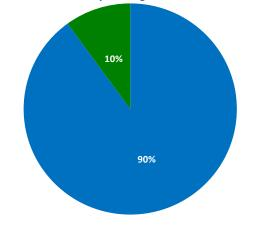


■ Most certainly ■ Certainly ■ Probably ■ Unlikely ■ Not at all

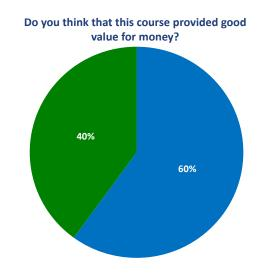
Excellent Good Neutral Fair Poor

How were the facilities and venue?

How was the general friendliness of the faculty and organisers?



■ Very friendly ■ Friendly ■ Neutral ■ Not very friendly ■ Can't comment



■ Most certainly ■ Certainly ■ Probably ■ Unlikely ■ Not at all

Individual Comments

Excellent overall. Great value for money. Intense and relevant to the exam.

GD Beaumont Hospital, Dublin, Ireland, UK

Great course, thank you.

MG Stepping Hill Hospital, Stockport, UK

Very impressive.

NN Coventry and Warwickshire Hospitals, UK

Really good course, comprehensive cover of material.

HE Royal Blackburn Hospital, Blackburn, UK

The MRCS preparatory course was well-organized and highly beneficial. The instructors were knowledgeable, and the presentations were engaging and relevant to the MRCS exam, boosting my confidence and readiness.

MR

North Manchester General Hospital, Manchester, UK

The course was very well organised and ran smoothly. Despite being long days, Prof Enoch's lectures were very well delivered and on the whole informative and engaging. No mean feat after several hours! In general the faculty were lovely and very approachable. The sessions on physiology with the consultant anaesthetists, the breast station (with a consultant breast surgeon), the sessions with the neurosurgery registrar (Ron), and the anatomy session in the dissection room with the orthopaedic registrar (Fran), were particularly well delivered and really useful. The whole day in the dissection room at the University was fantastic. I feel that the course was very aligned to my studies, though as I have not yet taken the exam I cannot confirm the relevance yet!

JC

A fantastic revision course, which lived up to my expectation. Very friendly and enthusiastic tutors and staffs.

TL Derriford Hospital, Plymouth, UK

Thankyou for such a well organised course. Anatomy makes so much more sense now than it did before. Very thankful to Prof, Dr.Williams and the rest of faculty.

US

Warrington & Halton Hospitals, UK

Individual Comments

This course was excellent and I feel much more prepared for my exam. I was especially impressed with the quality of teaching and the enthusiasm of the tutors for their subjects.

AP

Cheltenham General Hospital, Cheltenham, UK

Very good course, able to focus revision, teach new things and give a platform to practice exam technique.

RC

Addenbrooke's Hospital, Cambridge, UK

Excellent course, really improved my learning and confidence. Really well run, and definitely worth the money.

RC Russells Hall Hospital, Dudley, UK

Great course with amazing and helpful faculty.

OO Raigmore Hospital, Inverness, UK

Was very good, great food, great facilitators.

AM Coventry and Warwickshire Partnership NHS Trust, UK

Fantastic course would highly recommend.

HC Poole Hospital NHS Trust, UK



Doctors Academy is a UK-based International Non-Profit Organisation comprising of doctors, dentists and scientists that undertakes a diverse range of educational activities globally. The aim of the Academy is to disseminate information and exchange medical knowledge between professionals from diverse backgrounds working in a variety of healthcare settings. This is achieved by the provision of a number of attendance courses, publishing house, online resources and international events / competitions.

Courses (a selection):

Undergraduate:

- Final Year Medicine and Surgical Revision Courses
- Training the Clinical Anatomy Trainer
- Clinical Anatomy as Applied to Trauma and Emergency Medicine
- Surgical Anatomy of Important Operative Procedures
- Future Surgeons: Key Skills (RCSEd delivered)
- Structured Introduction to Surgical Skills

Postgraduate:

- MRCS Part A
- MRCEM Part A
- MRCS Part B OSCE
- DOHNS: Intensive Revision & OSCE
- Intercollegiate Basic Surgical Skills (RCSEd delivered)
- MRCP PACES Part 2
- FRCS (General Surgery) Exit Exam
- Cadaveric Ultrasound-Guided Musculoskeletal Intervention Course
- Ultrasound-Assisted Botulinum Toxin Injection for Neuromuscular Disorders
- Live Advanced Laparoscopic Colorectal Course



Forthcoming key events:

- International Medical Summer School
- International Academic and Research Conference
- World University Anatomy Challenge

Publications





publications.doctorsacademy.org

World Journal of Medical Education & Research



Peer-reviewed academic journal with ISSN.

No fee to view, read and download articles No subscription charges No submission fees No manuscript processing fee No publishing fee No cost to read, write or publish!

wjmer.co.uk

Online Revision Resources

DoctorExams consists of 1000s of questions with detailed explanations in MCQ, EMQ, SBA and SAQ formats. Questions are written by the Doctors Academy group of experienced clinicians and clinical academics, with mock exams and feedback on performance included to aid a candidate's focused revision of topics. Based on past exams, these questions are carefully crafted to suit the requirements of undergraduate students & postgraduate trainees undertaking relevant speciality exams.

Resources for:

- General Surgery Exams
- Dental Students

- Medical Students

- Plastic Surgery Exams

- DOHNS Exams

- International Entrance Exams
- MRCS Exams

www.doctorexams.co.uk