

Essential Surgical Skills

and Principles for Aspiring Surgeons [ESSPAS])

This one-day course aimed to provide the attendee with an overview of the essential principles, core concepts and fundamental skills relevant for foundation years and early surgical training. The course predominantly comprised of hands-on training in surgical skills using animal tissue interspersed with structured and focused teaching on the principles of management of trauma and operative surgery. With a high tutor-to-delegate ratio, this course was designed to equip the attendee with the essential surgical skills that are expected of a clinical year medical student or junior doctor in the operating theatre. There were also discussions on the management of patients with trauma and those presenting with surgical emergencies.

Course Information

College of Physicians and Venue:

Surgeons of Cardiff, Frazer Building, 126 Bute Street, Cardiff Bay, Cardiff, CF10 5LE

Date: 22nd May 2021

23rd May 2021

Attendance: 42 Delegates

Aimed at: **Medical Students**;

> Foundation Year Doctors; **Core Surgical Trainees;**

Junior Surgeons;

Advanced Nurse Practitioners; **Surgical Nurse Practitioners**;

Theatre Assistants.

Course Fee: £88.00



Programme

0830 - 0840	Welcome and Introduction to Learning Objectives
0840 - 0920	Knot Tying - Reef Knots (Demonstration and Practice)
0915 - 0945	Knot Tying - Surgeon's Knot and Tying at Depth (Demonstration)
0945 - 1015	Handling Surgical Instruments, Art of Assisting and Disposing Sharps Safely (Demonstration)
1015 - 1045	Basics of Sutures and Needles (Interactive Discussion)

1045 - 1100	Break for Refreshments
1100 - 1115	Pre-Scrubbing and Entering the Operating Theatre (Interactive Discussion)
1115 - 1145	Gowning and Gloving (Demonstration and Practice)
1145 - 1240	Infiltration of Local Anaesthetic, Mounting a Scalpel, Excision of a Lesion, Interrupted Sutures, Instrument Tie and Suture Removal (Demonstration and Practice)
1240 - 1310	Advanced Suturing Techniques (I): Vertical Mattress and Horizontal Mattress Sutures (Demonstration and Practice)

1310 - 1345	Lunch
1345 - 1430	Advanced Suturing Techniques (II): Continuous Sutures, Subcuticular Sutures and Aberdeen Knot (Demonstration and Practice)
1430 - 1440	Haemostatic Figure of '8' Stitch (Demonstration and Practice)
1440 - 1455	Excision of a Subcutaneous Cyst (Demonstration and Practice)
1455 - 1505	Principles of Draining an Abscess (Demonstration).

Programme

1505 - 1525	Principles of Debriding a Contaminated Traumatic Wound (Demonstration and Practice)
1525 - 1535	Principles of Surgical Diathermy (Interactive Discussion)
1535 - 1545	Principles of Laparoscopic Surgery (Interactive Discussion)
1545 - 1715	Rotating Workshops: Surgical Diathermy (Demonstration and Practice); Laparoscopic Skills (Demonstration and Practice); Case Discussions in Emergency Surgery and Trauma (Interactive Discussion)
1715 - 1740	Debrief, Summary, Questions and Close
1740	End of Course

Faculty List

Ms Clare Carpenter, BSc, MBBCh, MRCS (Eng), FRCS (T&O)

Consultant Paediatric Orthopaedic Surgeon University Hospital Wales, Cardiff

Ms Danielle Lowry, MBChB, MRCS

Senior Registrar in Vascular Surgery University Hospital of Wales, Cardiff

Mr Sriram Rajagopalan, MBBS, MD, FRCS

Consultant Vascular Surgeon
University Hospital North Midlands NHS Trust

Professor Stuart Enoch, MBBS, MRCS(Ed), MRCS(Eng), PGCert (Med Sci), PhD

Professor, Higher Surgical Education Doctors Academy Group (Intl)

Miss Swati Bhasin, MBBS, MRCS

Registrar in General Surgery Royal Wolverhampton Hospitals NHS Foundation Trust

Miss Yan Li Goh, MBChB, MRCS, PGDip Clin Ed., ChM (Gen Surg)

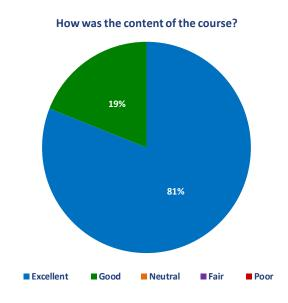
PhD Research Fellow Speciality Registrar in General Surgery West Midlands Deanery

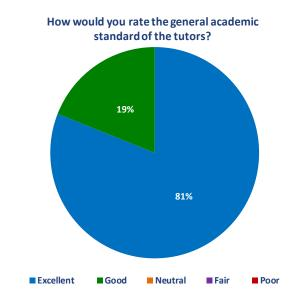
Miss Yan Mei Goh, MBChB, MRCS, PGDip Clin Ed.

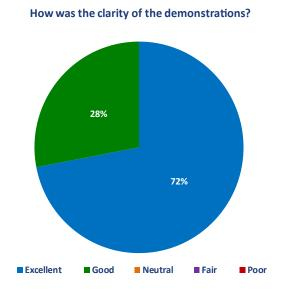
PhD Research Fellow Speciality Registrar in General Surgery Oxford Deanery

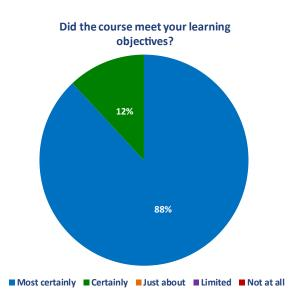
Mr Yogesh Nathdwarawala, MBBS, MS (Orth), MSc (Orth), FRCS (Orth)

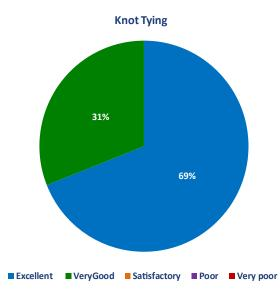
Consultant Orthopaedic Surgeon Nevill Hall Hospital, Abergavenny

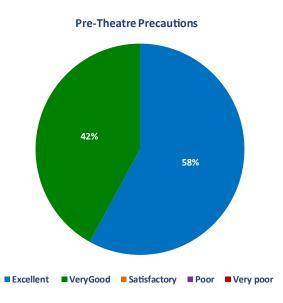


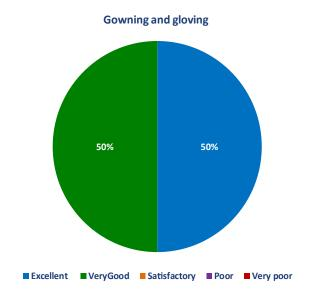


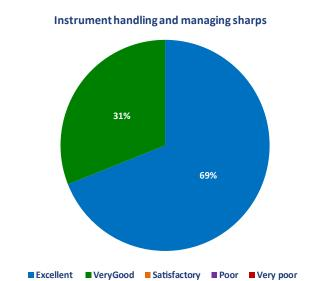


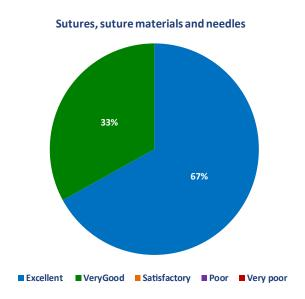


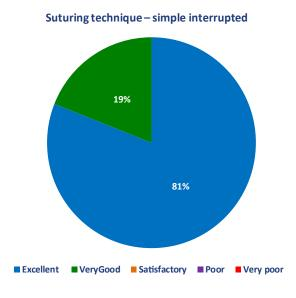


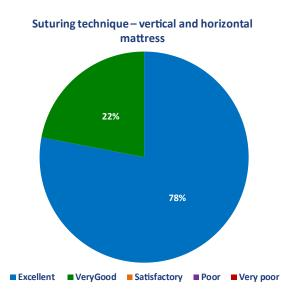


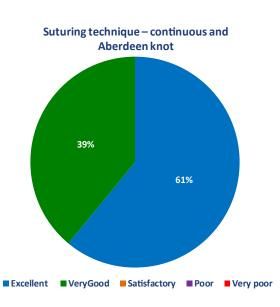


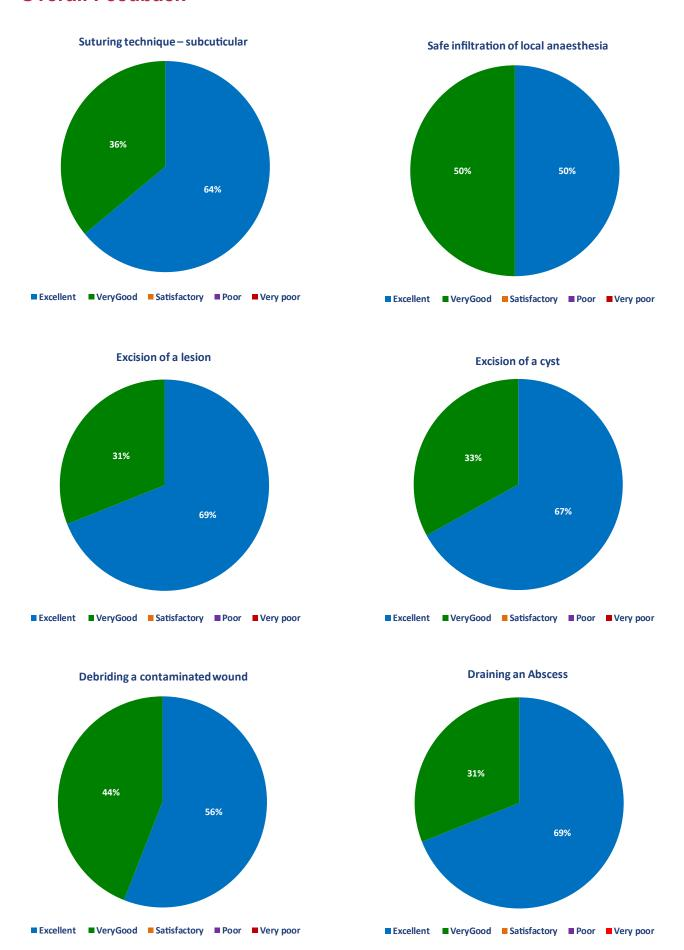


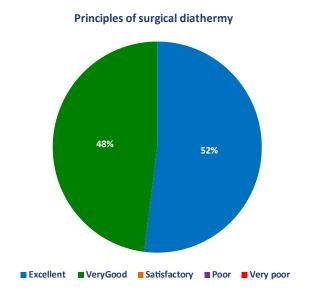


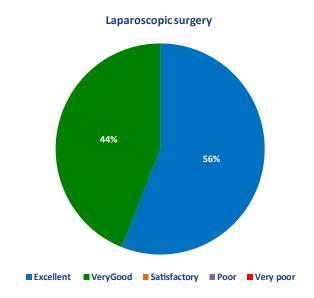


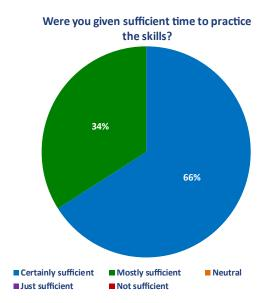


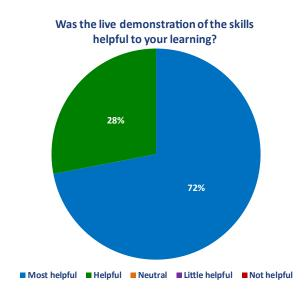


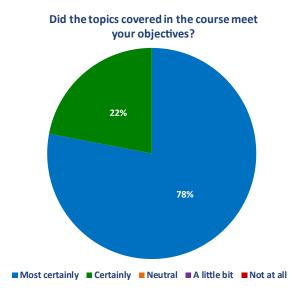


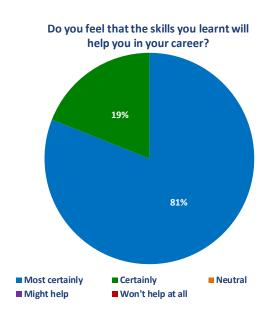


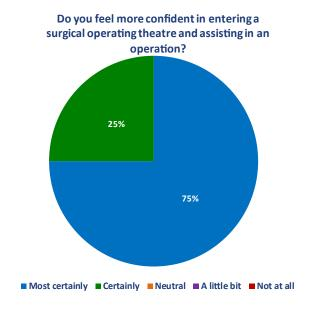


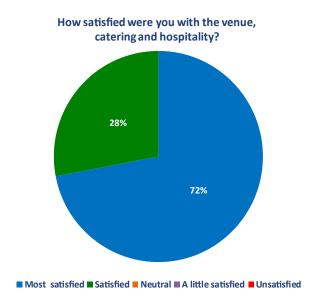


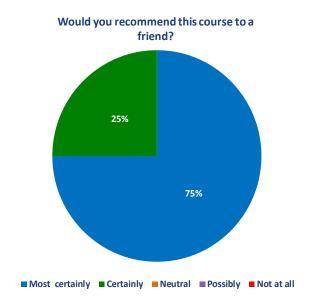














Individual Comments

Great range of topics and tutors were very helpful.

NK

University Hospital Coventry & Warwickshire, Coventry, England

Well delivered, friendly tutors and nice lunch.

TH

Leeds Teaching Hospitals NHS Trust, United Kingdom

This was a fantastic course and I will be recommending it to my friends and anyone else who is surgically inclined. I will definitely attend other doctors academy courses in the future based on this experience.

CH

University of Oxford Medical Sciences Division, Oxford, United Kingdom

Thoroughly enjoyed the course, the time and effort that goes in to it is fantastic, especially the preparation of the specimens. The only stations that could have done with more time was the laparoscopy skills station.

RJ

Grange University Hospital

Really excellent. great delegate-to-tutor ratio, great explanations and delivery. I learnt a lot.

TΗ

University of Oxford Medical Sciences Division, Oxford, United Kingdom

The laparoscopy stations were a particular highlight and easy to pick up and practice. The day was made especially smooth by the high quality of tutors that were all readily available.

S.I

Royal Derby Hospital, Derby, United Kingdom

It was very well organized and well done!

HV

University of Oxford Medical Sciences Division, Oxford, United Kingdom

Excellent course. Excellent tutors and very well run. Food was good and felt I learnt a significant amount of surgical skills. Thanks for a great day.

VG

Sandwell and West Birmingham Hospitals NHS trust, United Kingdom

Well organised, useful topics, very helpful and practical skills were taught well.

JC

Royal United Hospital, Bath, United Kingdom

Very positive, had a very enjoyable time.

DB

University of Oxford Medical Sciences Division, Oxford, United Kingdom

Individual Comments

The course is above expectations. Very useful, practical and organized.

SA

CWM Taf University Health Board, United Kingdom

Outstanding course - fantastic breadth of topics covered in very comprehensive detail by highly competent tutors, and at a great price!

LT

The Heath Hospital in Cardiff (University Hospital of Wales)



Doctors Academy is a UK-based International Non-Profit Organisation comprising of doctors, dentists and scientists that undertakes a diverse range of educational activities globally. The aim of the Academy is to disseminate information and exchange medical knowledge between professionals from diverse backgrounds working in a variety of healthcare settings. This is achieved by the provision of a number of attendance courses, publishing house, online resources and international events / competitions.

Courses (a selection):

Undergraduate:

- Final Year Medicine and Surgical Revision Courses
- Training the Clinical Anatomy Trainer
- Clinical Anatomy as Applied to Trauma and Emergency Medicine
- Surgical Anatomy of Important Operative Procedures
- Future Surgeons: Key Skills (RCSEd delivered)
- Structured Introduction to Surgical Skills

Postgraduate:

- MRCS Part A
- MRCEM Part A
- MRCS Part B OSCE
- DOHNS: Intensive Revision & OSCE
- Intercollegiate Basic Surgical Skills (RCSEd delivered)
- MRCP PACES Part 2
- FRCS (General Surgery) Exit Exam
- Cadaveric Ultrasound-Guided Musculoskeletal Intervention Course
- Ultrasound-Assisted Botulinum Toxin Injection for Neuromuscular Disorders
- Live Advanced Laparoscopic Colorectal Course



Forthcoming key events:

- International Medical Summer School
- International Academic and Research Conference
- World University Anatomy Challenge

Publications



publications.doctorsacademy.org

World Journal of Medical Education & Research

Peer-reviewed academic journal with ISSN.

No fee to view, read and download articles No subscription charges No submission fees No manuscript processing fee No publishing fee No cost to read, write or publish!

wjmer.co.uk

Online Revision Resources

DoctorExams consists of 1000s of questions with detailed explanations in MCQ, EMQ, SBA and SAQ formats. Questions are written by the Doctors Academy group of experienced clinicians and clinical academics, with mock exams and feedback on performance included to aid a candidate's focused revision of topics. Based on past exams, these questions are carefully crafted to suit the requirements of undergraduate students & postgraduate trainees undertaking relevant speciality exams.

Resources for:

- Medical Students

- General Surgery Exams

- Dental Students

- Plastic Surgery Exams

- International Entrance Exams

- DOHNS Exams

- MRCS Exams

www.doctorexams.co.uk

www.doctorsacademy.org