

Training the Clinical Anatomy Trainer - Level 1

The aim of this 'Training the Clinical Anatomy Trainer - Level 1' course, which was taught by surgeons, was to provide delegates with a sound understanding of applied clinical anatomy pertinent to senior medical students and foundation doctors. The course was predominantly delivered through surface anatomy demonstration as applied to trauma, assessment of nerve injuries, surgical incisions, and the anatomy encountered during common operative procedures.

The course used imaginative artwork to identify important surface anatomy landmarks pertinent to surgical procedures and trauma. This was complemented by traditional teaching and interactive focus-group workshops which covered the fundamental principles of local and regional anaesthetics, essential concepts in wound healing, and an overview of sutures and suture materials. In order to successfully complete the course, delegates were required to obtain a mark of 70% in the above areas after being formally assessed in the form of spotters and viva-voce. It is hoped that, on completion of this course, delegates gained sufficient knowledge and understanding to teach their juniors in a formal manner. Furthermore, successful candidates were provided with a teaching certificate to validate this.

Course Information

Course date: 9th December 2018

Venue: Imperial College Charing Cross

Campus, Hammersmith,

London

Attendance: 32 Delegates

Aimed at: Medical Students and

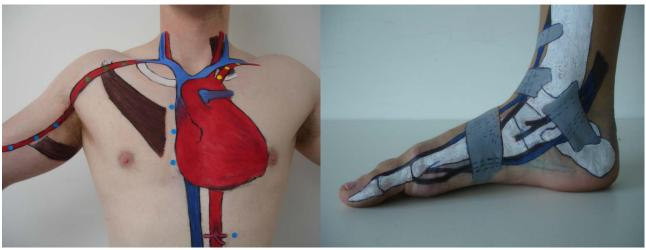
Foundation Year Doctors, especially those interested in a career in Surgery, Radiology, Anaesthesia, Critical Care, and Accident & Emergency

Medicine

Course fee: £40 Student

£60 Doctor





Course Programme

0845 - 0900	Registration
0900 - 0910	Introduction to the course and format
0910 - 0930	Pre-course assessment (Formative)
0930 - 1030	Upper limb [Brachial plexus, arm, shoulder, scapula, rotator cuff cubital fossa, forearm]
1030 - 1120	Scalp, head, face and neck
1120 - 1140	Break for Refreshments
1140 - 1150	Lumbar and lumbosacral plexus
1150 - 1240	Lower limb (Femoral triangle, thigh, popliteal fossa; Lower leg, ankle and foot)
1240 - 1330	Anterior abdominal wall, inguinal region; Large bowel, pelvis and perineum
1330 - 1415	Lunch
1415 - 1500	Oesophagus, Stomach, GB, Pancreas, Small Intestine
1500 - 1545	Diaphragm; Transpyloric plane; Thoracic wall, mediastinum, heart and lungs
1545 - 1630	Review of all systems and Consolidation
1630 - 1645	Break for Refreshments
1645 - 1815	Written Assessment and Viva
1815 - 1830	Summary, Feedback and End of Course

Organising Committee

Miss Annabelle Waller

Third Year Medical Student King's College London

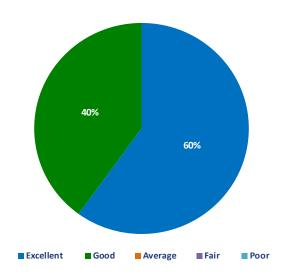
Miss Nicole Ellen James

Fourth Year Medical Student Imperial College London

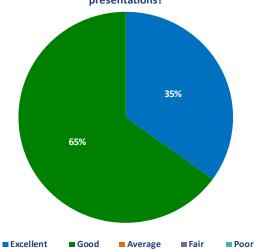
Mr Vishnu K Sajeenth

Fourth Year Medical Student Imperial College London

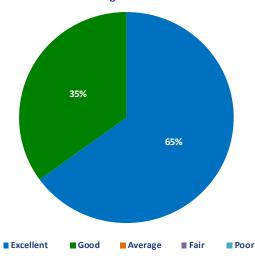




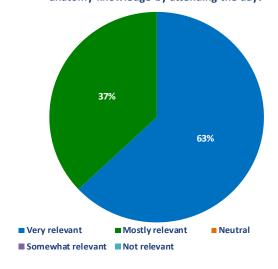
How was the clarity of demonstrations and presentations?



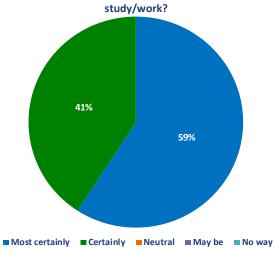
How would you rate the academic standard and knowledge of the lecturers?



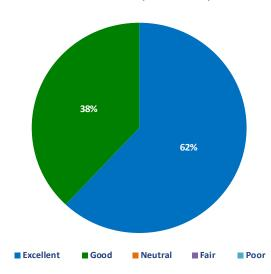
Do you feel that you enhanced your anatomy knowledge by attending the day?

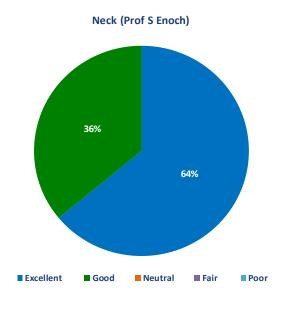


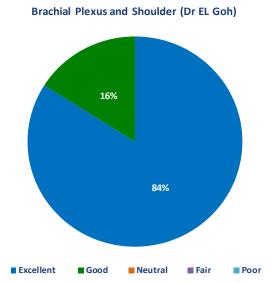
Did the course provide you with an overview of anatomy pertinent to your

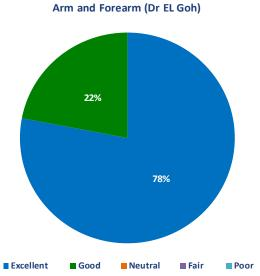


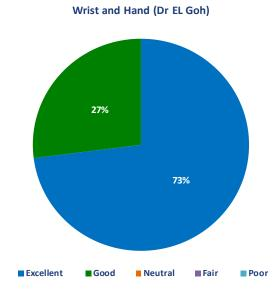
Head and Face (Prof S Enoch)

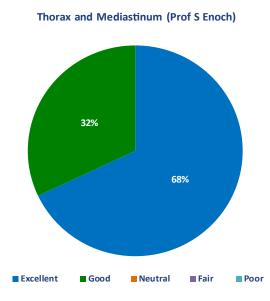


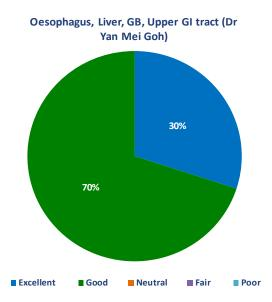


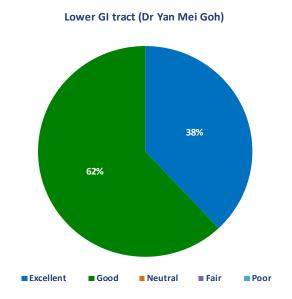


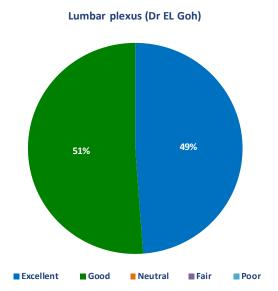


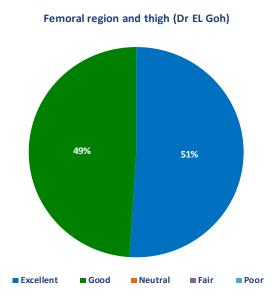


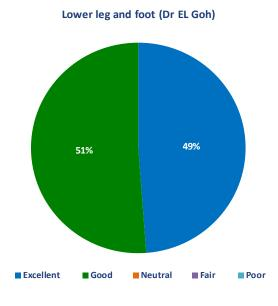


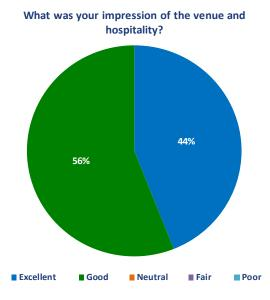


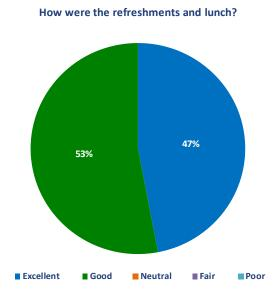


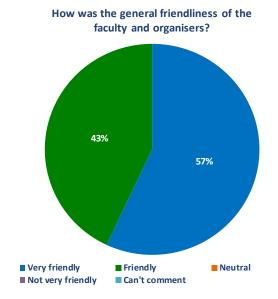


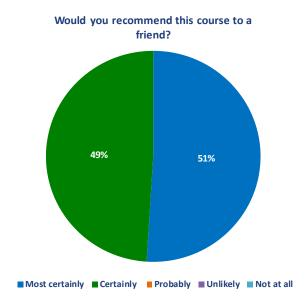


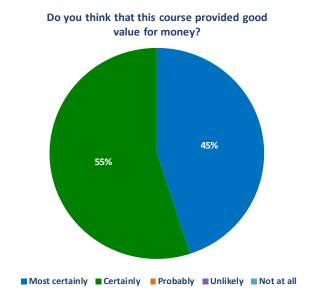












Individual Comments

Well organized. Will highly recommend.

MN

Royal Victoria Hospital

Brilliant. Flowed well and everyone was knowledgeable and friendly and willing to help.

NA

University of Liverpool Faculty of Health and Life Sciences, Liverpool, United Kingdom

Really good and would love to attend more events in the future.

BY

Barts and the London School of Medicine and Dentistry, London, United Kingdom

Excellent!

MC

Barts and the London School of Medicine and Dentistry, London, United Kingdom

Excellent faculty delivering focused level-specific content in a easily digestible and well organised manner.

MT

St. George's University of London, London, United Kingdom

Excellent course. It is amazing for revision of the anatomy. Will plan to attend once per year.

MN

Royal Bromton Hospital

Excellent course.

ΑV

Barts and the London School of Medicine and Dentistry, London, United Kingdom

Excellent Course. I would definitely recommend it.

AL

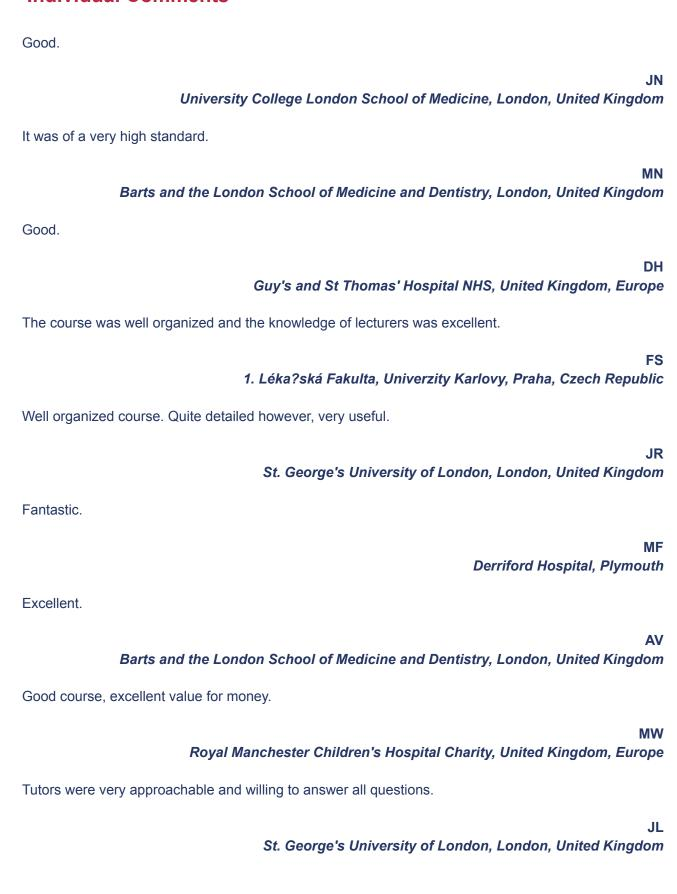
Morriston Hospital, Swansea

Useful course to refresh clinical anatomy.

SR

Bedford Hospital NHS Trust, United Kingdom, Europe

Individual Comments





Doctors Academy is a UK-based International Non-Profit Organisation comprising of doctors, dentists and scientists that undertakes a diverse range of educational activities globally. The aim of the Academy is to disseminate information and exchange medical knowledge between professionals from diverse backgrounds working in a variety of healthcare settings. This is achieved by the provision of a number of attendance courses, publishing house, online resources and international events/ competitions.

Courses (a selection):

Undergraduate:

- Final Year Medicine and Surgical Revision Courses
- Training the Clinical Anatomy Trainer
- Clinical Anatomy as Applied to Trauma and Emergency Medicine
- Surgical Anatomy of Important Operative Procedures
- Future Surgeons: Key Skills (RCSEd delivered)
- Structured Introduction to Surgical Skills

Postgraduate:

- MRCS Part A
- MRCEM Part A
- MRCS Part B OSCE
- DOHNS: Intensive Revision & OSCE
- Intercollegiate Basic Surgical Skills (RCSEd delivered)
- MRCP PACES Part 2
- FRCS (General Surgery) Exit Exam
- Cadaveric Ultrasound-Guided Musculoskeletal Intervention Course
- Ultrasound-Assisted Botulinum Toxin Injection for Neuromuscular Disorders
- Live Advanced Laparoscopic Colorectal Course



Forthcoming key events:

- International Medical Summer School
- International Academic and Research Conference
- World University Anatomy Challenge

Publications



publications.doctorsacademy.org

World Journal of Medical Education & Research

Peer-reviewed academic journal with ISSN.

No fee to view, read and download articles No subscription charges No submission fees No manuscript processing fee No publishing fee No cost to read, write or publish!

wjmer.co.uk

Online Revision Resources

DoctorExams consists of 1000s of questions with detailed explanations in MCQ, EMQ, SBA and SAQ formats. Questions are written by the Doctors Academy group of experienced clinicians and clinical academics, with mock exams and feedback on performance included to aid a candidate's focused revision of topics. Based on past exams, these questions are carefully crafted to suit the requirements of undergraduate students & postgraduate trainees undertaking relevant speciality exams.

Resources for:

- Medical Students

- General Surgery Exams

- Dental Students

- Plastic Surgery Exams

- International Entrance Exams

- DOHNS Exams

- MRCS Exams

www.doctorexams.co.uk

www.doctorsacademy.org