

# Training The Clinical Anatomy Trainer - Level 1

Feedback - October 2017

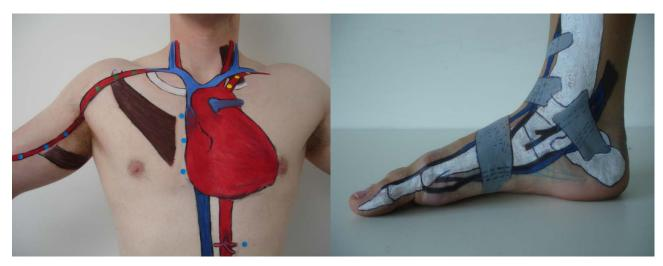
# Training The Clinical Anatomy Trainer - Level 1

The aim of this 'Training the Clinical Anatomy Trainer - Level 1' course, which was taught by surgeons, was to provide delegates with a sound understanding of applied clinical anatomy pertinent to senior medical students and foundation doctors. The course was predominantly delivered through surface anatomy demonstration as applied to trauma, assessment of nerve injuries, surgical incisions, and the anatomy encountered during common operative procedures.

The course used imaginative artwork to identify important surface anatomy landmarks pertinent to surgical procedures and trauma. This was complemented by traditional teaching and interactive focus-group workshops which covered the fundamental principles of local and regional anaesthetics, essential concepts in wound healing, and an overview of sutures and suture materials. In order to successfully complete the course, delegates were required to obtain a mark of 70% in the above areas after being formally assessed in the form of spotters and viva-voce. It is hoped that, on completion of this course, delegates gained sufficient knowledge and understanding to teach their juniors in a formal manner. Furthermore, successful candidates were provided with a teaching certificate to validate this.

Со	urse Information
Course date:	29 <sup>th</sup> October 2017
Venue:	Doctors Academy Internation Institute for Medical Educatio Cardiff
Attendance:	11 Delegates
Aimed at:	Medical Students FY1 FY2
Course fee:	£40 Student £60 Doctor

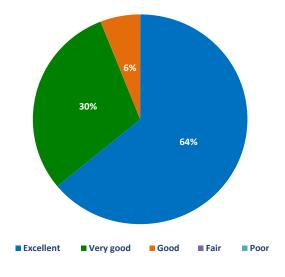


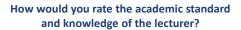


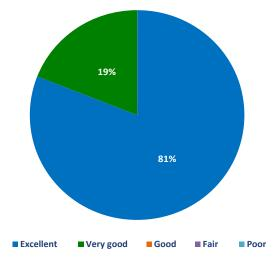
# Course Programme

0845 - 0900	Registration
0900 - 0910	Introduction to the course and format
0910 - 0930	Pre-course assessment (Formative)
0930 - 1030	Upper limb [Brachial plexus, arm, shoulder, scapula, rotator cuff cubital fossa, forearm]
1030 - 1120	Scalp, head, face and neck
1120 - 1140	Break for refreshments
1140 - 1150	Lumbar and lumbosacral plexus
1150 - 1240	Lower limb (Femoral triangle, thigh, popliteal fossa; Lower leg, ankle and foot)
1240 - 1330	Anterior abdominal wall, inguinal region; Large bowel, pelvis and perineum
1330 - 1415	Lunch
1415 - 1500	Oesophagus, Stomach, GB, Pancreas, Small Intestine
1500 - 1545	Diaphragm; Transpyloric plane; Thoracic wall, mediastinum, heart and lungs
1545 - 1630	Review of all systems and Consolidation
1630 - 1645	Break for refreshments
1645 - 1815	Written Assessment and Viva
1815 - 1830	Summary, Feedback and End of Course

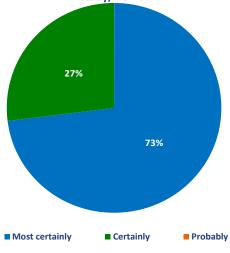
#### How was the overall content of the course?

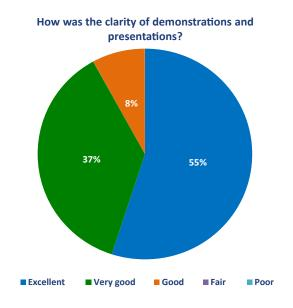




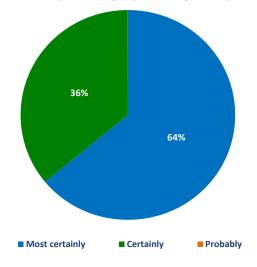




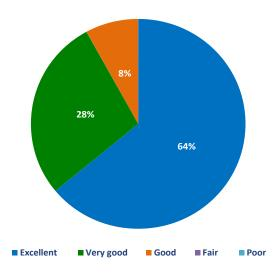


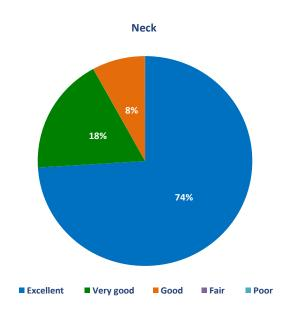


Do you feel that you enhanced your anatomy knowledge by attending the day?

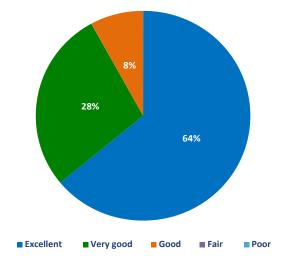


**Head and Face** 

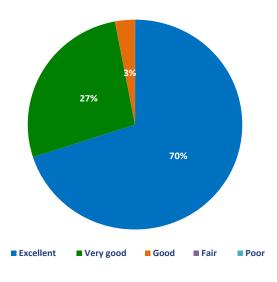




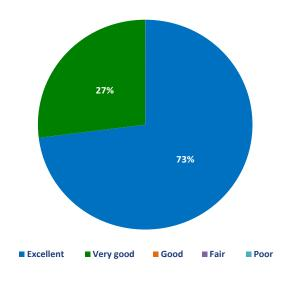




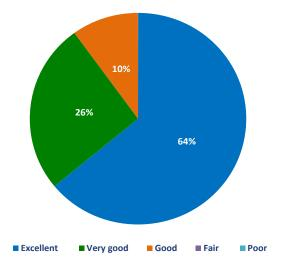




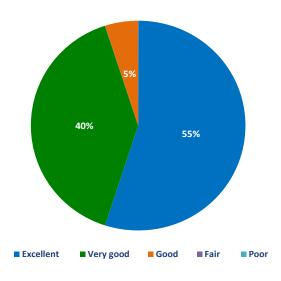
**Brachial Plexus and Shoulder** 



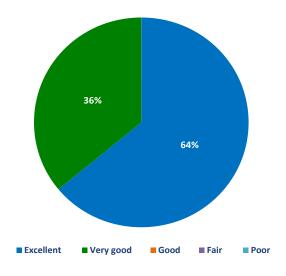
Wrist and Hand



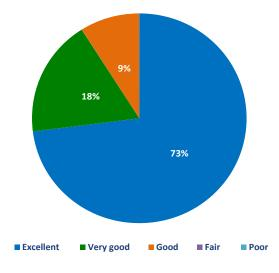
Oesophagus, Liver, GB, Upper GI tract



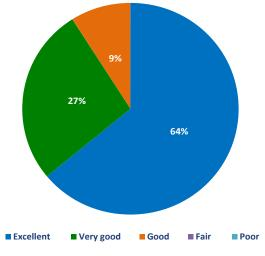
#### Lower GI tract, Pelvis and Perineum

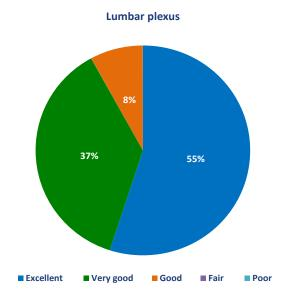


Femoral region and thigh

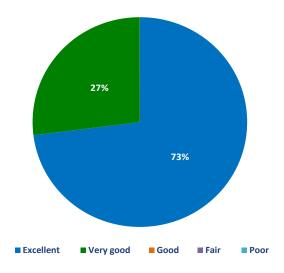




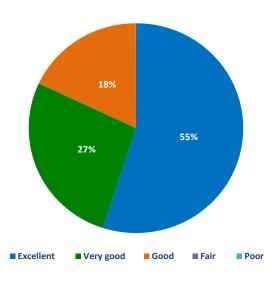




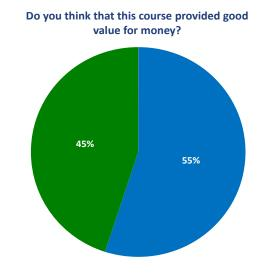
Lower leg and foot



How were the refreshments and lunch?







■ Most certainly ■ Certainly ■ Probably ■ May be ■ No way

## **Individual Comments**

Excellent teaching.

## NN Trinity College Dublin

Overall the day was extremely worthwhile and I would like to attend such a course again to continue improving my knowledge. It was very academically challenging but as future doctors we need to constantly question whether we have sufficient knowledge to help patients.

AD Cardiff University

I thoroughly enjoyed the course, it was really good.

## MZ Royal Gwent Hospital, Newport

It's a very well organized course. I didn't expect myself to gain so much at the end of the day albeit the intense delivery of information and short time frame. Presentation was excellent and the course definitely boosted my anatomy knowledge. I would love to attend this course again in near future and I would highly recommend my colleagues for this course.

CL Trinity College Dublin, University Of Dublin

I liked all aspects of the course.

RH Royal College of Surgeons in Ireland

Great course. Very compact.

KS Derriford Hospital, Plymouth

Very useful teaching - well organised.

JA Birmingham Heartlands Hospital

The course was excellent value for money and was a great way to get started for revision for MRCS part A. Tutors were extremely knowledgeable and approachable.

RM

Princess Alexandra Hospital, Harlow



Doctors Academy is a UK-based International Non-Profit Organisation comprising of doctors, dentists and scientists that undertakes a diverse range of educational activities globally. The aim of the Academy is to disseminate information and exchange medical knowledge between professionals from diverse backgrounds working in a variety of healthcare settings. This is achieved by the provision of a number of attendance courses, publishing house, online resources and international events/ competitions.

## **Courses (a selection):**

#### **Undergraduate:**

- Final Year Medicine and Surgical Revision Courses
- Training the Clinical Anatomy Trainer
- Clinical Anatomy as Applied to Trauma and Emergency Medicine
- Surgical Anatomy of Important Operative Procedures
- Future Surgeons: Key Skills (RCSEd delivered)
- Structured Introduction to Surgical Skills

#### **Postgraduate:**

- MRCS Part A
- MRCEM Part A
- MRCS Part B OSCE
- DOHNS: Intensive Revision & OSCE
- Intercollegiate Basic Surgical Skills (RCSEd delivered)
- MRCP PACES Part 2
- FRCS (General Surgery) Exit Exam
- Cadaveric Ultrasound-Guided Musculoskeletal Intervention Course
- Ultrasound-Assisted Botulinum Toxin Injection for Neuromuscular Disorders
- Live Advanced Laparoscopic Colorectal Course



#### Forthcoming key events:

- International Medical Summer School Manchester, 6<sup>th</sup> to 10<sup>th</sup> August 2018
- International Academic and Research Conference Manchester, 11<sup>th</sup> August 2018
- World University Anatomy Challenge Manchester, 9<sup>th</sup> and 10<sup>th</sup> August 2018

#### **Publications**





## publications.doctorsacademy.org

## World Journal of Medical Education & Research



Peer-reviewed academic journal with ISSN.

No fee to view, read and download articles No subscription charges No submission fees No manuscript processing fee No publishing fee No cost to read, write or publish!

wjmer.co.uk

## **Online Revision Resources**

DoctorExams consists of 1000s of questions with detailed explanations in MCQ, EMQ, SBA and SAQ formats. Questions are written by the Doctors Academy group of experienced clinicians and clinical academics, with mock exams and feedback on performance included to aid a candidate's focused revision of topics. Based on past exams, these questions are carefully crafted to suit the requirements of undergraduate students & postgraduate trainees undertaking relevant speciality exams.

#### **Resources for:**

- General Surgery Exams
- Dental Students

- Medical Students

- Plastic Surgery Exams
  DOHNS Exams
- International Entrance Exams
- MRCS Exams

#### www.doctorexams.co.uk